

APPROVED ANNUAL BUDGET

FISCAL YEAR 2023

Jul 1, 2022 to June 30, 2023









ALBUQUERQUE PUBLIC SCHOOLS ANNUAL BUDGET

Fiscal Year: July 1, 2022 – June 30, 2023

Prepared by: Albuquerque Public Schools
Finance Department,
Office of Budget and Strategic Planning

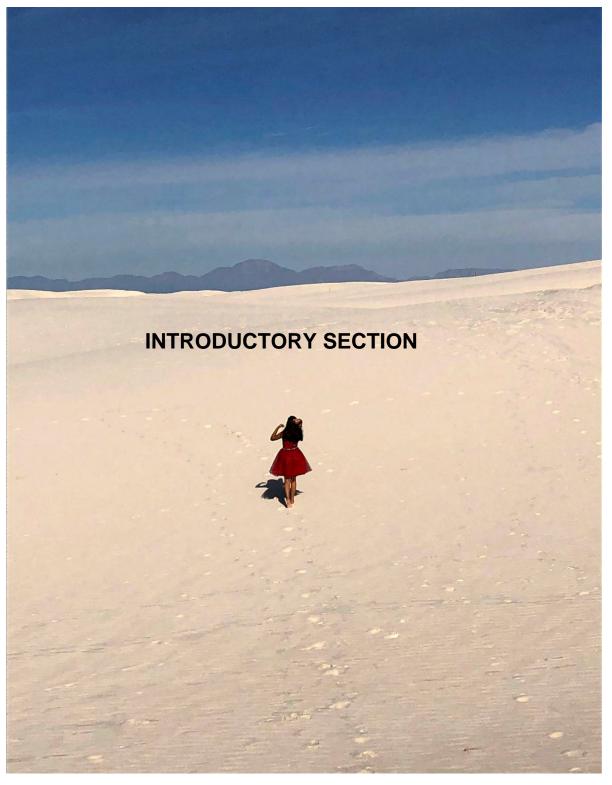
Chief Financial Officer:

Rennette Apodaca

Executive Director of Budget and Strategic Planning:

Rosalinda Montoya

6400 Uptown Boulevard, NE, Bernalillo County, Albuquerque, New Mexico, USA
P.O. Box 25704, Albuquerque New Mexico, 87125-0704



Alicia Duran, Junior, Albuquerque High School

Table of Contents

| INTRODUCTORY SECTION | 1 |
|---|---|
| Table of Contents | 2 |
| ALBUQUERQUE PUBLIC SCHOOLS DISTRICT 12 BOARD OF EDUCATION | |
| SUPERNTENDENT'S CABINET | |
| STRATEGIC FRAMEWORK | 7 |
| ORGANIZATIONAL CHART | |

Artwork included:

Alicia Duran, Junior, Albuquerque High School Glenn Mackenzie, Junior, Atrisco Heritage Academy

Albuquerque Public Schools District 12 Board of Education



Yolanda Montoya-Cordova District 1, President



Peggy Muller-Aragón District 2, Vice President Audit Committee Chair



Danielle Gonzales District 3



Barbara Peterson District 4



Crystal Tapia-Romero District 5, Finance Committee Chair



Josefina E. Domínguez District 6



Courtney I. Jackson District 7, Secretary

SUPERNTENDENT'S CABINET



Scott Elder Superintendent **Superintendent's Office**



Dr. Channell Segura Chief of Schools Instructional Support



Dr. Gabriella Blakey **Chief Operations** Officer **Operational Support**



Dr. Richard Bowman Chief Information and Strategy Officer **Technology Support**

Superintendent's Cabinet (cont.)



Rennette Apodaca Chief Financial Officer **Finance**



Todd Torgerson Chief of Human Resources & **Legal Services Human Resources**



Verenice Gutierrez Assoc. Superintendent **Equity** and Support



Annittra Atler Assoc. Superintendent **Special Education**



Johanna King **Executive Director Board of Education Services Office**



Monica Armenta Executive Director Communications Office

Superintendent's Cabinet (cont.)



Gene Saavedra Assoc. Superintendent Zone 1 Schools: Albuquerque, Highland, and Manzano high schools and their feeder schools



Dr. Antonio Gonzales Assoc. Superintendent Zone 2 Schools: Atrisco Heritage, Rio Grande, and West Mesa high schools and their feeder schools



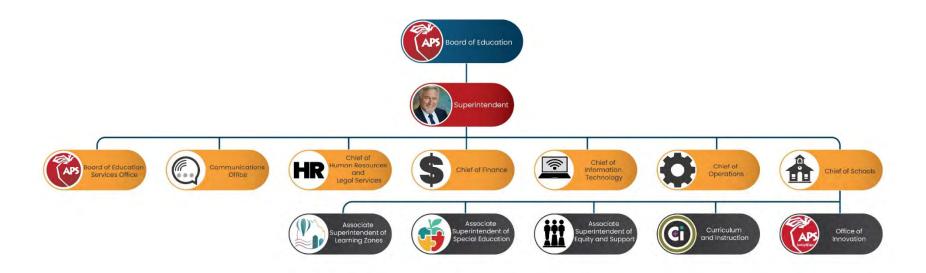
Amanda DeBell Assoc. Superintendent Zone 3 Schools: Cibola, Valley, and Volcano Vista high schools and their feeder schools




Troy Hughes Assoc. Superintendent Zone 4 Schools: Eldorado, Del Norte, La Cueva, and Sandia high schools and their feeder schools









Glenn Mackenzie, Junior, Atrisco Heritage Academy

EXECUTIVE SUMMARY




Table of Contents

| EXECUTIVE SUMMARY | 1 |
|---|----|
| Table of Contents | 2 |
| OUR PURPOSE | 3 |
| BUDGET FACTS | 4 |
| Budget for Albuquerque Public Schools | |
| Albuquerque Public Schools Workforce | |
| Understanding School Finance in New Mexico | 5 |
| SUMMARY OF DISTRICT FUNDS | |
| General Operating Funds | |
| Special Revenue Funds | |
| Debt Service Funds | |
| Capital Funds | |
| Enterprise Funds | 8 |
| Student Activity Fund | 8 |
| SUMMARY OF DISTRICT FUNDS FISCAL YEAR 2022-2023 | 9 |
| PRINCIPAL ISSUES FACING THE DISTRICT | 12 |
| 1) Enrollment | 13 |
| 2) Funding | 20 |
| 3) Legislative Update 2022 | 22 |
| FY2023 BUDGET PROCESS OVERVIEW | 25 |
| Operational Budget Process Summary | |
| OPERATIONAL FUND FUNCTIONAL EXPENDITURES (02.2) | |
| Summary of District Funds | |
| Operational Fund Budget | |
| Special Revenue Funds | |
| Capital Funds | 35 |
| Historical Tax Rates Capital and Debt Service Funds | |
| DEBT SERVICE FUNDS. | |
| Current Debt Capacity | |
| ENTERPRISE FUNDS | |
| Enterprise Fund Summary | 41 |
| SCHOOL OPERATIONAL BUDGETS BY BOARD MEMBER DISTRICT | |
| District 1 | |
| District 2 | |
| District 4 | |
| District 5 | |
| District 6 | |
| District 7 | |
| OPERATIONAL BUDGETS BY DEPARTMENT | |
| OPEKATIONAL DUDGEIS BY DEPAKTMENT (CONTD) | |

Our Purpose

The Albuquerque Public School District (APS) bases decisions on Five Guiding Pillars:

- 1. Equity and Access for All Students and Staff
- 2. High Quality Equity Driven Instruction for Every Student
- 3. Social and Emotional Learning
- 4. Effective and Efficient Operations
- 5. Staff and Community Engagement

Albuquerque Public Schools is in the process of developing a Strategic Plan. The overarching district goals are as follows:

- Albuquerque Public Schools will provide equitable access and opportunity in a safe and supportive environment that addresses the individual needs of students.
- Albuquerque Public Schools will align the work of schools and departments and create a system of high-quality accountability for instruction, social, emotional, and physical health and safety.
- Albuquerque Public Schools will create a clear direction for efficient and effective operations to better serve students and improve staff morale.
- Albuquerque Public Schools will improve all modes of communications to better inform and engage the Albuquerque community invested in public education.

Throughout the 2021-2022 school year, Albuquerque Public Schools followed our reentry plan. We maintained remote learning except in special small group situations until late spring. At that time, we reopened schools in hybrid and finished the school year following COVID safe practices and developing relationships with students.

As we move through the 2022-2023 school year, we will develop the strategies to address each of the goals. However, as we are developing this plan with our Board of Education, we have given immediate consideration and direction to the necessary needs for the current school year.

Budget Facts

The Albuquerque Public School District is a local government entity operating under the authority of the State of New Mexico. As such, its financial affairs are regulated by the laws of the State and adhere to accounting principles issued by the Government Accounting Standards Board (GASB) and generally accepted accounting principles (GAAP).

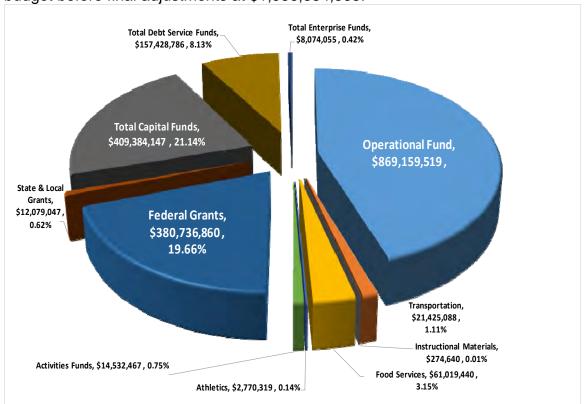
The District is required by NMSA 1978, § 22-8-6 to submit an annual balanced budget for review and approval by the Public Education Department (PED) of the State prior to the inception of each fiscal year (July 1st through June 30th).

Budget for Albuquerque Public Schools

\$1,936,884,368

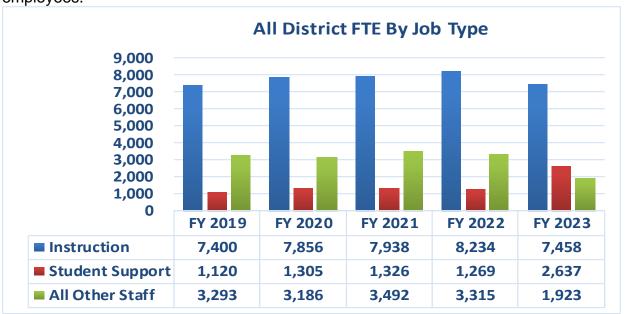
[One billion, nine hundred thirty-six million, eight hundred eighty four thousand, three hundred sixty eight dollars]

Note: The Board of Education approves a budget that is subject to any technical adjustments by APS and the New Mexico Public Education Department (PED), and other PED approved-adjustments. Official Board of Education documentation reflected the budget before final adjustments at \$1,936,884,368.



Albuquerque Public Schools Workforce

As one of the largest employers in the State of New Mexico, For Fiscal Year 2023 Albuquerque Public School District has budgeted for 12,018 Full-time Equivalent (FTE) employees.



Instruction includes teachers, instructional assistants and athletic/activity personnel.

Student Support includes principals, coordinators/subject matter specialists, librarians, assistants, counselors, nurses, health assistants, secretaries, diagnosticians, speech, occupational and physical therapists, audiologists, interpreters and data processors.

All Other Staff includes the Board of Education office support personnel, the superintendent, and administrative associates and assistants, business office support personnel, secretaries, duty personnel, maintenance workers, custodians and warehouse/delivery personnel.

Understanding School Finance in New Mexico

Who Determines How Much Funding Each School District Receives?

Most states distribute public school funding to local education agencies through a funding formula. While formulas differ based on the needs and preferences of the states, the most common form of distribution is a foundation or base formula model, which is used by New Mexico. The foundation or base model provides base funding for all students and includes

additional cost differentials based on additional educational needs of students and specific school district structures, such as size.

In New Mexico, this funding process is known as the "State Equalization Guarantee". The State Equalization Guarantee accounts for over 90% of APS' operational funding in any given year.

What is the basis for this funding formula?

The New Mexico public school funding formula is based on a model developed by the National Education Finance Project (NEFP) in the late 1960s and early 1970s. One of the projects of the NEFP was to develop a computer model to simulate the fiscal consequences of alternative decisions in regard to the financing of public elementary and secondary education. As a tool for better decision making, the model had great potential because of the variety of data that could be accommodated and the ease with which new data could be added and new decision options made available. And after adapting the NEFP model to construct a computer model matching conditions in New Mexico, the "tools" were available to begin a detailed study of public schools in New Mexico and, subsequently, to develop a proposal for a new school finance plan.

Appointed by the Governor in the summer of 1973, the Advisory Committee on School Finance was composed of a broad cross section of educational interests, including parents, teachers, administrators, and legislators. The committee established the basic philosophy and direction of the project and met monthly to review progress and to give direction for future work.

The committee's initial task was to define educational need. Committee members discussed many elements, including some already included in statute, such as the additional costs associated with secondary schools, which had been recognized in public school funding in New Mexico since the 1930s; the differential weighting of students by grade level and size of school, which had been recognized since the 1960s; and the necessity of supporting adequate staffing patterns.

The committee's second task was to devise a school finance formula based upon a comprehensive definition of educational need that would equitably fund this need throughout the state. The committee's guiding philosophy was the equalization of educational opportunity for all children in New Mexico.

Understanding School Finance in New Mexico (cont.)

Past school funding methods, however, had created a high degree of disparity among districts because of differences in local wealth. The gap between rich and poor districts was enormous, and the revenue that would be required to reach full equalization with the richest districts was staggering. Thus, while it was unreasonable and impracticable to equalize at the highest level, any lower level would result in certain districts' losing revenue. The goal of the new formula, therefore, was clear: to equalize educational opportunity at the highest possible revenue level while minimizing the financial loss to the richest districts.

As the result of the committee's work, the 1974 New Mexico Legislature enacted the Public School Finance Act, which has been widely acclaimed as one of the most innovative of the school finance plans currently being used across the country.

The formula is designed to distribute operational funds to school districts objectively and in a non-categorical manner while providing for local school district autonomy. Formula dollars received by local districts are not earmarked for specific programs. Within statutory and regulatory guidelines, school districts have the latitude to spend their dollars according to local priorities.

Summary of District Funds

The financial affairs of the district are recorded in various funds with each fund having a designated purpose. Each of the various funds are designed to capture and report specific sources (revenue) and uses (expenditures) and demonstrate the district's compliance with any restrictions upon the use of the revenue source.

General Operating Funds

There are Four (4) General Operating Funds utilized by the district: the Operational Fund, Pupil Transportation Fund, Instructional Materials Fund and Other Revenue. These funds support the daily operations of the district and include those expenditures that provide direct instruction in the classroom, direct support to students and the instructional process, school administration, general administration, central services, maintenance and operations, student transportation and other support services.

The most significant source of revenue in the general operating funds is the State Equalization Guarantee (SEG). Other sources that come directly from the state include the distribution for student transportation services and instructional materials. The district also receives revenue from local sources such as property taxes, and various federal sources. These sources pay for salaries and benefits, professional and purchased services, supplies and equipment for schools and departments.

Special Revenue Funds

The district has four special revenue categories; the Federal Grants Funds, State and Local Grants Funds, Athletics Fund and Food Services Fund. The Federal, State and Local Grants Funds are restricted to the specific purpose outlined in the grant. The Athletics Fund supports the district's athletic programs. The Food Services Fund is restricted to providing meals served to students in school cafeterias and food service operations.

Debt Service Funds

The district maintains one Debt Service Fund. Resources for the Debt Service Funds are generated through local property taxes restricted for the repayment of principal and interest on the district's outstanding debt.

The New Mexico Constitution limits the powers of a school district to incur general obligation debt beyond a school year. The approval of the debt is subject to a vote of the local electors and may not exceed 6% of the assessed valuation of the taxable property within the district.

Capital Funds

The Capital Funds are utilized by the district to carry out the Capital Master Plan which guides the long-term planning of the district's capital resources. Projects that are identified through the Capital Master Plan process are prioritized and matched to each of the anticipated capital funding sources and streams. The major expenditures include property services such as construction services, facility maintenance and equipment.

Enterprise Funds

The district maintains six (6) Enterprise Funds: KANW Radio Enterprise, Graphics Enterprise, Charter Business Services, Transportation Enterprise, Facilities Enterprise and Educational Technology. The District's objective is to highlight the activities related to the Enterprise Funds to substantiate their respective financial self-sufficiency.

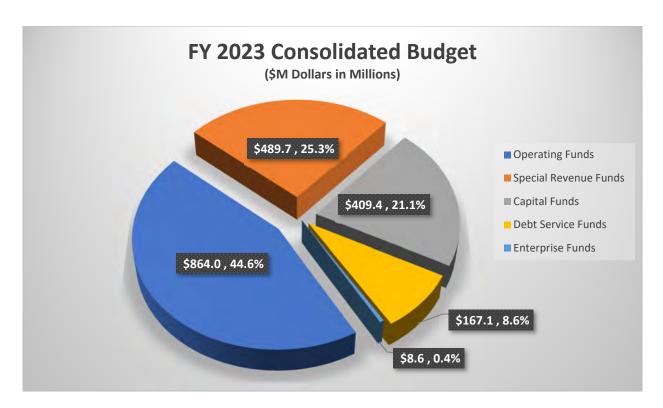
Student Activity Fund

The district uses the Student Activity Fund to record receipts and disbursements that finance site-specific extra-curricular programs such as student clubs, student organizations, student publications and sale of merchandise through a classroom or school store. These funds augment instructional programs and contribute to the overall educational experience of students.

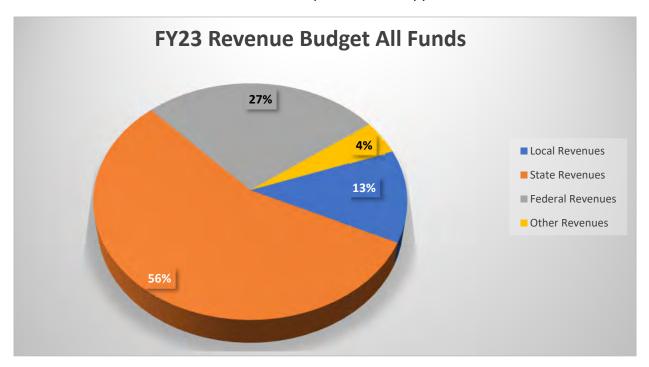
Summary of District Funds Fiscal Year 2022-2023

| | | | pecial | | | | Debt | | | |
|-------------------------------------|-----------|-------|-------------|----|-------|---------|-------|------------|------|---------------|
| _ ,, ,, ,, ,, ,, | Operating | | | - | | Service | | Enterprise | | _ |
| Description (in Millions) | _ | unds | unds | | unds | _ | unds | | unds | Funds |
| PROJECTED BEGINNING CASH | \$ | 53.0 | \$ 44.7 | \$ | 246.6 | \$ | 85.6 | \$ | 6.2 | \$ 436.1 |
| Revenues: | | | | | | | | | | |
| Local Revenues | \$ | 6.8 | \$ 22.3 | \$ | 86.1 | \$ | 71.9 | \$ | 2.4 | \$ 189.4 |
| State Revenues | \$ | 825.0 | \$ 10.5 | \$ | 10.6 | \$ | - | \$ | - | \$ 846.2 |
| Federal Revenues | \$ | 5.5 | \$ 390.9 | \$ | - | \$ | - | \$ | - | \$ 396.3 |
| Other Revenues | \$ | 0.5 | \$ 2.6 | \$ | - | \$ | - | \$ | - | \$ 3.0 |
| Other Items | | | | \$ | 66.0 | \$ | - | \$ | - | \$ 66.0 |
| TOTAL REVENUES | \$ | 837.8 | \$ 426.3 | \$ | 162.7 | \$ | 71.9 | \$ | 2.4 | \$ 1,500.9 |
| | | | | | | | | | | |
| TOTAL BUDGETED RESOURCES | \$ | 890.8 | \$ 471.0 | \$ | 409.3 | \$ | 157.4 | \$ | 8.6 | \$ 1,937.0 |
| Expenditures: | | | | | | | | | | |
| Salaries | \$ | 534.3 | \$ 124.9 | \$ | - | \$ | - | \$ | 2.0 | \$ 661.1 |
| Benefits | \$ | 204.4 | \$ 48.9 | \$ | - | \$ | - | \$ | 0.9 | \$ 254.1 |
| Professional and Technical Services | \$ | 4.8 | \$ 39.1 | \$ | 4.6 | \$ | 1.8 | \$ | 0.2 | \$ 50.5 |
| Property Services | \$ | 27.1 | \$ 25.8 | \$ | 341.0 | \$ | - | \$ | 0.1 | \$ 393.9 |
| Other Purchased Services | \$ | 25.1 | \$ 82.6 | \$ | - | \$ | - | \$ | 3.1 | \$ 110.7 |
| Supplies | \$ | 94.1 | \$ 133.2 | \$ | 39.2 | \$ | - | \$ | 2.1 | \$ 268.5 |
| Property | \$ | 0.9 | \$ 16.5 | \$ | 24.5 | \$ | - | \$ | 0.4 | \$ 42.2 |
| Debt and Miscellaneous Expenses | \$ | 0.1 | \$ - | \$ | - | \$ | 155.7 | \$ | - | \$ 155.8 |
| TOTAL BUDGETED EXPENDITURES | \$ | 890.8 | \$ 471.0 | \$ | 409.3 | \$ | 157.4 | \$ | 8.6 | \$ 1,937.0 |

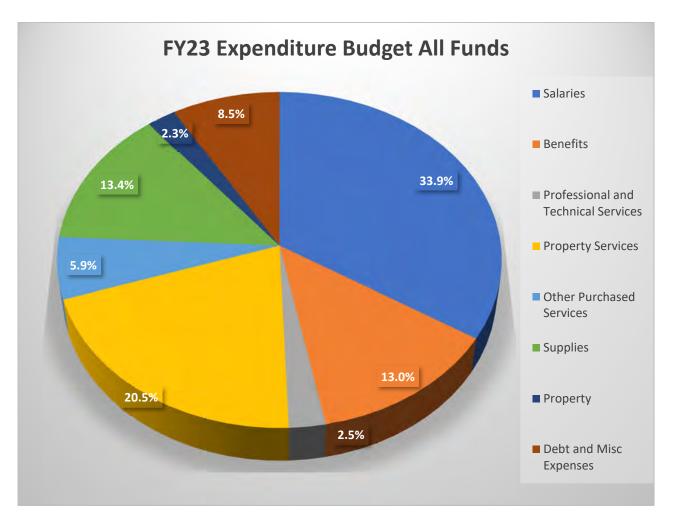
The approved budget for fiscal year 2022-2023 is \$1,936,884,368 and consists of Operating Funds, Special Revenue Funds, Capital Funds, Debt Service Funds and Enterprise Funds.



All of the funds above, with the exception of the Enterprise Funds, are submitted to the State of New Mexico, Public Education Department for approval.



The district budgets estimated cash reserves each year as required by the State of New Mexico.



Salaries, benefits and property services, which include electricity, natural gas and other utilities, are the major expenditure categories for the district.

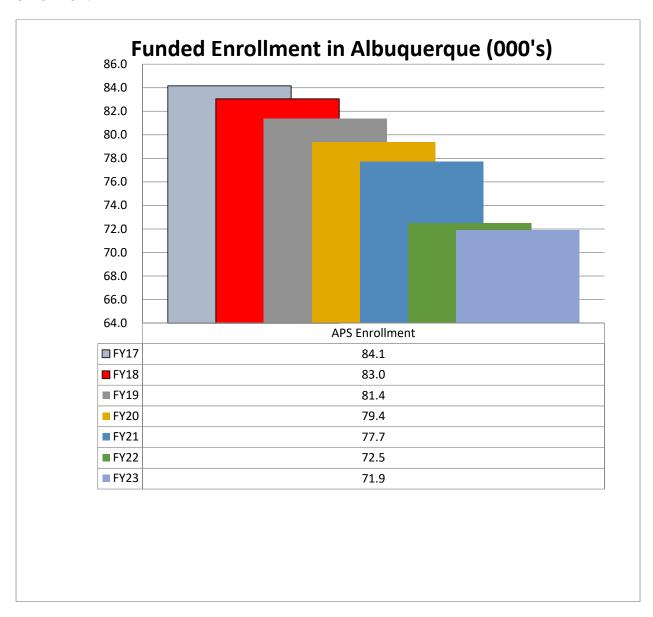
Principal Issues Facing the District

The two major challenges that the district faced in developing the operational budget for FY23 were declining enrollment and uncertainty of funding.

- 1) Enrollment
- 2) Funding
- 3) Legislative Changes

1) Enrollment

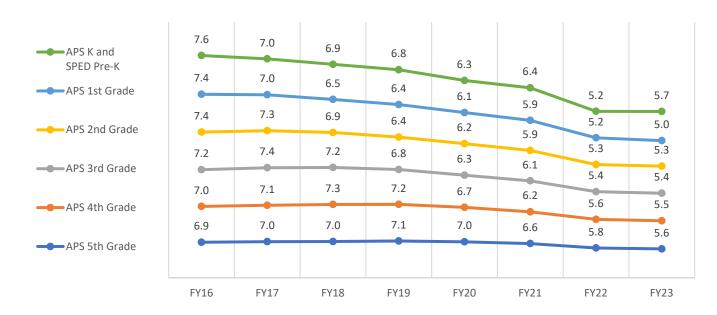
Over the past 7 years the district's enrollment has dropped on average 1,000 to 2,000 students per year. With the additional challenges due to COVID our enrollment decreased by an unprecedented 5,200 students. The district continues its efforts to implement an effective model for delivering education. The chart below visually depicts this decline in enrollment.



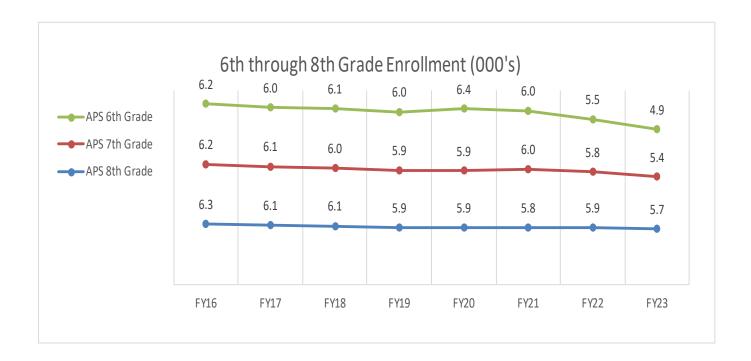
Enrollment (cont.)

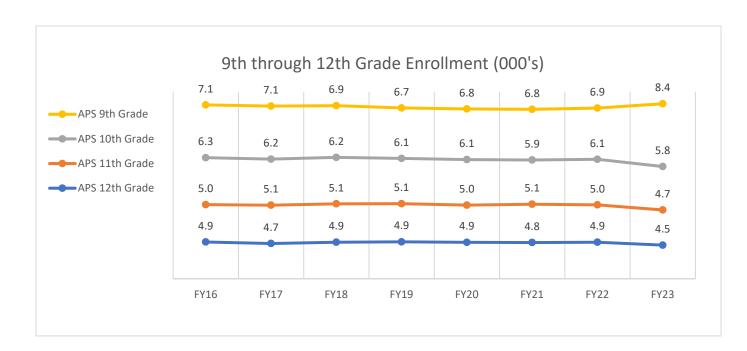
The next three charts demonstrate the change in enrollment over the past several years by grade level. Kindergarten has decreased over the past 7 years, which causes each grade by year moving forward to also decline as students move to the next grade level.

Kindergarten through 5th Grade Enrollment (000's)



Enrollment (cont.)





APS Charter Schools

Enrollment Comparison

| | FY 2021-2022 | FY 2022- | Proposed |
|--------------------------------------|--------------|----------|---------------|
| Charter School Name | Actual 40 | 2023 | Growth (Loss) |
| | Day | Budgeted | in Enrollment |
| ABQ Charter Academy | 318.0 | 350.0 | 32.00 |
| ACE Leadership High School | 186.0 | 210.0 | 24.00 |
| Albuquerque Talent Development | 109.0 | 109.0 | 0.00 |
| Alice King Community School | 428.0 | 450.0 | 22.00 |
| Christine Duncan's Heritage Academy | 369.0 | 367.5 | (1.50) |
| Cien Aguas International School | 414.0 | 420.0 | 6.00 |
| Coral Community Charter School | 196.0 | 201.0 | 5.00 |
| Corrales International School | 233.0 | 233.0 | 0.00 |
| Cottonwood Classical Prep. School | 781.0 | 781.0 | 0.00 |
| Digital Arts & Technology Academy | 321.0 | 346.0 | 25.00 |
| East Mountain High School | 363.0 | 370.0 | 7.00 |
| El Camino Real Academy | 297.0 | 367.0 | 70.00 |
| Gilbert L. Sena Charter High School | 108.0 | 155.0 | 47.00 |
| Gordon Bernell Charter School | 164.0 | 170.0 | 6.00 |
| Health Leadership High School | 232.0 | 270.0 | 38.00 |
| International School at Mesa Del Sol | 303.0 | 325.0 | 22.00 |
| La Academia de Esperanza | 230.0 | 209.0 | (21.00) |
| Los Puentes Charter School | 114.0 | 133.0 | 19.00 |
| Mark Armijo Academy | 199.0 | 200.0 | 1.00 |
| Montessori of the Rio Grande | 216.0 | 216.0 | 0.00 |
| Mountain Mahogany Community School | 201.0 | 205.0 | 4.00 |
| Native American Community Academy | 479.0 | 482.0 | 3.00 |
| New America School | 210.0 | 210.0 | 0.00 |
| New Mexico International School | 402.0 | 412.0 | 10.00 |
| Public Academy for Performing Arts | 434.0 | 435.0 | 1.00 |
| Robert F Kennedy High School | 355.0 | 375.0 | 20.00 |
| Siembra Leadership High School | 236.0 | 260.0 | 24.00 |
| South Valley Academy | 612.0 | 623.0 | 11.00 |
| Technology Leadership High School | 302.0 | 308.0 | 6.00 |
| VOZ Collegiate | 40.0 | 100.0 | 60.00 |
| William W. and Josephine Dorn | 61.0 | 61.0 | 0.00 |
| United Community Academy | 0.0 | 60.0 | 60.00 |
| Totals | 8,913.00 | 9,413.50 | 500.50 |
| | | | |

Budget Document Checklist FY 2022-2023

| CHARTER SCHOOL NAME | Y 2022-2023 erational SEG Revenue | FY 2 | 2022-2023 2% of SEG | FY 2022-2023 SEG Fund 11000 PED 910B5 | FY 2022-2023 GC Approval PED 910BCS- 10 | FY 2022-2023 Checklist of Budget Documents | Status of Budget Documents |
|---|---|------|------------------------|---|--|---|-------------------------------|
| ABQ Charter Academy | \$ 3,998,889 | \$ | 81,610 | х | х | Х | Complete |
| ACE Leadership High School | \$ 2,666,419 | \$ | 54,417 | х | х | Х | Complete |
| Albuquerque Talent Development | \$ 1,170,647 | \$ | 23,891 | Х | X | Х | Complete |
| Alice King Community School | \$ 4,939,861 | \$ | 100,813 | х | Х | Х | Complete |
| Christine Duncan's Heritage Academy | \$ 4,588,032 | \$ | 93,633 | х | х | Х | Complete |
| Cien Aguas International School | \$ 4,421,626 | \$ | 90,237 | х | Х | Х | Complete |
| Coral Community Charter School | \$ 2,193,629 | \$ | 44,768 | х | х | Х | Complete |
| Corrales International School | \$ 2,697,445 | \$ | 55,050 | Х | Х | Х | Complete |
| Cottonwood Classical Preparatory School | \$ 7,276,642 | \$ | 148,503 | х | х | Х | Complete |
| Digital Arts & Technology Academy | \$ 3,368,432 | \$ | 68,744 | х | х | Х | Complete |
| East Mountain High School | \$ 3,948,271 | \$ | 80,577 | х | X | X | Complete |
| El Camino Real Academy | \$ 3,771,629 | \$ | 76,972 | х | х | Х | Complete |
| Gilbert L. Sena Charter High School | \$ 2,062,460 | \$ | 42,091 | х | х | Х | Complete |
| Gordon Bernell Charter School | \$ 2,331,795 | \$ | 47,588 | х | х | Х | Complete |
| Health Leadership High School | \$ 2,993,050 | \$ | 61,083 | Х | Х | Х | Complete |
| International School at Mesa Del Sol | \$ 3,353,916 | \$ | 68,447 | х | х | Х | Complete |
| La Academia de Esperanza | \$ 2,503,359 | \$ | 51,089 | х | х | Х | Complete |
| Los Puentes Charter School | \$ 1,919,286 | \$ | 39,169 | Х | X | Х | Complete |
| Mark Armijo Academy | \$ 2,452,622 | \$ | 50,054 | х | х | Х | Complete |
| Montessori of the Rio Grande | \$ 2,459,457 | \$ | 50,193 | Х | X | Х | Complete |
| Mountain Mahogany Community School | \$ 2,388,357 | \$ | 48,742 | х | х | X | Complete |
| Native American Community Academy | \$ 5,310,709 | \$ | 108,382 | х | х | Х | Complete |
| New America School | \$ 2,309,051 | \$ | 47,123 | Х | Х | Х | Complete |
| New Mexico International School | \$ 3,892,499 | \$ | 79,439 | х | х | Х | Complete |
| Public Academy for Performing Arts | \$ 3,813,375 | \$ | 77,824 | х | х | Х | Complete |
| Robert F Kennedy High School | \$ 4,426,162 | \$ | 90,330 | х | х | Х | Complete |
| Siembra Leadership High School | \$ 3,005,704 | \$ | 61,341 | × | х | X | Complete |
| South Valley Academy | \$ 6,226,269 | \$ | 127,067 | х | x | X | Complete |
| Technology Leadership High School | \$ 3,326,976 | \$ | 67,897 | × | × | x | Complete |
| VOZ Collegiate | \$ 1,232,595 | \$ | 25,155 | х | х | х | Complete |
| William W. and Josephine Dorn Comm. | \$ 656,311 | \$ | 13,394 | х | х | Х | Complete |
| United Community Academy | \$ 596,170 | \$ | 12,167 | × | × | X | Complete |
| Totals | \$ 102,301,646 | \$ | 2,087,789 | | | | |

Operational SEG Comparison

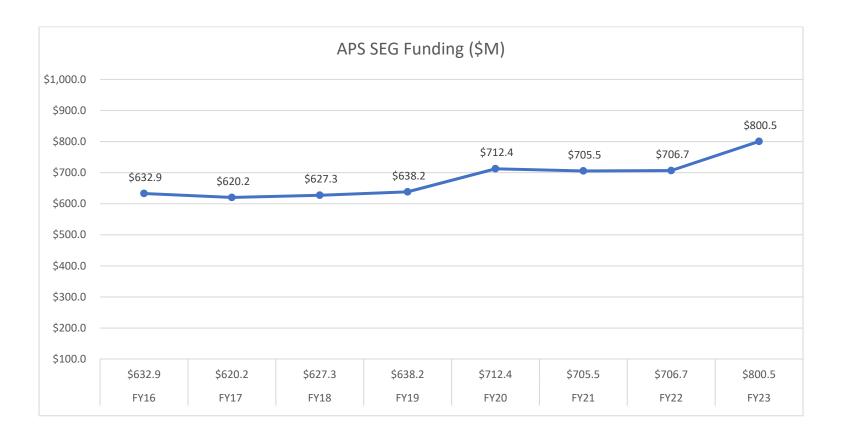
| Charter School Name | FY 2021-2022 Operational SEG Revenue | FY 2022-2023 Operational SEG Revenue | Increase / Decrease | Increase / Decrease % | Explanation for Fluctuation Greater than 10% |
|--|---|--|------------------------|-----------------------------|--|
| ABQ Charter Academy | 3,652,918 | 3,998,889 | 345,971 | 9.47% | |
| ACE Leadership High School | 2,355,928 | 2,666,419 | 310,491 | 13.18% | Increase in student enrollment |
| Albuquerque Talent Development Alice King Community School | 1,651,261 4,411,749 | 1,170,647 4,939,861 | (480,614) 528,111 | -29.11% 11.97% | Small school size adjustment phased out and SPED enrollment is down Increase in student enrollment |
| Christine Duncan's Heritage Academy | | 4,588,032 | 1,105,907 | 31.76% | Participating in K5 plus and ELTP in 2022-23 |
| Cien Aguas International School | 4,067,396 | 4,421,626 | 354,230 | 8.71% | Lancaca to at tall at land |
| Coral Community Charter School | 1,976,669 | 2,193,629 | 216,960 | 10.98% | Increase in at risk students |
| Corrales International School | 2,686,851 | 2,697,445 | 10,594 | 0.39% | |
| Cottonwood Classical Prep. School | 6,465,518 | 7,276,642 | 811,123 | 12.55% | Increase in SpEd units |
| Digital Arts & Technology Academy | 3,462,521 | 3,368,432 | (94,089) | -2.72% | |
| East Mountain High School | 3,630,879 | 3,948,271 | 317,392 | 8.74% | F " |
| El Camino Real Academy | 3,044,275 | 3,771,629 | 727,354 | 23.89% | Enrollment as of April is at 321. 50 new student applications for SY22-23 |
| Gilbert L. Sena Charter High School | 1,936,904 | 2,062,460 | 125,557 | 6.48% | |
| Gordon Bernell Charter School | 2,178,440 | 2,331,795 | 153,355 | 7.04% | |
| Health Leadership High School | 2,238,974 | 2,993,050 | 754,076 | 33.68% | Budgeting for growth. 80th day student count was 240. Recruitment plan to increase enrollment by 38 students |
| International School at Mesa Del Sol | 4,004,981 | 3,353,916 | (651,065) | | Adj for ELTP & K5 plus for current year. Moving to new facility. |
| La Academia de Esperanza | 3,128,426 | 2,503,359 | (625,066) | -19.98% | Loss of Bernalillo Adademy RTC students from previous year enrollment |

Operational SEG Comparison (cont)

| Charter School Name | FY 2021-2022 Operational SEG Revenue | FY 2022-2023 Operational SEG Revenue | Increase / Decrease | Increase / Decrease | Explanation for Fluctuation Greater than 10% |
|------------------------------------|---|--|------------------------|---------------------|--|
| Los Puentes Charter School | 1,841,904 | 1,919,286 | 77,383 | 4.20% | |
| Mark Armijo Academy | 2,230,850 | 2,452,622 | 221,772 | 9.94% | |
| Montessori of the Rio Grande | 2,061,754 | 2,459,457 | 397,703 | 19.29% | Increase in SpEd units |
| School | 2,123,702 | 2,388,357 | 264,655 | 12.46% | Increase in at risk students |
| Native American Community | | | | | |
| Academy | 4,817,859 | 5,310,709 | 492,850 | 10.23% | Increase in SpEd units |
| New America School | 2,289,234 | 2,309,051 | 19,817 | 0.87% | |
| New Mexico International School | 3,614,595 | 3,892,499 | 277,905 | 7.69% | |
| Public Academy for Performing Arts | 3,565,696 | 3,813,375 | 247,680 | 6.95% | |
| Robert F Kennedy High School | 4,110,469 | 4,426,162 | 315,692 | 7.68% | |
| Siembra Leadership High School | 2,204,266 | 3,005,704 | 801,437 | 36.36% | Increase in student enrollment, SpEd, and At Risk students |
| South Valley Academy | 5,476,632 | 6,226,269 | 749,637 | 13.69% | Increase in student enrollment |
| Technology Leadership High School | 3,162,560 | 3,326,976 | 164,417 | 5.20% | |
| VOZ Collegiate | 843,997 | 1,232,595 | 388,599 | 46.04% | 75. |
| William W. and Josephine Dorn | | | | | |
| Community | 618,363 | 656,311 | 37,949 | 6.14% | |
| United Community Academy | - | 596,170 | 596,170 | | |
| Totals | \$ 93,337,696 | \$ 102,301,646 | \$8,963,950 | | |

2) Funding

State Equalization Guarantee funding accounts for over 98% of the district's operational resources. In FY23, the district initially received \$800.6 million in SEG funding. Of that \$18.4 million was funding for Extended Learning Time Program (ELTP).



Other Revenues

| <u>FY23</u> |
|--------------------|
| \$800.58 |
| \$0.45 \$175.80 |
| \$2.08 |
| \$19.75 |
| \$430.28 |
| \$1.13 |
| \$364.06 |
| \$1,936.88 |
| |

3) Legislative Update 2022

2022 Legislative Update

The Education budget represents about \$3.8 billion dollars of the statewide \$8.4 billion budget. The state budget continues to invest money into Extended learning time programs (\$95 million statewide) and K5 plus (\$119 million) as the strongest response for both Yazzie/Martinez and "unfinished learning." There is also about \$42 million statewide for districts wanting to implement extended learning programs not currently defined in law through what is referred to in the budget as "K12 plus." The education budget also increased the annual contribution to instructional materials by \$8 million, which means there is \$43 million statewide to districts for instructional materials. This year, however, that source of funding also references "educational technology" and "dual credit instructional materials," to be included in that portion of funding to the School Equalization Guarantee (SEG). The state also is providing \$40 million statewide to cover ERB employer contribution increases and \$18 million for insurance and benefits; this \$18 million falls a little short from the statewide requests to cover the rising cost of employee health insurance. There is also \$10 million statewide, to be available, likely by application for CTE programming and resources.

The session also provided direction and funding for salaries for education employees in several categories:

- 1. There is \$176 million in the statewide budget for compensation increases for all educational employees funded for an average of 7% salary increases by the 2022-2023 school year. In this final quarter of the current school year, districts may also provide a retention stipend to employees. The retention stipend is a 3% salary increase applied to this final quarter of the school year, which means districts may pay a one-time stipend. Employees can calculate 3% of their salary and then expect a quarter of that amount. That 3% salary, however, will be the new base salary to start next year, when another 4% average salary increase will be applied.
- Minimum wage for all public school personnel now \$15/hour. There is \$10 million in the statewide budget for school districts to meet this minimum wage requirement.
- 3. The three-tier teacher salary minimums were changed in statute (SB 1), to move all Level 1 teachers from \$40,000 to \$50,000; Level 2 teachers from \$50,000 to \$60,000 and Level 3 teachers from \$60,000 to \$70,000. There is an additional \$76 million appropriation to the SEG to raise these teacher minimums.

- 4. School Principals, like all employees, can expect salary increases based on the 7% average but are also defined in law to receive proportional increases to the teacher minimums. School principals receive salary increases relative to the "responsibility factor" of their job, relative to a Level 3 teacher. Raising the minimum Level 3A teacher salary to \$70,000 means these new, principal minimums: \$84,000 (1.20) for elementary principal, \$\$98,000 (1.40) for middle school and \$112,000 (1.60) for high school. For assistant principals, the new minimums are: \$77,000 (1.10) for elementary assistants, \$80,500 (1.15) for middle school assistants and \$87,500 (1.25) for high school assistants.
- 5. There is also targeted funding for K-5 plus and ELT schools, including higher, required minimum 3-tier salaries for teachers and an extra 3% for all employees at a school with K-5 plus and ELT.
- 6. The State is also providing about \$10 million statewide to school districts to support <u>flexible payroll increases</u>. This is money school districts requested to address some of the hard-to-staff positions in schools, for targeted pay increases, and for unexpected outcomes of enacting big increases to minimum salaries.

Higher Education benefitted much from the \$3.8 billion in the state budget that is identified as K12 funding, presumably to help build the future workforce for K12 schools. Colleges of education in the state should expect \$50 million from the Public Education Reform fund for endowed faculty positions and \$4 million to support dual credit offerings to K12 students. New Mexico Highlands, Western New Mexico University, Eastern New Mexico University, and San Juan Community College were selected to each receive \$1 million from the Public Education Reform fund to provide training and professional development to current teachers and comprehensive financial aid, including stipends, to students in teacher preparation programs. The K12 Public Education Reform fund also will flow \$20 million to Higher education to fund the teacher preparation affordability scholarship and \$5 million to PED for the teacher loan repayment fund. The Teacher Residency bill (HB 13) that passed will make it possible for students in their final year, as they student teach.

Capital outlay

SB 212 is the publication of projects funded (by agency) with capital outlay. In_APS we follow a year-long process to allow for every school to receive funding for one project. This year many principals selected education technology: classroom presentation boards. The Governor can line-item veto this legislation up until March 9, 2022. Direct legislative appropriations are coordinated in APS across several departments. Government affairs, finance, IT, Library services, F, D, & C, and M & O will be watching these funds and the implementation. If funded through tax severance bonds, we have to await the sale of the bonds by the state, if funded through general revenue, the process is a little faster, though most look like tax severance bonds this year. Once the state gets the funds available,

APS can start sending updated quotes to request the funding through PED, starting July 1, 2022. This is a part of our annual budget approval process with the Board of Education to accept these funds. Once the funds are approved, finance will work with the departments to begin work, which usually means late fall. By then, we will be going to principals for their selections for the 2023 session. Keeping all these steps in minds, here is a spreadsheet finance and I created to monitor the capital outlay (direct legislative appropriation funding) coming to APS schools from the 2022 session.

Implications from session

The_biggest headlines for education out of the session included the salary raises for all employees, with special carve outs in legislation such as SB 1 for teachers. The 2022 session was a 30-day budget session, so we expect policy to be back in the focus for the 2023 60-day session. There was continued commitment to Yazzie/Martinez through K5 plus and extended learning time programs. Though the language was removed, early versions of HB 2 included language to indicate that the intent of these programs is to move the districts to calendar reform with more days for student instruction, a requirement by 2025. When the mandatory language that started the session was removed, this intent language was also removed and incentivized pay around these existing programs took their place. It will be interesting to see what districts and charters do with calendars this year. With "unfinished learning" and Yazzie/Martinez in the background, adding extra days at least aligns with the state funded partial solution.

Since ELTP and K5 plus moved into the SEG formula in 2019, only districts that take advantage of these programs see significant increases to the SEG, and now a precedent is set to offer pay raises to educators only in these programs. In Judge Singleton's 2018 decision, she defined at-risk students as English language learners, high poverty learners, bilingual learners, and students in special education as most at-risk from suffering from an insufficiently funded education. She ordered the legislature to immediately sufficiently fund education through evidence-based programs like K3 plus and Prek. In the finding of facts, the court also suggested funding things identified in the depositions such as college and career readiness, instructional materials, and transportation.

This was all pre-pandemic. In the language of the federal America Rescue Plan Act, school districts and charters must set aside 20% of their federal funding for evidence-based programs that address unfinished learning. The_remaining funding has broad parameters, balancing some allowable language for one-time costs and unforeseeable expenses, as well as enough funding to "build back better." The named students in APRA align with the at-risk students in our New Mexico Yazzie/Martinez order. The suggested funding paths and responses, like evidence-based programs, extended learning time, education technology, and college and career readiness, echo from New Mexico to DC.

FY2023 Budget Process Overview

Operational Budget Process Summary

The Budget Steering Committee (BSC) reviews current budgets both at the school and department levels. They strategically plan for changes, new programs and other student needs. This is an ongoing process throughout the year that results in recommendations to the Board of Education for any changes for the ensuing year. Each year, the district requests and receives stakeholder input from parents, staff, students and community members at large. The stakeholder input for the FY23 budget was gathered through various forms including:

- Regular Board of Education meetings
- Employee and Community newsletters
- Website postings
- Public meetings

The legislative session which began in January, was a 60-day session. During the FY21 60 day Legislative Session, the APS Budget Steering committee began meeting prior to the session and continued on a frequent basis throughout the year to discuss the changes and impact as news became available.

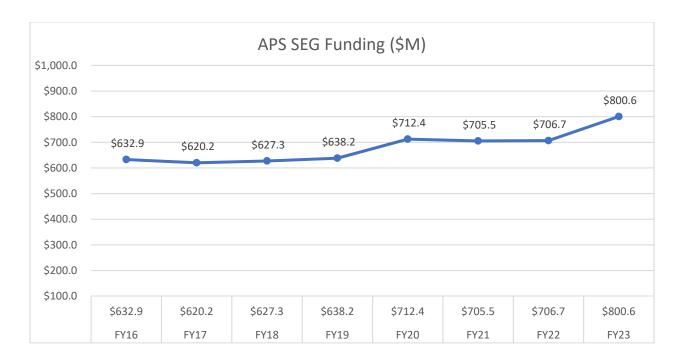
The session is also provided direction and funding for salaries for education employees in several categories (stated in full in 3) Legislative Update 2022).

- 1. \$176 million in the statewide budget for compensation increases for all educational employees funded for an average of 7% salary increases by the FY23 school year. In this final quarter of the current school year, districts may also provide a retention stipend to employees.
- Minimum wage for all public school personnel now \$15/hour. There is \$10 million in the statewide budget for school districts to meet this minimum wage requirement.
- 3. The three-tier teacher salary minimums were changed in statute (SB 1), to move all Level 1 teachers from \$40,000 to \$50,000; Level 2 teachers from \$50,000 to \$60,000 and Level 3 teachers from \$60,000 to \$70,000. There is an additional \$76 million appropriation to the SEG to raise these teacher minimums.

- 4. School Principals, like all employees, can expect salary increases based on the 7% average but are also defined in law to receive proportional increases to the teacher minimums. School principals receive salary increases relative to the "responsibility factor" of their job, relative to a Level 3 teacher. Raising the minimum Level 3A teacher salary to \$70,000 means these new, principal minimums: \$84,000 (1.20) for elementary principal, \$\$98,000 (1.40) for middle school and \$112,000 (1.60) for high school. For assistant principals, the new minimums are: \$77,000 (1.10) for elementary assistants, \$80,500 (1.15) for middle school assistants and \$87,500 (1.25) for high school assistants.
- 5. There is also targeted funding for K-5 plus and ELT schools, including higher, required minimum 3-tier salaries for teachers and an extra 3% for all employees at a school with K-5 plus and ELT.
- 6. The State is also providing about \$10 million statewide to school districts to support flexible payroll increases. This is money school districts requested to address some of the hard-to-staff positions in schools, for targeted pay increases, and for unexpected outcomes of enacting big increases to minimum salaries.

The administration updated the Board of Education with the actual SEG total which was based on the new unit value of \$5,450.92. The SEG revenue amount for APS totals \$800.6M.

The vote on the overall budget pending technical changes after PED final review was held and approved during the June 1st Special Board of Education Meeting.



Miscellaneous Revenue

APS receives approximately 2% of its operational funding from miscellaneous sources. The largest source of these is the half mill levy generated from local property taxes. APS is able to allocate 100% of locally generated property taxes. In FY23, APS budgeted \$1.46M for this funding source.

Other local, state, and federal sources combined account for another \$9.3M. In total, the district budgeted \$10.75M in miscellaneous revenue for FY23.

Enrollment Trends

Funded enrollment in the State of New Mexico is based upon the average number of kindergarten thru 12 students enrolled at the second and third reporting period of the prior year. Pre-K students are counted as 0.5 FTE (full time equivalents) as they only attend half day sessions.

Funded enrollment at APS dropped for an 8th consecutive year. The drop in enrollment is due to several factors; a noticeable decline in kindergarten students due to birth rates, students attending charter schools and a decrease in the overall population in New Mexico due to economic conditions. COVID also contributed to the decline of 5,200 students but we were hopeful that the students would return this year. Sadly we did not achieve the result we projected.

Expenditure Outlook

In the coming years, we estimate that salaries will continue to increase as the cost of the 3 tiered licensure system impacts our average salaries. By law, teachers receive higher levels of pay as they move to higher licensure levels. Other than these tier migration salary increases, we've assumed that all other salaries will increase only slightly over the next 3 years. There are various other cost increases projected for FY23. Most of these are driven by increased electricity and health/medical benefit costs.

Operational Fund Functional Expenditures (02.2)

District resources allocated to expenditures associated with direct classroom instruction as a percentage of all District spending increased in FY20, FY21 and FY22. For FY22 the budgeted percentage is 65.5%. Below are the trends in dollars and percentage.

| Expenditures by Function Trend (\$Millions) | | | | | | | | | | |
|---|----------|----------|----------|----------|----------|----------|--|--|--|--|
| | w/o Cash | | | | |
| | Fiscal | Fiscal | Fiscal | Fiscal | Fiscal | Fiscal | | | | |
| | Year | Year | Year | Year | Year | Year | | | | |
| | 2017 | 2018 | 2019 | 2020 | 2021 | 2022 | | | | |
| | Actuals | Actuals | Actuals | Budget | Budget | Budget | | | | |
| 1000-Direct Instruction | \$414.8 | \$410.3 | \$422.2 | \$485.0 | \$517.4 | \$509.8 | | | | |
| 2100-Instructional Support | 60.5 | 59.7 | 66.0 | 71.6 | 82.9 | 76.1 | | | | |
| 2200-Student Support | 19.9 | 18.5 | 20.2 | 23.7 | 27.2 | 22.3 | | | | |
| 2300-Central Administration | 5.7 | 5.1 | 6.4 | 7.7 | 4.6 | 4.3 | | | | |
| 2400-School Administration | 35.6 | 36.0 | 37.7 | 41.0 | 45.2 | 44.3 | | | | |
| 2500-Central Services | 18.2 | 18.8 | 19.9 | 24.7 | 22.4 | 21.9 | | | | |
| 2600-Maintneance and Operations | 76.4 | 83.9 | 82.9 | 85.5 | 76.9 | 79.0 | | | | |
| 2700-Student Transportation | 1.7 | 2.8 | 1.4 | 2.1 | 0.3 | 18.8 | | | | |
| 2900-Other Support Services | 0.8 | 0.1 | 0.1 | 0.2 | 1.3 | 1.2 | | | | |
| 3100-Food Services | 0.0 | 0.0 | 0.0 | 0.0 | 0.0 | 0.1 | | | | |
| 3300-Community Services | 0.0 | 0.0 | 0.0 | 0.0 | 0.0 | 0.0 | | | | |
| 4000-Capital Outlay | 0.1 | 0.2 | 0.1 | 0.2 | 0.2 | 0.2 | | | | |
| GRAND TOTAL | \$633.7 | \$635.4 | \$656.9 | \$741.7 | \$778.4 | \$778.0 | | | | |

| Expenditures by Function | Expenditures by Function Trend (%Percentage) | | | | | | | | | | |
|---------------------------------|--|----------|----------|----------|----------|----------|----------|--|--|--|--|
| | w/o Cash | w/o Cash | w/o Cash | w/o Cash | w/o Cash | w/o Cash | w/o Cash | | | | |
| | Fiscal | Fiscal | Fiscal | Fiscal | Fiscal | Fiscal | Fiscal | | | | |
| | Year | Year | Year | Year | Year | Year | Year | | | | |
| | 2016 | 2017 | 2018 | 2019 | 2020 | 2021 | 2022 | | | | |
| | Actuals | Actuals | Actuals | Actuals | Budget | Budget | Budget | | | | |
| 1000-Direct Instruction | 64.7% | 65.5% | 64.6% | 64.3% | 65.4% | 66.5% | 65.5% | | | | |
| 2100-Instructional Support | 10.4% | 9.5% | 9.4% | 10.0% | 9.7% | 10.7% | 9.8% | | | | |
| 2200-Student Support | 3.3% | 3.1% | 2.9% | 3.1% | 3.2% | 3.5% | 2.9% | | | | |
| 2300-Central Administration | 0.7% | 0.9% | 0.8% | 1.0% | 1.0% | 0.6% | 0.6% | | | | |
| 2400-School Administration | 5.4% | 5.6% | 5.7% | 5.7% | 5.5% | 5.8% | 5.7% | | | | |
| 2500-Central Services | 2.9% | 2.9% | 3.0% | 3.0% | 3.3% | 2.9% | 2.8% | | | | |
| 2600-Maintneance and Operations | 12.2% | 12.1% | 13.2% | 12.6% | 11.5% | 9.9% | 10.2% | | | | |
| 2700-Student Transportation | 0.1% | 0.3% | 0.4% | 0.2% | 0.3% | 0.0% | 2.4% | | | | |
| 2900-Other Support Services | 0.2% | 0.1% | 0.0% | 0.0% | 0.0% | 0.2% | 0.2% | | | | |
| 3100-Food Services | 0.0% | 0.0% | 0.0% | 0.0% | 0.0% | 0.0% | 0.0% | | | | |
| 3300-Community Services | 0.0% | 0.0% | 0.0% | 0.0% | 0.0% | 0.0% | 0.0% | | | | |
| 4000-Capital Outlay | 0.0% | 0.0% | 0.0% | 0.0% | 0.0% | 0.0% | 0.0% | | | | |
| GRAND TOTAL | 100% | 100% | 100% | 100% | 100% | 100% | 100% | | | | |

Summary of District Funds

Fiscal Year 2023

Fiscal Year 2023

The financial affairs of the district are recorded in various funds with each fund having a designated purpose. Each of the various funds are designed to capture and report specific sources (revenue) and uses (expenditure) and demonstrate the district's compliance with any restrictions upon the use of the revenue source.

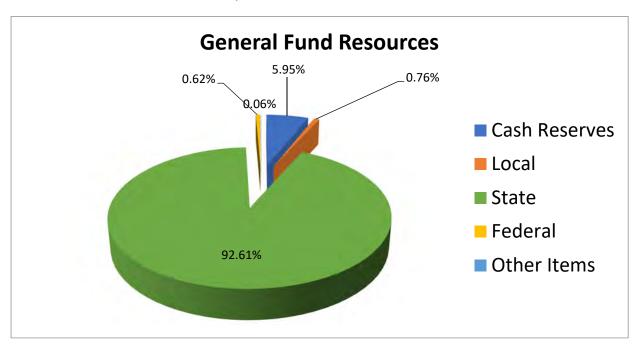
General Operating Funds

There are three operating funds utilized by the district; the Operational Fund, Transportation Fund and Instructional Materials Fund. These funds support the daily operations of the district and include those expenditures that provide direct instruction in the classroom, direct support to students and the instructional process, school administration, general administration, central services, maintenance and operations, student transportation and other support services. Below is a summary of the General Operating Fund budgets for Fiscal Year 2023.

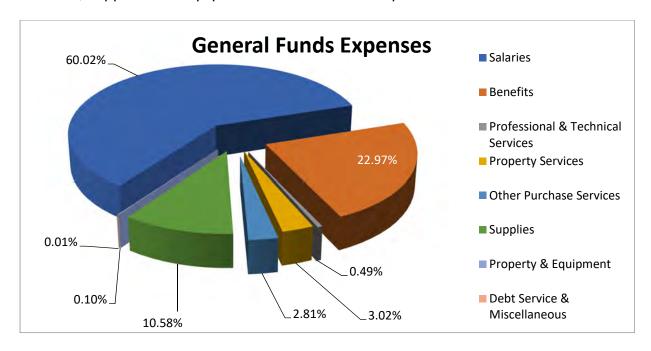
| Operating Funds | Oı | perating | Trar | nsportation | ructional terials * | R | Local evenue erational | Total |
|-----------------------------------|----|----------|------|-------------|------------------------|----|------------------------------|-------------|
| Resources | | | | | | | | |
| Cash Reserves | \$ | 52.7 | \$ | - | \$ 0.3 | \$ | - | \$ 53.0 |
| Local | | 6.8 | | - | - | | - | 6.8 |
| State | | 803.6 | | 21.4 | - | | - | 825.0 |
| Federal | | 5.5 | | - | - | | - | 5.5 |
| Other Items | | 0.5 | | - | - | | - | 0.5 |
| | \$ | 869.1 | \$ | 21.4 | \$ 0.3 | \$ | - | \$ 890.8 |
| <u>Expenditures</u> | | | | | | | | |
| Salaries | \$ | 525.7 | \$ | 8.6 | \$ - | \$ | - | \$ 534.3 |
| Benefits | | 201.1 | | 3.3 | - | | - | 204.4 |
| Professional & Technical Services | | 4.8 | | 0.0 | - | | 0.0 | 4.8 |
| Property Services | | 26.4 | | 0.7 | - | | - | 27.1 |
| Other Purchase Services | | 20.0 | | 5.0 | - | | - | 25.1 |
| Supplies | \$ | 90.6 | \$ | 3.3 | \$ 0.3 | \$ | (0.0) | 94.1 |
| Property & Equipment | | 0.4 | | 0.5 | - | | - | 0.9 |
| Debt Service & Miscellaneous | | 0.1 | | - | - | | - | 0.1 |
| | \$ | 869.1 | \$ | 21.4 | \$ 0.3 | \$ | 0.0 | \$ 890.8 |
| | | | | · | | | | |
| Totals | \$ | - | \$ | - | \$ - | | | |

General Operating Funds (cont.)

The most significant source of revenue in the general operating funds is the State Equalization Guarantee (SEG). Other sources that come directly from the state include the distribution for student transportation services and instructional materials.



The district also receives revenue from local sources such as property taxes, and various federal sources. These sources pay for salaries and benefits, professional and purchased services, supplies and equipment for schools and departments.



Operational Fund Budget

The total Operational Fund budget for FY23 is \$864,064,767; after reserving working cash, the budget for operations is \$811,340,727. More than half of the district's working budget is dedicated to schools and support to schools. When Special Education and Direct School Support Departments are included, the total resources going directly to schools is ______% of the budget.

APS FY23 Operational Estimated Fund Budget Summary

| | <u>Fiscal Year</u> | |
|---|--------------------|---------|
| | <u>2023</u> | |
| | Operational | |
| | Budget | Budget |
| | <u>(\$M)</u> | % |
| Resources: | | |
| FY23 Beginning Working Cash (estimated carryover from FY22) | \$52.7 | |
| State Equalization Guarantee Revenue | \$800.6 | |
| Other Revenue | \$10.7 | |
| Estimated Total Resources Available to Budget | \$864.0 | |
| Expenditures: | | |
| Schools | \$603.2 | 69.81% |
| Special Education Department | \$55.1 | 6.37% |
| Direct School Support Departments | \$62.9 | 8.48% |
| Other District Departments | \$32.2 | 4.34% |
| District Wide Costs (utilities, substitutes, differentials) | \$48.7 | 6.57% |
| | \$802.1 | 100.00% |
| Total Working Cash Budget | \$61.9 | |
| Total Expenditure Budget | \$864.0 | |

Fiscal Year 2023 Operational Fund Budget by Organization

- Schools include Teachers, Educational Assistants, Principals, Librarians, Secretaries, Custodians and all other costs associated with instruction and administration of the school
- Special Education includes Special Education Teachers, Educational Assistants, Social Workers and Therapists working in the schools
- **Direct School Support Departments** include Fine Arts, ROTC And Driver's Education, Teachers, Counselors, Nurses and Health Assistants, School Campus Assistants and Police Officers all working in the schools
- Other District Departments include Administration Human Resources, Finance, Maintenance & Operations, Information Technology, and Risk Management
- District Wide Costs include utilities, substitutes and certain differentials paid to teachers (includes working cash)

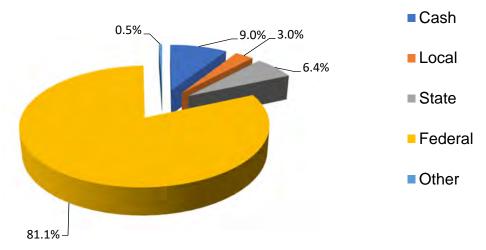
Special Revenue Funds Fiscal Year 2023

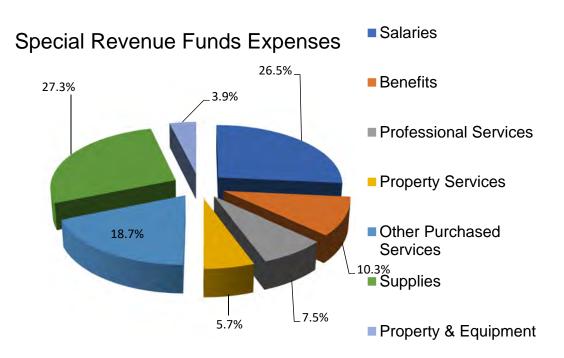
There are multiple special revenue funds; however, for this purpose, all federal grants are grouped together and referred to as the Federal Grants Fund. Likewise, all state and local grants are grouped together and referred to as the State and Local Grants Fund. The district has four special revenue funds; the Food Services Fund, Athletics Fund, Federal Grants Fund and State and Local Grants Fund.

| Special Revenue Funds | Fo | od | | | | | Fee | deral | | ate & .ocal | | |
|--------------------------|----|------|-----------|-----|------------|------|--------|-------|--------|----------------|----|-------|
| opecial Neveride Fullus | | vice | Athletics | | Activities | | Grants | | Grants | | 7 | Total |
| Resources | | | | | | | | | | | | |
| Cash | \$ | 14.5 | \$ | 1.6 | \$ | 4.0 | \$ | 23.7 | \$ | 0.4 | \$ | 44.3 |
| Local | | 5.0 | | 1.2 | | 7.9 | | - | | 0.5 | | 14.5 |
| State | | | | - | | - | | - | | 31.4 | | 31.4 |
| Federal | | 32.9 | | - | | - | | 364.1 | | - | | 397.0 |
| Other | | 2.5 | | - | | - | | - | | - | | 2.5 |
| | \$ | 54.9 | \$ | 2.8 | \$ | 11.9 | \$ | 387.8 | \$ | 32.3 | \$ | 489.7 |
| Expenditures | | | | | | | | | | | | |
| Salaries | \$ | 14.1 | \$ | 0.6 | \$ | - | \$ | 106.4 | \$ | 8.7 | \$ | 129.8 |
| Benefits | | 5.4 | | 0.2 | | - | | 41.5 | | 3.2 | | 50.4 |
| Professional Services | | 3.4 | | - | | 1.3 | | 31.1 | | 1.2 | | 36.9 |
| Property Services | | 1.5 | | - | | - | | 26.6 | | - | | 28.1 |
| Other Purchased Services | | 2.2 | | 1.4 | | 3.4 | | 71.7 | | 13.1 | | 91.8 |
| Supplies | | 25.5 | | 0.6 | | 7.2 | | 97.2 | | 3.3 | | 133.8 |
| Property & Equipment | | 2.7 | | - | | - | | 13.4 | | 2.8 | | 18.9 |
| | \$ | 54.9 | \$ | 2.8 | \$ | 11.9 | \$ | 387.8 | \$ | 32.3 | \$ | 489.7 |
| | | | | | | | | | | | | |
| Totals | \$ | - | \$ | - | \$ | - | \$ | - | \$ | - | \$ | - |

Federal and State and Local Grant funds are restricted to the specific purpose outlined in the grant. The Food Service Fund is restricted in providing for meals served to students in school cafeterias and food service operations. The Athletic Fund supports the district's athletic programs. The column totals should balance to zero dollars.

Special Revenue Funds Resources





Capital Funds Fiscal Year 2023

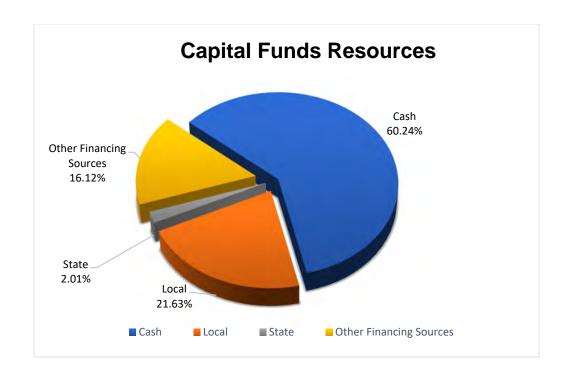
The Capital Funds are utilized by the district to carry out the Capital Master Plan which guides the long-term planning of the district's capital resources. There are six capital funds utilized by the district as shown below. More specific information regarding the sources and uses of these funds are found in the financial section of the book.

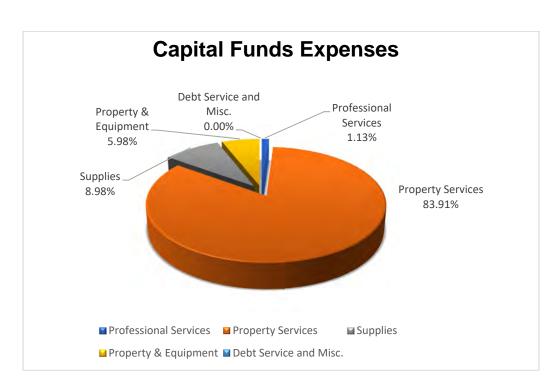
In general, projects that are identified through the Capital Master Plan process are prioritized and matched to each of the anticipated capital funding sources and streams. The major expenditures include property services which includes construction services, facility maintenance, and equipment.

Property tax revenue is the primary source of income within the HB33, SB9 and Debt Service Funds. The Operational Fund receives a small portion of income from local property taxes as well.

Article VIII, Section 2, of the New Mexico Constitution limits the total ad valorem taxes for operational purposes levied by all overlapping governmental units within the District to \$20.00 per \$1,000 of assessed value. This limitation does not apply to levies for public debt and levies for additional taxes if authorized at an election by a majority of the qualified votes of the jurisdiction voting on the question.

| Capital Funds | Bond uilding | apital .ocal | apital state | ŀ | HB33 | 5 | SB9 | Ed | Tech | 7 | Total |
|-------------------------|-----------------|-----------------|-----------------|----|-------|----|------|----|------|----|-------|
| Resources | | | | | | | | | | | |
| Cash | \$ 68.0 | \$ 22.1 | \$ - | \$ | 117.2 | \$ | 36.2 | \$ | 3.1 | \$ | 246.6 |
| Local | 0.0 | 0.2 | - | | 58.3 | | 27.6 | | | | 86.1 |
| State | - | - | 10.6 | | - | | - | | - | | 10.6 |
| Other Financing Sources | 65.0 | - | - | | - | | - | | 1.0 | | 66.0 |
| | \$ 133.0 | \$ 22.2 | \$ 10.6 | \$ | 175.5 | \$ | 63.8 | \$ | 4.1 | \$ | 409.3 |
| Expenditures | | | | | | | | | | | |
| Professional Services | \$ 3.8 | \$ - | \$ - | \$ | 0.5 | \$ | 0.3 | \$ | - | \$ | 4.6 |
| Property Services | 125.9 | 19.6 | 5.3 | | 154.8 | | 33.4 | | 2.0 | | 341.0 |
| Supplies | 1.0 | 0.1 | 2.8 | | 9.4 | | 23.7 | | 2.2 | | 39.2 |
| Property & Equipment | 2.2 | 2.4 | 2.6 | | 10.9 | | 6.4 | | - | | 24.5 |
| Debt Service and Misc. | - | - | - | | - | | - | | - | | - |
| | \$ 133.0 | \$ 22.2 | \$ 10.6 | \$ | 175.5 | \$ | 63.8 | \$ | 4.1 | \$ | 409.3 |
| | | | | | | | | | | | |
| Total | \$ - | \$ - | - | \$ | - | \$ | - | \$ | - | \$ | - |





Capital Funds (cont.)

Property tax revenue is the primary source of income within the HB33, SB9 and Debt Service Funds. The Operational Fund receives a small portion of income from local property taxes as well.

Article VIII, Section 2, of the New Mexico Constitution limits the total ad valorem taxes for operational purposes levied by all overlapping governmental units within the District to \$20.00 per \$1,000 of assessed value. This limitation does not apply to levies for public debt and levies for additional taxes if authorized at an election by a majority of the qualified votes of the jurisdiction voting on the question.

Historical Tax Rates Capital and Debt Service Funds

| <u>Tax Year</u> | SB9 Two-Mill Levy Residential | SB9 Two-Mill Levy Non- Residential | HB33 Levy Residential | HB33 Levy Non- Residential | GO Bond <u>Debt</u> | ETN Debt | TOTAL Residential | TOTAL Non- Residential |
|-----------------|--|--|-----------------------------|-------------------------------------|------------------------|-------------|----------------------|------------------------------|
| 2018 | 1.921 | 2.000 | 3.800 | 4.344 | 4.118 | 0.367 | 10.206 | 10.829 |
| 2017 | 1.914 | 2.000 | 3.787 | 4.344 | 4.089 | 0.384 | 10.174 | 10.817 |
| 2016 | 1.940 | 2.000 | 3.838 | 4.344 | 4.061 | 0.378 | 10.217 | 10.783 |
| 2015 | 1.982 | 2.000 | 3.838 | 4.344 | 4.089 | 0.347 | 10.256 | 10.780 |
| 2014 | 1.983 | 2.000 | 3.841 | 4.344 | 3.787 | 0.644 | 10.255 | 10.775 |
| 2013 | 2.000 | 2.000 | 3.883 | 4.344 | 3.112 | 0.430 | 9.425 | 9.886 |
| 2012 | 2.000 | 2.000 | 3.874 | 4.344 | 3.416 | 0.899 | 10.189 | 10.659 |
| 2011 | 2.000 | 2.000 | 3.874 | 4.344 | 4.020 | 0.294 | 10.188 | 10.658 |
| 2010 | 2.000 | 2.000 | 3.874 | 4.344 | 4.317 | - | 10.191 | 10.661 |

The district collects property tax revenue based upon $33\,1/3\%$ of all taxable property. This is the percentage that is legally subject to ad valorem taxes.

| Tax | Assessed | % | Tax | Assessed | % | Tax | Assessed | % | Tax | Assessed | % |
|------|-------------------|--------|------|-------------------|--------|-------|-------------------|--------|-------|-------------------|--------|
| Year | Value | Change | Year | Value | Change | Year | Value | Change | Year | Value | Change |
| 2010 | \$ 14,669,473,949 | -2.85% | 2014 | \$ 15,095,456,570 | 2.29% | 2018 | \$ 16,388,834,729 | 0.73% | 2022* | \$ 17,323,116,580 | 1.60% |
| 2011 | \$ 14,703,596,631 | 0.23% | 2015 | \$ 15,374,633,946 | 1.85% | 2019* | \$ 16,581,939,226 | 1.18% | 2023* | \$ 17,585,500,333 | 1.51% |
| 2012 | \$ 14,645,970,276 | -0.39% | 2016 | \$ 15,410,437,184 | 0.23% | 2020* | \$ 16,796,920,077 | 1.30% | 2024* | \$ 17,844,499,440 | 1.47% |
| 2013 | \$ 14,757,199,050 | 0.76% | 2017 | \$ 15,983,875,289 | 3.72% | 2021* | \$ 17,050,137,920 | 1.51% | 2025* | \$ 18,134,970,431 | 1.63% |

^{*} Projected

Source: Bernalillo County and Sandoval County Assessor's Office, NM Department of Finance & Administration

http://www.nmdfa.state.nm.us/Certificate_of_Property_Tax.aspx

Debt Service Funds

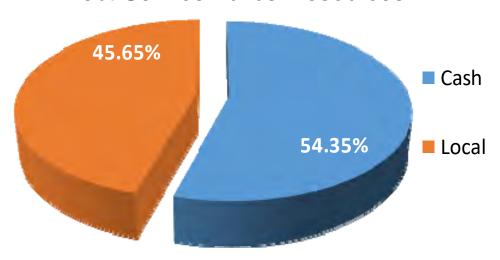
Fiscal Year 2023

The district maintains one Debt Service Fund for General Obligation Bonds Resources for the Debt Service Funds are generated through local property taxes restricted for the repayment of principal and interest on the district's outstanding debt.

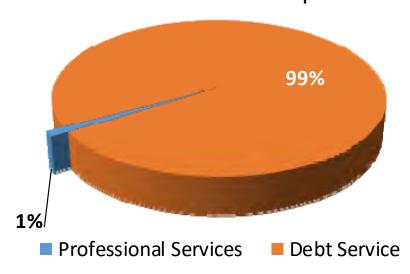
The New Mexico Constitution limits the powers of a school district to incur general obligation debt beyond a school year. The approval of the debt is subject to a vote of the local electors and may not exceed 6% of the assessed valuation of the taxable property with the District.

| Debt Service Funds | Del | GOB ot Service | Total |
|-----------------------|-----|-------------------|-------------|
| Resources | | | |
| Cash | \$ | 85.6 | \$ 85.6 |
| Local | | 71.9 | 71.9 |
| | \$ | 157.4 | \$ 157.4 |
| Expenditures | | | |
| Professional Services | \$ | 1.8 | \$ 1.8 |
| Debt Service | | 155.7 | 155.7 |
| | \$ | 157.4 | \$ 157.4 |
| | | | |
| <u>Total</u> | \$ | | \$ - |

Debt Service Funds Resources



Debt Service Funds Expenses



Current Debt Capacity

| | | | Total Current Debt Capacity | | | | |
|------|----|----------------|-----------------------------|----|-------------|-------------------|---------------|
| | | | | (| Outstanding | Available | % Bonded |
| Year | 4 | Assessed Value | 6% Debt Limit | | Debt | Capacity | to Capacity |
| 2022 | \$ | 18,730,112,731 | \$ 1,123,806,764 | \$ | 548,795,000 | \$ 575,011,764 | <u>48.83%</u> |

Enterprise Funds

Fiscal Year 2023

The district maintains five (5) Enterprise funds; KANW Radio Enterprise Fund, Graphics Enterprise Fund, Charter Business Services, Transportation Enterprise Fund and a newly formed Facilities Enterprise Fund along with Technology Professional Development Fund. The District's objective is to highlight the activities related to the Enterprise Funds to substantiate their respective financial self-sufficiency.

Revenue for the KANW Radio Station comes primarily from fundraising activities and the sale of materials promoting the culture of New Mexico. The KANW Enterprise Fund has been able to produce a small surplus over the past few fiscal years.

The Graphics Enterprise Fund provides printing services for both APS use and public use. The proceeds replenish supplies.

The Charter School Business Enterprise provides an option for APS authorized charter schools to contract for financial services based on the number of days per week needed by the school. The district currently provides services to one charter school, but the structure is in place to expand should other charter schools need services.

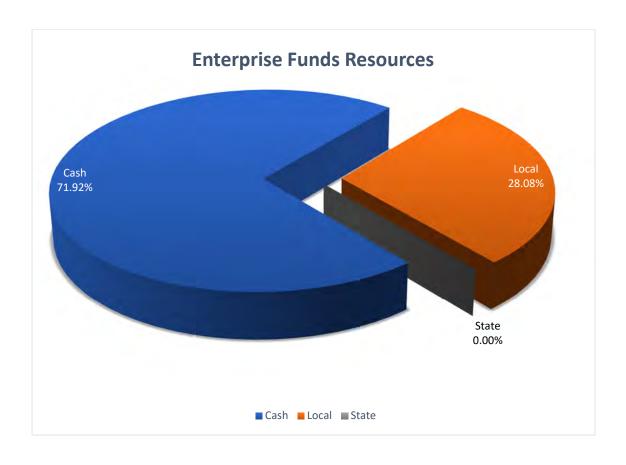
The Transportation Enterprise Fund - In FY15, the district took over the operation of one of its contracted bus providers. This operation grew in FY16 as the district absorbed the operation of other bus providers. As a result, the district will also provide transportation services to charter schools, activity field trips and other transportation within the Albuquerque Metropolitan Area.

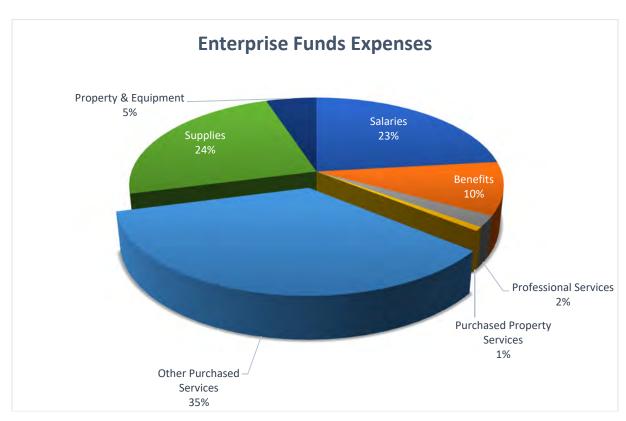
The Facilities Enterprise Fund – In FY17, the district began a Facilities Enterprise fund to provide for revenues and expenditures related to facility rentals of Albuquerque Public School-owned properties by members of the public to which a small fee is assessed for custodial services and other associated costs.

In FY20 the District created the Educational Technology Enterprise Fund. The revenues come primarily from the Digital Learning Conference that the Educational Technology Department hosts annually in March. The proceeds replenish supplies and provide professional development for the department. The Educational Technology Enterprise Fund also procures a volume discount of Adobe licenses. EdTech purchases and offers licenses to schools at the discounted rates to recuperate the funds, saving the schools money with a volume purchase.

Enterprise Fund Summary

| | | | | | | Charter School | Tra | nsport | | | | chnology ofessional | |
|-------------------------------|----|-----|-----|--------|----|-------------------|-----|--------|----|-----------|-----|------------------------|-----------|
| Operating Funds | K/ | ANW | Gra | aphics | В | usiness | | - tion | F | acilities | Dev | /elopment | Total |
| Resources | | | | | | | | | | | | | |
| Cash Reserves | \$ | 1.8 | \$ | 1.3 | \$ | 0.1 | \$ | 1.8 | \$ | 1.1 | \$ | - | \$ 6 |
| Local | \$ | 0.5 | \$ | 0.1 | \$ | - | \$ | 1.5 | \$ | 0.1 | \$ | - | \$ 2 |
| State | \$ | - | \$ | - | \$ | - | \$ | - | \$ | - | \$ | - | \$ - |
| Federal | | - | | - | | - | | - | | - | | - | - |
| Other Items | | - | | - | | - | | - | | - | | - | - |
| | \$ | 2.4 | \$ | 1.4 | \$ | 0.1 | \$ | 3.2 | \$ | 1.2 | \$ | 0.01 | \$ 8.4 |
| <u>Expenditures</u> | | | | | | | | | | | | | |
| Salaries | \$ | 0.3 | \$ | - | \$ | - | \$ | 0.9 | \$ | 8.0 | \$ | - | \$ 2 |
| Benefits | \$ | 0.1 | \$ | - | \$ | - | \$ | 0.5 | \$ | 0.2 | \$ | - | \$ 1 |
| Professional & Technical Serv | \$ | 0.1 | \$ | - | \$ | 0.0 | \$ | 0.0 | \$ | - | \$ | - | \$ 0 |
| Property Services | \$ | 0.0 | \$ | - | \$ | - | \$ | 0.1 | \$ | - | \$ | - | \$ 0 |
| Other Purchase Services | \$ | 1.7 | \$ | 1.1 | \$ | 0.1 | \$ | 0.1 | \$ | 0.1 | \$ | - | \$ 3 |
| Supplies | \$ | 0.1 | \$ | 0.4 | \$ | 0.1 | \$ | 1.2 | \$ | 0.2 | \$ | - | \$ 2 |
| Property & Equipment | \$ | - | \$ | 0.0 | \$ | - | \$ | 0.4 | \$ | - | \$ | - | \$ 0 |
| Debt Service & Miscellaneous | \$ | - | \$ | - | \$ | - | \$ | - | \$ | - | \$ | - | \$ - |
| | \$ | 2.4 | \$ | 1.4 | \$ | 0.1 | \$ | 3.2 | \$ | 1.2 | \$ | 0.01 | \$ 8.4 |
| | | | | | | | | | | | | | |
| Totals | \$ | - | \$ | - | \$ | - | \$ | - | \$ | - | \$ | - | \$ (0) |





School Operational Budgets by Board Member District Fiscal Year 2023

| FY2023 | ENROLLMENT | APPROVED FY23 FTE | APPROVED FY23 BUDGET |
|---------------------|------------|----------------------|-------------------------|
| Total District 1 | 10,966 | 1,527.12 | \$ 110,534,559 |
| Total District 2 | 11,060 | 1,194.28 | 85,755,053 |
| Total District 3 | 9,879 | 1,405.78 | 102,053,416 |
| Total District 4 | 9,771 | 1,356.89 | 96,765,698 |
| Total District 5 | 9,165 | 1,203.20 | 84,942,791 |
| Total District 6 | 11,489 | 1,473.19 | 104,240,861 |
| Total District 7 | 9,263 | 1,006.36 | 74,175,781 |
| Programs/Compliance | 0 | • | 3,000,000 |
| Total All District | 71,593 | 9,166.82 | \$ 661,468,159 |

Comments:

Programs/Compliance includes budget for additional resources required for school compliance.

FY23 Enrollment as presented, is the School Year 2021-2022 80-Day enrollment count.

| LOC# | School Name | Level | Enrollment | Approved Fiscal Year 2023 FTE | Approved Fiscal Year 2023 Budget | Zone |
|------|--|-------|------------|-------------------------------------|-------------------------------------|------|
| 206 | Adobe Acres Elementary School | ES | 302 | 47.10 | \$ 3,301,136 | 2 |
| 210 | Alamosa Elementary School | ES | 373 | 51.41 | 3,744,702 | 2 |
| 215 | Armijo Elementary School | ES | 242 | 45.40 | 3,163,452 | 2 |
| 216 | Atrisco Elementary School | ES | 217 | 61.45 | 3,914,515 | 2 |
| 225 | Barcelona Elementary School | ES | 246 | 35.60 | 2,752,720 | 2 |
| 243 | Coronado Elementary School | ES | 303 | 40.10 | 2,788,216 | 1 |
| 244 | Dolores Gonzales Elementary School | ES | 292 | 48.10 | 3,376,163 | 1 |
| 252 | East San Jose Elementary School | ES | 335 | 48.75 | 3,520,571 | 1 |
| 261 | Eugene Field Elementary School | ES | 134 | 32.10 | 2,199,803 | 1 |
| 231 | Kit Carson Elementary School | ES | 320 | 55.34 | 3,975,918 | 2 |
| 297 | Los Padillas Elementary School | ES | 216 | 40.89 | 3,174,815 | 2 |
| 300 | Lowell Elementary School | ES | 238 | 46.35 | 3,404,146 | 1 |
| 324 | Mountain View Elementary School | ES | 248 | 38.10 | 2,879,140 | 2 |
| 327 | Navajo Elementary School | ES | 358 | 49.60 | 3,724,882 | 2 |
| 333 | Pajarito Elementary School | ES | 300 | 70.88 | 4,542,880 | 2 |
| 370 | Valle Vista Elementary School | ES | 320 | 59.11 | 3,800,477 | 2 |
| 450 | Ernie Pyle Middle School | MS | 489 | 61.05 | 4,512,216 | 2 |
| 496 | George I. Sanchez Collaborative K-8 | MS | 1,141 | 136.19 | 9,175,792 | 2 |
| 415 | Harrison Middle School | MS | 391 | 62.55 | 4,677,443 | 2 |
| 448 | Polk Middle School | MS | 280 | 41.00 | 3,045,525 | 2 |
| 576 | Atrisco Heritage Academy High School | HS | 2,113 | 214.00 | 16,262,154 | 2 |
| 540 | Rio Grande High School | HS | 1,599 | 183.85 | 13,513,243 | 2 |
| 591 | College & Career High (APS @ CNM) | AS | 250 | 23.30 | 2,135,695 | 2 |
| 192 | Transition Services Alternative School | AS | 170 | 19.25 | 1,593,448 | 1 |
| 597 | School on Wheels Alternative School | AS | 89 | 15.65 | 1,355,507 | 2 |

Total District 1 10,966 1,527.12 \$ 110,534,559

Represented by Board Member: Yolanda Montoya-Cordova, President

| LOC# | School Name | Level | el i Enrollment i Elscal Year I | | Approved Fiscal Year 2023 Budget | Zone |
|------|---|-------|---------------------------------|--------|-------------------------------------|------|
| 295 | Chamiza Elementary School | ES | 310 | 48.00 | \$ 3,108,086 | 3 |
| 351 | Corrales Elementary School | ES | 314 | 36.90 | 2,651,990 | 3 |
| 365 | Marie Hughes Elementary School | ES | 392 | 59.11 | 3,800,477 | 3 |
| 317 | Petroglyph Elementary School | ES | 497 | 61.70 | 4,207,045 | 3 |
| 265 | Seven-Bar Elementary School | ES | 486 | 76.35 | 4,765,166 | 3 |
| 356 | Sierra Vista Elementary School | ES | 442 | 60.10 | 4,026,308 | 3 |
| 393 | Sunset View Elementary School | ES | 490 | 45.10 | 3,360,699 | 3 |
| 389 | Tierra Antigua Elementary School | ES | 824 | 80.10 | 5,813,636 | 3 |
| 264 | Ventana Ranch Elementary School | ES | 590 | 64.27 | 4,715,095 | 3 |
| 490 | James Monroe Middle School | MS | 804 | 80.75 | 6,126,832 | 3 |
| 485 | L.B. Johnson Middle School | MS | 623 | 80.00 | 5,529,257 | 3 |
| 492 | Tony Hillerman Middle School | MS | 1,068 | 92.70 | 7,350,792 | 3 |
| 580 | Cibola High School | HS | 1,729 | 172.60 | 12,613,247 | 3 |
| 575 | Volcano Vista High School | HS | 2,241 | 211.70 | 15,655,253 | 3 |
| 952 | Coyote Willow Family Alternative School | AS | 250 | 24.90 | 2,031,170 | 3 |

Total District 2 11,060 1,194.28 \$ 85,755,053

Represented by Board Member: Peggy Muller-Aragón, Vice President, Audit Committee Chair

| LOC# | School Name | Level | Enrollment | Approved Fiscal Year 2023 FTE | Approved Fiscal Year 2023 Budget | Zone |
|------|---|-------|------------|-------------------------------------|-------------------------------------|------|
| 207 | Alameda Elementary School | ES | 184 | 35.10 | \$ 2,351,908 | 3 |
| 213 | Alvarado Elementary School | ES | 262 | 37.06 | 2,710,571 | 3 |
| 228 | Bel-Air Elementary School | ES | 252 | 42.60 | 3,041,004 | 4 |
| 237 | Cochiti Elementary School | ES | 193 | 29.90 | 2,142,961 | 3 |
| 249 | Duranes Elementary School | ES | 103 | 33.60 | 2,249,717 | 3 |
| 219 | Edmund G Ross Elementary School | ES | 390 | 49.60 | 3,507,832 | 4 |
| 230 | Governor Bent Elementary School | ES | 318 | 49.15 | 3,433,678 | 4 |
| 267 | Griegos Elementary School | ES | 243 | 30.89 | 2,249,218 | 3 |
| 273 | Hodgin Elementary School | ES | 424 | 73.45 | 5,046,218 | 4 |
| 282 | La Luz Elementary School | ES | 125 | 35.60 | 2,369,623 | 3 |
| 373 | Lew Wallace Elementary School | ES | 192 | 31.85 | 2,130,590 | 1 |
| 291 | Longfellow Elementary School | ES | 182 | 31.43 | 2,157,446 | 1 |
| 336 | Los Ranchos Elementary School | ES | 216 | 40.10 | 2,503,606 | 3 |
| 303 | MacArthur Elementary School | ES | 179 | 32.35 | 2,175,962 | 3 |
| 309 | Mission Elementary School | ES | 326 | 47.60 | 3,500,634 | 3 |
| 330 | Reginald Chavez Elementary School | ES | 196 | 34.35 | 2,376,998 | 1 |
| 388 | Zuni Elementary School | ES | 226 | 31.60 | 2,328,259 | 4 |
| 407 | Cleveland Middle School | MS | 581 | 65.80 | 4,931,654 | 4 |
| 410 | Garfield Middle School | MS | 334 | 48.90 | 3,766,503 | 3 |
| 440 | McKinley Middle School | MS | 510 | 66.45 | 4,755,317 | 4 |
| 455 | Taft Middle School | MS | 303 | 39.70 | 2,919,266 | 3 |
| 457 | Taylor Middle School | MS | 339 | 55.10 | 3,782,515 | 3 |
| 465 | Washington Middle School | MS | 382 | 47.45 | 3,602,710 | 1 |
| 590 | Albuquerque High School | HS | 1,867 | 180.45 | 14,011,307 | 1 |
| 560 | Valley High School | HS | 1,047 | 137.90 | 10,127,913 | 3 |
| 548 | Juvenile Detention Center AS | AS | 25 | 17.30 | 1,357,258 | 3 |
| 592 | Career Enrichment Alternative School | AS | 200 | 55.00 | 4,407,292 | 3 |
| 900 | Desert Willow Family Alternative School | AS | 280 | 25.50 | 2,115,456 | 4 |

Total District 3 9,879 1,405.78 \$ 102,053,416

Represented by Board Member: Danielle Gonzales

| LOC# | School Name | Level | Enrollment | Approved Fiscal Year 2023 FTE | Approved Fiscal Year 2023 Budget | Zone |
|------|---------------------------------|-------|------------|-------------------------------------|-------------------------------------|------|
| 222 | Bandelier Elementary School | ES | 441 | 54.10 | \$ 3,697,906 | 1 |
| 255 | Emerson Elementary School | ES | 356 | 51.10 | 4,176,313 | 1 |
| 270 | Hawthorne Elementary School | ES | 311 | 57.23 | 4,506,629 | 1 |
| 279 | Kirtland Elementary School | ES | 155 | 36.35 | 2,444,971 | 1 |
| 285 | La Mesa Elementary School | ES | 404 | 68.10 | 4,649,137 | 1 |
| 260 | Manzano Mesa Elementary School | ES | 524 | 66.14 | 4,680,954 | 1 |
| 364 | Mark Twain Elementary School | ES | 257 | 67.68 | 3,787,708 | 1 |
| 312 | Monte Vista Elementary School | ES | 455 | 48.60 | 3,519,264 | 1 |
| 315 | Montezuma Elementary School | ES | 349 | 75.60 | 4,483,129 | 1 |
| 348 | Sandia Base Elementary School | ES | 337 | 40.75 | 2,902,036 | 1 |
| 376 | Wherry Elementary School | ES | 284 | 42.85 | 3,323,184 | 1 |
| 379 | Whittier Elementary School | ES | 243 | 47.25 | 3,927,148 | 1 |
| 385 | Zia Elementary School | ES | 211 | 42.65 | 2,626,205 | 1 |
| 416 | Hayes Middle School | MS | 339 | 66.10 | 4,453,539 | 1 |
| 425 | Jefferson Middle School | MS | 716 | 76.60 | 5,884,585 | 1 |
| 460 | Van Buren Middle School | MS | 403 | 70.75 | 4,293,057 | 1 |
| 470 | Wilson Middle School | MS | 405 | 63.80 | 4,570,973 | 1 |
| 498 | eCademy K-8 | AS | 1,377 | 81.60 | 7,331,917 | 3 |
| 517 | eCADEMY (Virtual High School) | AS | 871 | 56.80 | 4,711,511 | 3 |
| 520 | Highland High School | HS | 1,158 | 153.39 | 10,809,749 | 1 |
| 549 | New Futures Alternative School | AS | 68 | 59.10 | 3,553,721 | 2 |
| 596 | Freedom Alternative School | AS | 102 | 20.20 | 1,579,215 | 4 |
| 840 | Vision Quest Alternative School | AS | 5 | 10.15 | 852,847 | 3 |

Total District 4 9,771 1,356.89 \$ 96,765,698

Represented by Board Member: Barbara Petersen

| LOC# | School Name | Level | Enrollment | Approved Fiscal Year 2023 FTE | Approved Fiscal Year 2023 Budget | Zone |
|------|---|-------|------------|-------------------------------------|-------------------------------------|------|
| 339 | Carlos Rey Elementary School | ES | 489 | 65.60 | \$ 5,023,593 | 2 |
| 234 | Chaparral Elementary School | ES | 564 | 95.80 | 5,938,738 | 2 |
| 262 | Edward Gonzales Elementary School | ES | 379 | 49.85 | 3,709,672 | 2 |
| 395 | Helen Cordero Primary | ES | 382 | 65.85 | 4,651,861 | 2 |
| 288 | Lavaland Elementary School | ES | 362 | 49.85 | 3,964,761 | 2 |
| 250 | Mary Ann Binford Elementary School | ES | 493 | 61.10 | 4,198,750 | 2 |
| 275 | Painted Sky Elementary School | ES | 585 | 72.60 | 5,221,280 | 2 |
| 392 | Rudolfo Anaya Elementary School | ES | 610 | 84.85 | 5,971,422 | 2 |
| 280 | Susie Rayos Marmon Elementary School | ES | 527 | 74.60 | 4,830,461 | 2 |
| 445 | Jimmy Carter Middle School | MS | 600 | 86.70 | 6,019,993 | 2 |
| 405 | John Adams Middle School | MS | 475 | 79.50 | 4,966,992 | 2 |
| 475 | Truman Middle School | MS | 812 | 105.10 | 7,519,233 | 2 |
| 497 | Tres Volcanes Community Collaborative Sch | K-8 | 936 | 99.70 | 7,449,811 | 2 |
| 570 | West Mesa High School | HS | 1,951 | 212.10 | 15,476,224 | 2 |

Total District 5 9,165 1,203.20 \$ 84,942,791

Represented by Board Member: Crystal Tapia-Romero, Finance Committee Chair

| LOC# | School Name | Level | Enrollment | Approved Fiscal Year 2023 FTE | Approved Fiscal Year 2023 Budget | Zone |
|------|--------------------------------------|-------|------------|-------------------------------------|-------------------------------------|------|
| 321 | A. Montoya Elementary School | ES | 387 | 48.72 | \$ 3,371,618 | 1 |
| 214 | Apache Elementary School | ES | 280 | 43.35 | 2,945,156 | 1 |
| 229 | Bellehaven Elementary School | ES | 229 | 35.85 | 2,632,502 | 4 |
| 236 | Chelwood Elementary School | ES | 385 | 53.10 | 3,539,847 | 1 |
| 240 | Collet Park Elementary School | ES | 318 | 55.35 | 3,524,605 | 1 |
| 258 | Janet Kahn School of Integrated Arts | ES | 320 | 50.85 | 3,542,329 | 4 |
| 276 | Inez Elementary School | ES | 307 | 42.10 | 3,021,797 | 4 |
| 217 | John Baker Elementary School | ES | 404 | 51.10 | 3,528,083 | 4 |
| 305 | Matheson Park Elementary School | ES | 182 | 29.60 | 2,138,570 | 4 |
| 307 | McCollum Elementary School | ES | 265 | 72.25 | 4,039,070 | 1 |
| 227 | Onate Elementary School | ES | 274 | 35.10 | 2,416,287 | 4 |
| 345 | San Antonito Elementary School | ES | 292 | 35.06 | 2,523,605 | 1 |
| 357 | Sombra Del Monte Elementary School | ES | 273 | 39.60 | 2,635,000 | 4 |
| 363 | Tomasita Elementary School | ES | 270 | 36.83 | 2,981,552 | 1 |
| 413 | Grant Middle School | MS | 398 | 63.30 | 4,263,551 | 4 |
| 418 | Hoover Middle School | MS | 411 | 50.30 | 3,694,385 | 4 |
| 420 | Jackson Middle School | MS | 433 | 48.30 | 3,697,800 | 1 |
| 427 | Kennedy Middle School | MS | 362 | 54.95 | 3,951,826 | 1 |
| 435 | Madison Middle School | MS | 633 | 75.70 | 5,186,409 | 4 |
| 452 | Roosevelt Middle School | MS | 385 | 46.70 | 3,402,090 | 1 |
| 515 | Eldorado High School | HS | 1628 | 162.40 | 12,323,161 | 4 |
| 530 | Manzano High School | HS | 1346 | 162.28 | 11,633,073 | 1 |
| 550 | Sandia High School | HS | 1707 | 180.40 | 13,248,545 | 4 |

Total District 6 11,489 1,473.19 \$ 104,240,861

Represented by Board Member: Josefina E. Domínguez

| LOC# | School Name | Level | Vel i Enrollment i Elscal Year I :: | | Approved Fiscal Year 2023 Budget | Zone |
|-------|------------------------------------|-------|-------------------------------------|----------|-------------------------------------|------|
| 329 | Arroyo Del Oso Elementary School | ES | 314 | 53.60 | \$ 4,483,129 | 4 |
| 241 | Comanche Elementary School | ES | 317 | 43.60 | 2,985,219 | 4 |
| 203 | Dennis Chavez Elementary School | ES | 541 | 80.20 | 5,097,844 | 4 |
| 350 | Double Eagle Elementary School | ES | 521 | 51.05 | 3,834,870 | 4 |
| 328 | Georgia O'Keeffe Elementary School | ES | 500 | 54.70 | 3,835,959 | 4 |
| 221 | Hubert Humphrey Elementary School | ES | 467 | 44.34 | 3,291,242 | 4 |
| 310 | Mitchell Elementary School | ES | 286 | 42.60 | 2,802,717 | 4 |
| 268 | North Star Elementary School | ES | 566 | 54.10 | 4,143,947 | 4 |
| 332 | Osuna Elementary School | ES | 453 | 46.85 | 3,365,036 | 4 |
| 360 | SY Jackson Elementary School | ES | 499 | 48.60 | 3,635,290 | 4 |
| 430 | Desert Ridge Middle School | MS | 886 | 93.90 | 6,907,081 | 4 |
| 480 | Eisenhower Middle School | MS | 790 | 74.80 | 5,798,265 | 4 |
| 514 | Del Norte High School | HS | 1058 | 127.77 | 9,296,457 | 4 |
| 525 | La Cueva High School | HS | 1790 | 162.40 | 12,323,131 | 4 |
| 516 | nex+Gen High School | AS | 275 | 27.85 | 2,375,594 | 4 |
| Total | District 7 | | 9,263 | 1,006.36 | \$ 74,175,781 | |

Total District 7 9,263 1,006.36 \$

Represented by Board Member: Courtney I. Jackson, Secretary

Budgets by Department

Fiscal Year 2023

| All Funds | | FTE | Budget |
|------------------|--|----------|---------------|
| | | Approved | Approved FY |
| DEPT# | Department | FY 2023 | 2023 |
| | Board Services | | |
| 3190 | Board of Education | 5.00 | \$ 873,597 |
| | Superintendent | | |
| | Superintendent | 4.00 | \$ 1,054,779 |
| | APS Foundation | 3.85 | \$ 477,913 |
| 3102 | Communications | 2.00 | \$ 492,652 |
| | Associate Superintendents Learning Zones #1-#4 | | |
| 2131 | Associate Superintendent-Learning Zone #1 | 2.50 | \$ 427,999 |
| 2132 | Associate Superintendent-Learning Zone #2 | 2.50 | \$ 446,801 |
| 2133 | Associate Superintendent-Learning Zone #3 | 2.50 | \$ 427,755 |
| 2134 | Associate Superintendent-Learning Zone #4 | 2.50 | \$ 454,843 |
| | Driver's Education | 3.35 | \$ 226,715 |
| | Associate Superintendent of Special Education | | |
| 2100 | Special Education | 710.71 | \$ 77,824,672 |
| | Associate Superintendent-Equity, Instruction and Support | | |
| 2125 | Associate Superintendent-EIS | 5.50 | \$ 953,684 |
| | Title I | 63.95 | \$ 6,521,414 |
| | Title I Homeless Project | 40.30 | \$ 5,449,321 |
| | Language & Cultural Equity | 35.45 | \$ 5,634,972 |
| | Indian Education | 28.20 | \$ 1,782,790 |
| | Student, Family and Community Supports (SFCS) | 108.05 | \$ 32,015,162 |
| | Library Media Services | 18.00 | \$ 13,798,470 |
| | Curriculum & Instruction | 25.00 | \$ 7,965,883 |
| | Early Childhood Education | 3.00 | \$ 1,492,655 |
| | Career Technical Education | 7.00 | \$ 2,880,772 |
| | Fine Arts Secondary | 2.60 | \$ 6,167,684 |
| | Fine Arts Elementary | 23.60 | \$ 2,941,820 |
| 2171 | Professional Development | 20.00 | \$ 4,074,577 |
| 2862 | Summer Learning Programs | 4.00 | \$ 4,448,998 |
| 2867 | Charter and Magnet Schools | 2.00 | \$ 220,977 |
| 2868 | Office of Innovation | 7.50 | \$ 1,205,614 |
| 3104 | Office of Equity and Engagement | 19.20 | \$ 2,733,032 |

Budgets by Department (contd)

| | Chief of Human Resource & Legal Support Services | | |
|------|---|--------|-------------------|
| 3135 | Risk Management | 11.00 | \$ 46,148,792 |
| 3145 | Human Resources-Benefits, Labor Relations, HR Operations, Classified Staffing, Compensation & Employee Data Center (EDC), Special Projects & Licensure | 63.45 | \$ 143,759,916 |
| | Chief Financial Officer | | |
| 3140 | Finance-Procurement, Budget, Payroll, Accounts Payable, Grant Management, Legislative Projects, Business Systems, Charter School Business, Activity Fund Support, Capital Fiscal, CFO (including Enterprise Fund) | 92.05 | \$ 244,373,415 |
| | Chief Information and Strategy Officer | | |
| 2145 | Strategic Analysis and Program Research (SAPR) | 13.00 | \$ 1,227,223 |
| 2183 | Technology Services (including Enterprise Fund) | 119.50 | \$ 100,086,473 |
| 2194 | Office of Accountability and Reporting (OAR) | 21.00 | \$ 3,265,626 |
| 2195 | Student Information Systems | 24.00 | \$ 2,556,976 |
| | Chief Operations Officer | | |
| 2128 | High School Graduation | 0.50 | \$ 224,902 |
| 2135 | ROTC Program | 3.00 | \$ 501,187 |
| 2163 | KANW (including Enterprise Fund) | 8.80 | \$ 2,889,456 |
| 2168 | Student, Parent & Employee Advocacy Service Center | 10.78 | \$ 850,312 |
| 3100 | Chief Operations Officer | 2.10 | \$ 344,223 |
| 3125 | APS Police | 97.00 | \$ 6,253,613 |
| 3150 | Materials Management | 9.00 | \$ 3,160,669 |
| 3160 | Graphics Enterprise Services (including Enterprise Fund) | 24.00 | \$ 5,382,625 |
| 4100 | M&O-Warehouse, Admin, Mechanical, Electrical, Structural, Grounds, Light Maintenance, Custodial & Subs, Environmental, Fleet, Special Projects (including Enterprise Fund) | 256.50 | \$ 352,808,713 |
| 4200 | Facilities Design & Construction | 64.00 | \$ 7,299,587 |
| 5100 | Student Transportation Services (including Enterprise Fund) | 286.17 | \$ 21,425,088 |
| 5110 | Athletics Budget | 11.00 | \$ 2,770,319 |
| 5120 | Food Services | 529.00 | \$ 61,019,440 |
| | Contingency | | |
| 998x | District Wide Accounts | ı | \$ 55,598,207 |
| 9990 | Superintendent Contingency | - | \$ 11,656,344 |
| 9999 | Working Cash | - | \$ 52,724,040 |



Table of Contents

| ORGANIZATION SECTION | |
|---|-----------------------------|
| TABLE OF CONTENTS | |
| ALBUQUERQUE PUBLIC SCHOOLS STRUCTURE AND ORGANIZATION | 3 |
| Map of Albuquerque Public School District | |
| Programs and Services | 6 |
| AA - MISSION STATEMENT | |
| OUR PURPOSE | |
| BUDGETARY GOALS | 11 |
| FINANCIAL ORGANIZATION | |
| Governmental Fund Types | |
| Proprietary Fund Types | |
| BASIS OF ACCOUNTING | ERROR! BOOKMARK NOT DEFINED |
| Revenue and Expenditure Classification | |
| FINANCIAL POLICIES | |
| D. Fiscal Management – Budget Planning and Analysis | |
| DA – Fiscal Management Goals | |
| DB – Annual Budget Process | |
| DB1 – Operational Fund Cash Balances | |
| DB2 – Budget Transfers and Amendments | |
| DE1 – Tax Compliance and Record Retention for Bonds | |
| DL – Management of Employee Benefit Funds | 23 |
| ANNUAL BUDGET PROCESS | 24 |
| FISCAL YEAR 2022 - 2023 BUDGET CALENDAR | 28 |

Artwork included:

Sarah Grenemyer, Junior, La Cueva High School Luke McDonald, Senior, La Cueva High School

Albuquerque Public Schools Structure and Organization

The Albuquerque Public School District (APS) is the largest of 89 public school districts in the State of New Mexico. Public schools operate as a local government entity under the authority of the State of New Mexico, Public Education Department (PED). The Secretary of Education oversees the operations of the Public Education Department and provides control, management and direction of all public schools, except as otherwise provided by the law.

Since its inception in 1891, APS has gone through several changes in its governing board. In previous years, board elections were held every two years. In 1983, by state statute, the Board of Education was transformed from a five-member body elected atlarge to a seven-member body elected by district, serving a four-year term. The Board of Education is responsible for hiring the Superintendent, setting policy, approving the annual budget and other duties as outlined in NMSA 1978, § 22-5-4.

APS provides educational services for approximately a quarter of the state's students from various local communities:

- Albuquerque
- Corrales
- Los Ranchos de Albuquerque
- Tijeras
- San Antonito
- Edgewood



Additionally, APS serves the Sandia, Laguna and Isleta pueblos, Chilili, Tohajiilee, and the Atrisco Land Grant.

The City of Albuquerque is located in one of the most picturesque and diverse areas on the Rio Grande in the north central part of New Mexico. This high desert city is the state's largest metropolitan center with over a half million residents, claiming one quarter of the population of the entire state.

The Albuquerque Public School district encompasses roughly 1,230 square miles. It includes all of the City of Albuquerque, nearly all of Bernalillo County outside the city limits of Albuquerque, and extends into Sandoval County to include the Village of Corrales. As the 35nd largest school district in the United States by enrollment¹, and the largest school district in New Mexico, APS serves grades pre-k-12 comprised of 13 traditional high schools, 27 middle schools, 88 elementary schools, 5 K-8 schools and 10 schools of choice.





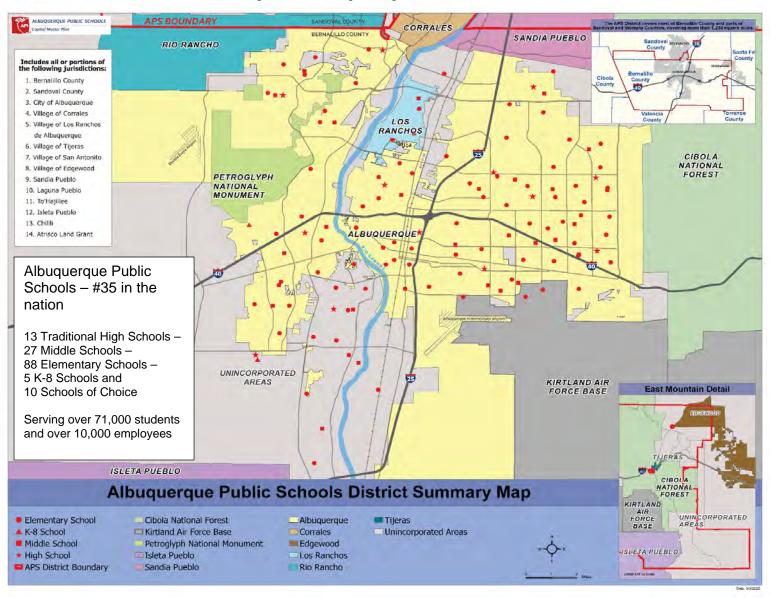
In In addition, there are 54 charter schools within the APS District boundaries. Charter schools differ from public schools in that they operate independently from school districts and are held accountable by an entity called an authorizer.

There are currently 31 APS authorized charter schools and 23 State of New Mexico Public Commission authorized charter schools. For 22-23, it is estimated that the district will educate over 71,975 students based upon current funded enrollment. This number does not include those being educated in the local charters.

¹ Source: Table 95. "Selected statistics on enrollment, teachers, dropouts, and graduates in public school districts enrolling more than 15,000 students: Selected years, 1990 through 2009." Digest of Education Statistics 2011, U.S. Department of Education. Institute of Education Sciences, National Center for Education Statistics.

http://nces.ed.gov/programs/digest/d11/tables/dt11_095.asp

Map of Albuquerque Public School District



Programs and Services

As one of the largest school districts in the United States, APS provides a multitude of educational programs for students across the district. APS serves grades Pre-K through 12 in regular and special education, in addition to providing services to students with special needs in pre-school and adult education.

APS serves a diverse population through a number of educational programs including Special Education, Bilingual Education, Indian Education, Early Childhood Education, Fine Arts Programs, Career and Technical Education and various other educational and support programs.

The district's schools of choice provide educational programs for elementary students through adult education that fit specific needs of students throughout the district.

Other major programs and initiatives include:

- Bilingual and Multi-Cultural Education Programs are developed in 62 schools for English Language Learners and dual language development.
- The Advancement Via Individual Determination (AVID) program at 54 schools targeting students who traditionally have been left out of the college mainstream. **AVID**
- Currently 29 schools on an extended year plan (ELTP) which requires 10 extra instructional days, with 21 of those being TOPS schools which require 1 extra hour per day for student instruction. Extended Day Academic Program (EDAP)
- Assistance for students to complete the Free Application for Federal Student Aid (FAFSA), helping remove financial barriers for students wanting to attend college.

AA - Mission Statement

The Albuquerque Public Schools Board of Education in collaboration with the superintendent and staff will work together and in partnership with families and the community in a systematic way to ensure that all students succeed.

Board of Education Position: Board of Education President

Administrative Position: Superintendent

References

Legal Cross Ref.:

Board Policy Cross Ref.:

NSBA/NEPN Classification: AD

Revised: January 17, 1990 Revised: May 3, 1995

Revised: February 20, 1996

Revised: April, 2001

Revised: September 20, 2006 Revised: August 15, 2007

Reviewed: September 14, 2016 Revised: September 21, 2016

Our Purpose

The Albuquerque Public School District (APS) bases decisions on Five Guiding Pillars:

- Equity and Access for All Students and Staff
- High Quality Equity Driven Instruction for Every Student
- Social and Emotional Learning
- Effective and Efficient Operations
- Staff and Community Engagement

Albuquerque Public Schools is in the process of developing a <u>Strategic Framework</u>. The overarching district goals are as follows:

- Albuquerque Public Schools will align the work of schools and departments and create a system of high-quality accountability for instruction, social, emotional and physical health, and safety.
- Albuquerque Public Schools will provide equitable access and opportunity in a safe and supportive environment that addresses the individual needs of students.
- APS will operate consistent and predictable systems to provide services essential to the mission of supporting our students.
- Albuquerque Public Schools will improve all modes of communications to better inform and engage the Albuquerque community invested in public education.

The 22-23 school year will be impacted by the next step of Implementation

- Set targets based on baseline data to address the gaps in achievement
- Scale-up strategies and programs that accelerate learning strategies and strengthen a strong first-tier Level of instruction
- Strengthen academic programs amid declining enrollment while maximizing building use, including:

Career Technical Education

Bilingual/Dual Language Programs

Advancement Via Individual Determination (AVID)

Advanced Placement/International Baccalaureate Program

Jobs for American Graduates

Teacher Cadet Programs

Community Schools

Throughout the 22-23 school year, Albuquerque Public Schools followed our Reentry Plan. due to the continuation of COVID outbreaks and new variants.

As we move through the 22-23 school year, we will continue development of the strategies to address each of the goals. However, as we are developing this plan with a new Board and the Board of Education, we have given immediate consideration and direction to the necessary needs for the current school year.

- 1. Open Schools Safely following COVID safe practices and protocols as delineated in our Reentry Plan.
- 2. Accelerate Learning by prioritizing the unfinished learning of all students
 - a. Schools develop 90-day plans to target the areas that will address the students' needs.
- 3. To support our schools in achieving their targets, APS has modified our Departmental Multi-Leveled System of Support and Instructional Multi Level System of Support (MLSS) systems. Support is initiated based on school performance data in four categories: Academic Growth and Achievement, Student Engagement/Attendance, Family Engagement and School Culture and Climate. Through the tiered levels, the district departments center their targeted support to the schools in most need through the 90-Day Plan through interventions that may be required as the data dictates.

The provided supports may include ongoing support for teachers, school staff and students in the following areas: use of MLSS framework, student attendance, professional development /training on all subject areas, pedagogy and methodology, effective classroom management, classroom behavior intervention and management, evidence-based, strategic and targeted intervention in reading and math to all students, family engagement, relationship development and mentoring and tutoring that addresses unfinished learning. In addition, the geographical Learning Zones increase the differentiated professional learning for the principals. Classroom Instructional priorities as we reopen for the 21-22 school year include the following, (p. 6 of APS Unfinished Learning Plan)

- a. Provide strong first teach of content at grade level to all students
- b. Focus on the APS Identified Essential Standards, taking a deeper dive into fewer concepts
- c. Take time to develop rapport and trust through relationships
- d. Monitor learning frequently, using consistent district-selected measures

- 4. Address the immediate social and emotional needs of staff and students.
 - a. School-wide social and emotional learning with daily use of SEL classroom strategies
 - b. Enhanced COVID-Safe practices
 - c. Embedding of social/emotional learning components and practices into the school day
 - d. Mental Health, therapeutic, and counseling to address the increased mental and behavioral health needs brought about by the COVID pandemic.



Luke McDonald, Senior, La Cueva High School

Budgetary Goals

The APS Finance Department is committed to maintain a transparent, sound and responsible financial plan that focuses resources to the classroom. Despite budget challenges the district is committed to continue to improve on key educational accomplishment metrics.

APS has a Budget Steering Committee that meets frequently during the year to look for areas to improve the services of students, streamline processes and reduce overhead.

Due to a continued decline in enrollment within the district, there continues to be a need for implementation of a cost-effective model that takes into consideration district funding, programs and capital and facility costs.

Another major goal is to align budgetary decisions with goals identified in the Academic Master Plan. A framework to align resources with programs outlined in the academic plan will be incorporated into the budget development process.

Financial Organization

The district is organized financially using funds that segregate estimated revenues and expenditures according to their purpose. Revenues and expenditures are classified according to the Public Education Department's Uniform Chart of Accounts (UCOA). Revenues are classified by the fund and source of revenue (property tax, educational fees, etc.) within each fund. Expenditures are classified by the fund, function (direct instruction, support services, etc.), object (salaries, supplies, etc.), program (regular ed., special ed., etc.), and job classification (teacher, counselor, etc.) when reporting to the Public Education Department.

Governmental Fund Types

General Operating Funds (10000)

This fund is the chief operating fund of the school district. The specific General Operational Funds designated by PED for use by school districts are as follows:

| 11000 | Operational |
|-------|-------------------------|
| 13000 | Pupil Transportation |
| 14000 | Instructional Materials |
| 15000 | Other Revenue |

Special Revenue Funds (20000)

These funds are used to account for the proceeds of specific revenue that are legally restricted to expenditure for specified purposes. Some examples of special revenue funds are restricted state or federal grants and restricted tax levies. A separate fund may be used for each identified restricted source. The specific Special Revenue Funds designated by PED for use by school districts are as follows:

| 21000 | Food Services |
|-------|-----------------------------|
| 22000 | Athletics |
| 23000 | Non-Instructional Support |
| 24000 | Federal Flow-through Grants |
| 25000 | Federal Direct Grants |
| 26000 | Local Grants |
| 27000 | State Flow-through Grants |
| 28000 | State Direct Grants |
| 29000 | Combined Local/State Grants |

Capital Projects Funds (30000)

These funds are used to account for financial resources for acquisition or construction of major capital. The most common source of capital projects funding is the sale of bonds or other capital financing instruments. A separate fund may be used for each capital project or one fund may be used. There is generally a *limited* number of this type of fund. The specific Capital Project Funds designated by PED for use by school districts are as follows:

| 31100 | Bond Building |
|-------|--------------------------------------|
| 31200 | Public School Capital Outlay |
| 31300 | Special Capital Outlay – Local |
| 31400 | Special Capital Outlay – State |
| 31500 | Special Capital Outlay – Federal |
| 31600 | Capital Improvements HB-33 |
| 31700 | Capital Improvements SB-9 |
| 31800 | Energy Efficiency Act |
| 31900 | Educational Technology Equipment Act |
| 32100 | Public School Cap. Outlay – 20% |

Debt Service Funds (40000)

These funds are used to account for the accumulation of resources for, and the payment of, general long-term debt principal and interest. The specific Debt Service Funds designated by PED for use by school districts are as follows:

41000 Debt Services

Proprietary Fund Types

Enterprise Funds (60000)

These funds may be used to account for any activity for which a fee is charged to external users for goods or services. Enterprise funds are required to be used to account for any activity whose principal revenue sources meet any of the following criteria:

- Debt is backed solely by revenues from fees and charges (does not include debt that is backed by the full faith and credit of the school district or charter school).
- There is a legal requirement to recover costs through fees and charges.
- There has been a policy decision by the governing board to recover the costs of providing services through fees or charges.

There is generally a *limited* number of this type of fund.

| 60010 | KANW Radio Station |
|-------|---------------------------|
| 60050 | Graphics Enterprise |
| 60100 | Business Services |
| 60200 | Transportation Enterprise |
| 60250 | Facilities Enterprise |
| 60250 | Educational Technology |

Internal Service Funds (70000)

These funds may be used to account for any activity - within the school district that provides goods or services to other funds, departments, component units, or other governments on a cost-reimbursement basis. The use of an internal service fund is appropriate only for activities in which the school district is the predominant participant in the activity. Otherwise, the activity should be reported as an enterprise fund.

There is generally a *limited* number of this type of fund. Most school districts will not use an Internal Service Fund.

Basis of Accounting

Districts in New Mexico use a cash basis method of accounting for the day to day operations and the resulting totals from this basis of accounting are reported to the Public Education Department on a monthly or quarterly and an annual basis. These totals are shown in the Districts' financial statements as "Non-GAAP, Budgetary Basis Statements". The audit for the district contains reconciling schedules to reconcile these Non-GAAP Statements to the full accrual basis.

In accordance with GASB 34, school districts shall use a full accrual basis of accounting in preparation of annual financial statements and cash basis of accounting for budgeting and reporting.

Revenue and Expenditure Classification

Revenues and reimbursements from various sources must be accounted for and properly classified in the accounting system. Using the modified accrual basis of accounting, revenues shall be recorded when they are expected to be received within the current reporting fiscal period. For purposes of preparing the year-end financial statements and inclusions in the annual audit, various receivables are to be recognized.

Governmental Funds - Revenues: The primary level of governmental fund revenue classification is by fund and source. Normally, the governmental funds recognize several sources of revenue, including taxes, inter-governmental revenues, and charges for services.

Proprietary Funds - Revenues: The proprietary funds share the same primary revenue classifications as the governmental funds by source. One important distinction is that school districts and charter schools also should look to similar business organizations for industry practice and other guidance in classifying proprietary fund revenue sources.

For Revenue accounts the first character is always 4.

- 41000 Revenue from Local Sources
- 43000 Revenue From State Sources
- 44000 Revenue From Federal Sources
- 45000 Other Financing Sources
- 46000 Other Items

Expenditure objects maintain information on the article purchased or the service obtained. The first digit defines the general object category. The last three digits define the major object more specifically.

On the modified accrual basis of accounting, expenditures are generally recognized when an event or transaction is expected to draw on current, spendable resources within the reporting fiscal period. For purposes of preparing the year-end financial statements and inclusion in the annual audit, accounts payable are to be recognized.

Revenue and Expenditure Classification (cont.)

Exchanges of cash for other current assets such as the investment of cash in United States bonds and the repayment of inter-fund loans shall not be considered expenditures.

Governmental Funds - Expenditures: Expenditure classification is based primarily on the period the expenditures are expected to benefit. There are four major character classifications: current, capital outlay, debt service, and inter-governmental. The current classification represents benefits for the current period; capital outlays represent benefits for the current and future periods; and debt service is presumably for prior, current and future benefits. Inter-Governmental expenditures represent transfers of resources to another governmental unit outside the reporting entity.

Proprietary Funds - Expenses: Expenses of proprietary funds also should be classified in a logical manner consistent with industry practices and standards. Emphasis should be placed on displaying a cost of sales/services amount and the appropriate display of operating and non-operating expenses.

For Expenditure accounts the first character is always 5.

The second digit refers to the "Expenditure type". The major expenditure types are as follows:

- 51000 Personnel Services—Compensation
- 52000 Personnel Services—Employee Benefits
- 53000 Purchased Professional and Technical Services
- 54000 Purchased Property Services
- 55000 Other Purchased Services
- 56000 Supplies
- 57000 Property
- 58000 Debt Service and Miscellaneous

Financial Policies

The governing financial policies of the district were reviewed, revised and subsequently adopted by the Board of Education on June 20, 2012.

The specific policies that pertain to the development and implementation of the district budget are provided below.

Find additional policies and procedural directives pertaining to Fiscal Management here:

https://www.aps.edu/about-us/policies-and-procedural-directives/policies/d.-fiscalmanagement

Fiscal Management – Budget Planning and Analysis

DA - Fiscal Management Goals

DB – Annual Budget Process

DB1 – Operational Fund Cash Balances

DB2 - Budget Transfers and Amendments

DE1 – Tax Compliance and Record Retention for Bonds

DL – Management of Employee Benefit Funds

DA - Fiscal Management Goals

Albuquerque Public Schools shall strive to maintain a transparent, sound and responsible financial plan that advances student achievement, supports family and community engagement and promotes a safe school environment.

Administrative Position: Chief Financial Officer

Department Director:

References

Legal Cross Ref.:

Board Policy Cross Ref.:

Procedural Directive Cross Ref.:

NSBA/NEPN Classification: DA

Reviewed: June 12, 2012 **Adopted:** June 20, 2012

DB - Annual Budget Process

The Albuquerque Public Schools budget shall reflect the district's goals and shall strive to prioritize academic achievement of students. The adoption of the annual operating budget, in compliance with state law, shall be the responsibility of the Board of Education.

The superintendent, or his/her designee, annually shall present to the Board of Education a specific budget calendar no later than the first Finance Committee meeting in January of each year.

The budget process shall include specific budget hearings allowing the Board of Education to learn of the community's priorities and what the community believes ought to be budget priorities for Albuquerque Public Schools. The superintendent, or his/her designee, also shall be given a specific opportunity to speak to various programs and matters of interest to the Board of Education.

Considering recommendations from the community and district staff, the Board of Education shall identify priorities and give general instructions to the superintendent, or his/her designee, to prepare a balanced budget based upon its priorities.

The superintendent, or his/her designee, shall present a balanced budget for review, amendment and approval.

Administrative Position: Chief Financial Officer

Department Director: Executive Director of Budget Planning and Analysis

References

Legal Cross Ref.:

• §22-5-4 NMSA 1978

NM Public School Accounting Manual Board Policy Cross Ref:

• DA Fiscal Management Goals

Procedural Directive Cross Ref.:

- Annual Budget Formulation
- Operational Fund Cash Balances

NSBA/NEPN Classification: DB

Approved: December 6, 1989
Reviewed: January 17, 1990
Revised: February 20, 1996
Revised: November 6, 1998
Reviewed: January 1, 2001
Reviewed: June 12, 2012
Approved: June 20, 2012

DB1 – Operational Fund Cash Balances

Albuquerque Public Schools shall maintain an operational fund cash balance level within the parameters of applicable state law of its final budgeted operating expenditures. Finances of the district shall be managed to maintain these parameters.

Administrative Position: Chief Financial Officer

Department Director: Executive Director of Accounting/Executive Director of Budget

Planning and Analysis

References

Legal Cross Ref.:

- §22-8-5 NMSA 1978
- §22-8-41 NMSA 1978
- 6.20.2 NMAC

Board Policy Cross Ref.:

- DB Annual Budget Process
- DB2 Budget Transfers and Amendments

Procedural Directive Cross Ref.:

Operational Funds Cash Balance Procedural Directive

NSBA/NEPN Classification: DB

Approved: April 21, 2010 Reviewed: June 12, 2012 **Adopted:** June 20, 2012

DB2 - Budget Transfers and Amendments

All budget transfers shall be subject to Board of Education approval.

In the event the Board of Education and/or the superintendent determines additional personnel, programs or initiatives are warranted, no such additions shall be made without a corresponding identifiable source of funding and assurance of a balanced budget.

Administrative Position: Chief Financial Officer

Department Director: Executive Director of Budget Planning and Analysis

References

Legal Cross Ref:

- §22-8-5 NMSA 1978
- NMAC 6.20.2

Board Policy Cross Ref.:

DB – Annual Budget Process

Procedural Directive Cross Ref.:

NSBA/NEPN Classification: DBJ

Approved: November 16, 1998 **Reviewed:** January 1, 2001 **Reviewed:** April 2001

Reviewed: June 12, 2012 **Adopted:** June 20, 2012

DE1 – Tax Compliance and Record Retention for Bonds

The Board of Education shall comply with state and federal statute and regulations relating to the issuance of governmental bonds which include tax-exempt and taxable bonds.

This policy shall be implemented by the superintendent through administrative procedural directive.

Administrative Position: Chief Financial Officer/Chief Operations Officer

Department Director: Executive Director of Accounting/Executive Director of Budget Planning and Analysis

References

Board Policy Cross Ref.:

DA – Fiscal Management Goals

Procedural Directive Cross Ref.:

 Tax Compliance, Record Retention and Disclosure Procedures for Bonds and Notes

NSBA/NEPN Classification: DEA

Introduced: July 12, 2010 Reviewed: August 8, 2010 Approved: August 18, 2010 Reviewed: June 12, 2012 Adopted: June 20, 2012

DL – Management of Employee Benefit Funds

In unison with the employee insurance and benefit plan, the superintendent, or his/her designee(s), shall present annually to the Board of Education employee benefit funds. Employee benefit funds shall comply with state statute and regulation and maintain an appropriate incurred but not reported balance to ensure the solvency of the insurance and benefits plans.

Administrative Position: Chief Financial Officer/Assistant Superintendent of Human Resources

Department Director: Executive Director of Budget Planning and Analysis/Director of Benefits

References

Legal Cross Ref.:

• §52-1-1 NMSA 1978

Board Policy Cross Ref.:

• GB8 – Employee Insurance

Procedural Directive Cross Ref.:

NSBA/NEPN Classification: DL

Reviewed: June 12, 2012 **Adopted:** June 20, 2012

Annual Budget Process

State of New Mexico law requires local school boards to submit their district operating budgets for the ensuing year to the Public Education Department (PED) prior to April 15th each year. However, districts may request extensions. Due to the size of the APS district and its budget, the PED regularly grants APS an extension and the deadline is typically the third or fourth week in May.

APS board policy states that the budget shall reflect the district's goals and shall strive to prioritize academic achievement of students. The adoption of the annual operating budget, in compliance with state law, shall be the responsibility of the Board of Education.

The superintendent, or his/her designee, annually shall present to the Board of Education a specific budget calendar no later than the Finance Committee meeting in January of each year.

Data and information are gathered at a high level to project the amount of revenue and expenditures anticipated for the upcoming year. Information is gathered through state economic forecasts, legislative projections and district forecasts. Whether a funding surplus or shortfall is anticipated, a budget steering committee establishes a recommendation for the increase or decrease in spending levels based upon district priorities.

The budget process shall include specific budget hearings allowing the Board of Education to learn of the community's priorities and what the community believes ought to be budget priorities for Albuquerque Public Schools. The superintendent, or his/her designee, also shall be given a specific opportunity to speak to various programs and matters of interest to the Board of Education.

Considering recommendations from the community and district staff, the Board of Education shall identify priorities and give general instructions to the superintendent, or his/her designee, to prepare a balanced budget based upon its priorities.

The superintendent, or his/her designee, shall present a balanced budget for review, amendment and approval.

Annual Budget Formulation

Budget Formation

The chief financial officer, or his/her designee, shall issue a Budget Call Information request to principals, department directors and managers no later than March 31, for the subsequent fiscal year. This document shall include instructions and forms to report requirements for salary and non-salary budgets.

Control agents may be required to issue supplemental instructions and distribute forms to agencies concerned so that budget requests for each cost account may be submitted. A "budget control agent" is defined as an individual officially designated by the superintendent with the authority and responsibility to act as an agent for Albuquerque Public Schools, concerning the allocation of resources to schools and departments.

Budget requests should be completed and submitted to the appropriate control agent according to the date designated by the instructions.

The Budget Office shall consolidate a proposed budget from the returned budget requests. Any changes due to anticipated budgetary limitations, changed priorities, etc., will be coordinated with the control agent(s) involved. The proposed budget will be submitted to the superintendent and superintendent's leadership team for study and approval.

The chief financial officer will document the budget as approved by the Board of Education and submit to the School Budget Planning Unit of the PED. This submission will be in accordance with the Manual of Procedures for Uniform Accounting and Budgeting for the New Mexico School Districts and special instructions received from the Secretary of Education.

Budget Planning and Preparation

Budget control agents shall submit budget requests as outlined in the Budget Call Information to the Budget Office for each assigned cost account. If there are requirements for which cost accounts have not been assigned, the Budget Office shall establish additional cost accounts.

Budget requests submitted for salary accounts shall be requested for number of persons in full-time equivalents (FTE). Dollar request shall be required only for stipends, overtime or part-time hourly requirements.

Budget requests for non-salary accounts shall be in specific dollar amounts. All requests shall be accompanied by a program modification form that provides justification for the request.

Budget requests shall be completed and submitted to the control agent according to the date designated by the instructions.

Budget control agents shall review individual budget requests, revise as necessary, and justify requirements based on experience factors and instructional program objectives. Completed budget request approved control agent shall be forwarded to the chief financial officer according to the instructions.

Budget Approval

Additional requests may require justification as they move through the following review channels:

- Leadership Team
- Superintendent
- Finance Committee
- Board of Education
- New Mexico Public Education Department Review and Hearing

Budget Implementation

On or before July 1st of each year, the New Mexico Public Education Department approves and certifies a final approved budget.

Each expenditure appropriation in the Albuquerque Public Schools budget is assigned to a manager or site administrator who is accountable for the proper expenditure of funds. Any expenditure over ten thousand dollars (\$10,000) shall require approval by the appropriate Leadership Team administrator.

For salary cost accounts: The position (FTE) shall be budgeted and be subject to approval for hire by Human Resources. For non-salary accounts: Approval shall be made by the site administrator for requisitions, travel, invoices, or other authorizations which result in expenditures. Approval shall be required from the appropriate Leadership Team administrator or his/her designee for expenditures over ten thousand (\$10,000). The administrator approval shall certify that the expenditure is necessary and appropriated for the indicated cost account.

Budget Monitoring

The Budget Office shall furnish all control agents with a Budget Status Report periodically showing transactions, encumbrances, and expenditures to date, and the unencumbered balance. Budget control agents shall also keep their own records in whatever detail deemed necessary.

Monthly Budget Status Reports are official Albuquerque Public Schools reports and shall be reviewed by the principal or department manager in sufficient detail to assure that encumbrances and expenditures are progressing in accordance with the budget plan. Detection of apparent errors shall be promptly brought to the attention of the executive director of Budget, Planning and Analysis for correction.

Budget Changes and Amendments

During the course of the school year budget adjustments may be necessary due to changes in expenditure plans, additional resources or a loss or revenue. Documentation shall be provided to the Budget Office for all requests to adjust the final approved budget and shall be subject to approval by the Board of Education.

Budget transfers may become necessary when requirements change in an expenditure plan. A budget transfer for shall be submitted to the Budget Office to include the cost account, amount and justification for the adjustment. The request shall be subject to approval by the appropriate principal or department manager.

Budget increases may result from additional resources to the district. An increase to the budget shall require documentation of the revenue source (e.g. checks from an outside agency) and the appropriate expenditure accounts(s). Budget decreases shall require documentation of the loss of revenue (e.g. mid-year decrease in SEG) and the appropriate expenditure cost account(s).

Budget Transfers and Amendments

All budget transfers shall be subject to Board of Education approval.

In the event the Board of Education and/or the superintendent determines additional personnel, programs or initiatives are warranted, no such additions shall be made without a corresponding identifiable source of funding and assurance of a balanced budget.

Fiscal Year 2022 – 2023 Budget Calendar

Phase I BUDGET PLANNING

August Fixed cost and insurance estimates due to PED for ensuing fiscal year

September 20th day of school review of teacher FTE requirements and adjustments

October Begin analysis of revenues and expenditures for current year

November Student enrollment projection to PED; begin preparation of financial

assumptions for ensuing year

December Review DFA Economic and Financial Outlook Testimony data; build

budget templates; budget calendar developed

January Legislative Session begins; mid-year department budget reviews

conducted; Economic Outlook Conference

February 30-Day Legislative session ends; financial assumptions to BOE;

community input on APS Budget

Phase II BUDGET PREPARATION

March Submit Budget Call to School/Department; 60-day Legislative session

ends; "Build Your Budget" Workshops with schools

April PED Spring Budget workshop; School/Department budgets to due Budget

office

Phase III BUDGET REVIEW

April Leadership team review of Budgets; preliminary SEG revenue; proposed

FY budgets entered into budget module

Phase IV BUDGET APPROVAL

May Presentation of proposed budget to Finance Committee for BOE approval;

initial review by PED of proposed budget; Charter school budget review

and approval by BOE

June PED Technical review and approval of District Budget

Phase V BUDGET IMPLEMENTATION


July Load Budgets (7/1); Distribute budgets to schools and departments

GLOSSARY

PED: NM Public Education Dept. Prior FY: Example: Fiscal Year 2022

BOE: Albuquerque Public Schools Board of Education Current FY: Example: Fiscal Year 2023
DFA: NM Department of Finance Administration New/Ensuing FY: Example: Fiscal Year 2024

SEG: State Equalization Guarantee (school funding formula)



Sarah Grenemyer, Junior, La Cueva High School













 $Copyright \, \textcircled{o} \colon \ \, \text{This file is licensed under the } \, \underline{\text{Creative Commons}} \, \underline{\text{Attribution-Share Alike 3.0 Unported}} \, \underline{\text{license.}} \, .$ Date Author

Description: false-color montage of images of Albuquerque NM

Danae Hurst, Asaavedra32, John Phelan, Luigi Novi, crop, montage and hue/contrast changes: KingCam

Table of Contents

| INFORMATIONAL SECTION | 1 |
|--|----------|
| Table of Contents | |
| ALBUQUERQUE'S HISTORY | |
| ALBUQUERQUE'S FUTURE | |
| Economic Outlook | |
| Albuquerque Home Prices | <u>9</u> |
| Major Employers | |
| Major Employment Segments | |
| Projected Population Change – 2012 to 2040 | |
| TAX BASE OVERVIEW | 13 |
| Annual Growth | 13 |
| HISTORY OF TAX RATES | 14 |
| Major Taxpayers | |
| TAX COLLECTIONS | 16 |
| DEBT MANAGEMENT PLAN UPDATE | |
| TOTAL DEBT SERVICE REQUIREMENTS | |
| APS OPERATIONAL SCOPE | 18 |
| ALBUQUERQUE PUBLIC SCHOOLS CURRENT MAP | 19 |
| ENROLLMENT TRENDS | 20 |
| ENROLLMENT PROJECTIONS | |
| CLOSING THE ACHIEVEMENT GAP | |
| ACADEMIC ACHIEVEMENTS | 24 |
| CMP FINANCIAL MANAGEMENT PLAN PRINCIPLES | 27 |
| APS CMP Background | |
| Master Plan Strategies & Elections | |
| Master Plan & Elections | 30 |
| APS FULL-TIME EQUIVALENT EMPLOYEES | 32 |
| APS FULL-TIME FOUIVALENT EMPLOYEES | 23 |

ARTWORK IN THIS SECTION

Rylee Kurowshi, Senior, Eldorado High School Holly Steen, Freshman, Eldorado High School

ALBUQUERQUE'S HISTORY

Albuquerque is a city of contrasts. Nestled between the towering Sandia Mountains and the Rio Grande Valley, the city of Albuquerque is rich with culture and heritage, breathtaking landscape and equipped with vibrant energy that's indispensable to a fast-growing city. Year after year residents flock to the city to enjoy Albuquerque's quality of life and developing

business environment. The city continues to grow its infrastructure, enhance its business policies and expand its outlook for current and future business prospects. The population continues to grow as well to accommodate the evolving environment. Albuquerque has grown from 5,000 residents at the onset of the railroad era in the 1880s to a census-estimated population of 561,008 in 2022. It is the most populous city in New Mexico and the 31st most populous city in the United States.



Courtesy U.S. Navy photo by Mass Communication Specialist 1st Class Mark O'Donald/Released)

Albuquerque is a center for tourism, attracting skiers, museum-goers, balloonists, and adventure-seekers of all kinds. Albuquerque's temperate climate, 77% sunshine duration, proximity to both mountains and



Old Town Plaza, Albuquerque, New Mexico, in the early 1900's

Center for Southwest Research, University Libraries, University of New Mexico

rivers and central location along both old Route 66 and, later, Interstate 40 have been drawing people to Albuquerque for years. Some have stayed for a few days, some for a lifetime, but nearly everyone who's ever been here has wonderful things to say about the city.

Albuquerque was founded in 1706 with 18 families as the Spanish colonial outpost and presidio *Villa de Albuquerque*. Its history began as a farming community and strategically located military outpost along the Camino Real, but was not incorporated until 1891.

Much earlier than the 1890s, Albuquerque and its economy were drastically evolving. From agriculture and transportation to healthcare and technology, Albuquerque's economic base was constantly changing. Long before the railroad, Albuquerque was the sheep-herding center of the West. In the 1850s and 1860s, following the annexation of New Mexico to the United States, the sheep raising industry boomed. Miners in California and Colorado fueled



Rio Grande Sandia Mountains, Photo Credit City of Albuquerque, Bill Tondreau

a demand that lead to the raising of hundreds of thousands of sheep across the mesas outside the city. The economic impact of sheep-herding and wool trade would prove to be valuable well into the next century. As the city approached the 20th century, the arrival of the railroad (1880)

brought forth new economic opportunity. Initiated by railroad planners, New Albuquerque or New Town became home to the largest repair facility between Kansas and California. Albuquerque was quickly beginning to resemble most western boomtowns, equipped with everything from saloons and a horse-drawn streetcar system to a red-light district.

With the boom, came an influx of immigrants of all descents. Albuquerque was now home to a growing mix of American Indians, Hispanic and Latino Americans, European Americans,

African Americans, and Asian Americans. As with any growing city, Albuquerque began to expand its infrastructure and services to include a school system, electricity, water works and telephones. Near the turn of the century, Albuquerque's climate was touted as "healing" and had "lungers" coming from far and wide flocking to the state. Before long, 1/3 of the city's



Southwestern Architecture, Photo Credit: City of Albuquerque

population consisted of those suffering from tuberculosis or other respiratory diseases or those caring for them. It was through this that more than a dozen sanitariums were born, offering healthcare for ailing residents.

Today, Albuquerque is on the forefront of cancer research, heart hospitals and the University of New Mexico's medical and business schools are known throughout the country.

Transportation and government followed the healthcare era. Albuquerque was selected as a stop on the first transcontinental air route in the 1920s and Route 66 brought the first transcontinental motorists through the city. The 1940s were a time of rapid growth with a US



Outside the joint computational engineering lab at Sandia National Laboratory, Courtesy US Dept. of Energy

Army airfield constructed east of the city. Kirtland Air Force Base and Sandia National Laboratories would then lay the foundation for decades of nuclear research and technological advances. Kirtland AFB currently has more than \$4 billion in fiscal impact to Albuquerque, Bernalillo County and New Mexico annually and is the state's largest employer with the majority being civilians associated with Sandia National Labs, the Department of Energy, and the Air Force. Research and technology are driving Albuquerque into the future.

Now, as Albuquerque continues to develop a globally competitive economic region, the city is on the map and continues to be a favorite among expanding and relocating companies and a "place to watch" as it proceeds to climb the high-tech ladder.

Source: Albuquerque Chamber of Commerce

ALBUQUERQUE'S FUTURE

Economic Update: New Employers and Recent Expansions

intel

Netflix

1,000+ new jobs

Faneuil

700 new jobs

Intel 400 new jobs

Carenet Health Services 240 + new jobs

Orbital ATK

150 new jobs

Lending Solutions Incorporated

170 new jobs

Kairos Power

65 new jobs



Kairos Power

1,000+ new jobs

NBC Universal 325+ new jobs

New Mexico Fresh Foods Fresh

145 + new jobs

Bueno Foods

49 new jobs

Build with Robots

64 new jobs

Affordable Solar

95 new jobs

Jabil

120 new jobs

















Economic Outlook

- BlueHalo- BlueHalo, an integrated national security and technology company, has chosen Albuquerque for a new state-of-the-art campus to facilitate BlueHalo's acceleration into production and its long-term commitment to investing in New Mexico and creating high-wage manufacturing jobs. The development will bring hundreds of BlueHalo's Albuquerque-based employees into a consolidated ecosystem. Its decision to expand in New Mexico over other locations preserves the existing 260 New Mexico jobs and creates an additional 64 jobs with an average salary of \$90,000. The total economic impact for the project with existing and expanded operations is \$3.2 billion over the next 10 years.
- MTX- A premier global technology consulting firm, announced plans with public officials in August to establish a southwest regional office in Albuquerque as part of its continued expansion. MTX partners with public sector agencies and organizations to modernize technology to advance the happiness, health, and economics of the communities they serve worldwide. The company is committed to creating 250 hitech jobs in Albuquerque in the next five years. MTX plans to lease office space and hire 250 employees with an average salary of \$90,000 to \$175,000.
- Kairos Power, LLC an innovative CleanTech engineering company, chose Albuquerque as its home for a new engineering center to support the development of its advanced reactor technology. Over the next few years, this company will invest up to \$125 million on the campus and create more than 65 high-paying jobs.
- Faneuil Inc. established a new operation in Albuquerque and has begun the process of hiring over 500 employees, reaching a total of 700 Albuquerque-based employees to handle its business outsourcing and customer-service contracts. The company expects to have a \$21.6 million payroll in Albuquerque within three years.
- Kirtland Air Force Base- KAFB contributed about \$4.6 billion to the local economy in their 2020 fiscal year. That marked a slight increase from \$4.5 billion in the 2018 fiscal year. More than 23,000 work on KAFB and the base's annual payroll is about \$2.3 billion. The Department of Energy and Sandia National Laboratories account for about 12,700 of those employees and about \$1.4 billion in payroll. KAFB workforce grew by about 400 employees in the last two years. There are plans to add about 2,000 jobs in the coming years.
- Netflix acquired the Albuquerque Studios. They initially committed to a direct spend of at least \$1 billion in ten years, of which \$600 million in the first five years of operations and up to 1,000 jobs per year. In early 2021, Netflix committed an additional billion dollars of direct spend in New Mexico. Netflix is currently spending on average a million dollars a day in the Albuquerque metro area.
- Jabil selected Albuquerque as their National Center of Excellence for 3D Printing. The company is investing \$42 million and adding over 120 quality technology and manufacturing jobs, adding to the 360 full-time employees on site.

- Air Force Research Labs- In April 2021, Q Station began operations. It is a collaborative project between the Air Force Research Laboratory, the City of Albuquerque Economic Development Department, and a handful of other economic development organizations in Albuquerque. This cutting-edge facility will be focused on driving high-tech economic development and new business opportunities to New Mexico. Q Station is designed to allow aerospace, directed energy and related tech companies to work more seamlessly with government entities and private industry to encourage better, faster innovation that the country needs.
- NBC Universal entered into a 10-year commitment to create a major Albuquerque production venture. Production spending is estimated to reach \$500 million, with 330 full time jobs generating a total economic impact of \$1.1 billion. The total number of job, direct and indirect, is expected to exceed 800. The facility opened in June 2021.

As Albuquerque continues to evolve, residential growth is forecasted to remain modest until the trend reverts to a more traditional pattern with a resurgence of new homes in the northwest and southwest quadrants of the City and a resale of existing homes in the near and east heights of Albuquerque. Projected development impacts of master planned communities at full-build-out are subject to the economic revitalization of the metropolitan region.

- There has been a healthy resurgence resale of existing homes since 2019.
- Western Albuquerque Land Holdings LLC/Santolina (WALH, formerly SunCal Corporation) & Mesa Del Sol Development will continue to be the biggest players in urban growth over the next several decades.
- WALH constitutes of 13,851 acres of land located on the western/SW edge of Albuquerque. This plan is projected to have 37,930 residential units at built out over the next 40-50 years.
- Mesa Del Sol is a Master Planned 'New Urbanist' Community constituting of 9,000 acres of land located on Eastern/SE Albuquerque. This plan is projected to have 37,500 residential units at built out over the next 20-40 years.

Albuquerque Home Prices

The chart below shows Median Sales Price for Albuquerque Home Prices from October 2021 through September 2022.



| Median Sales Price | Single-Family Detached | Year-Over-Year Change | Single-Family Attached | Year-Over-Year Change |
|--------------------|---------------------------|--------------------------|---------------------------|--------------------------|
| Oct-2021 | \$292,920 | +11.0% | \$218,000 | +24.4% |
| Nov-2021 | \$310,000 | +21.1% | \$225,000 | +28.6% |
| Dec-2021 | \$315,000 | +18.9% | \$209,500 | +10.8% |
| Jan-2022 | \$310,000 | +20.2% | \$210,500 | +16.9% |
| Feb-2022 | \$315,000 | +18.9% | \$242,500 | +24.4% |
| Mar-2022 | \$325,000 | +19.8% | \$231,500 | +21.8% |
| Apr-2022 | \$335,000 | +19.2% | \$240,000 | +12.9% |
| May-2022 | \$340,900 | +17.6% | \$250,000 | +18.8% |
| Jun-2022 | \$331,000 | +8.5% | \$234,000 | +9.1% |
| Jul-2022 | \$334,000 | +11.3% | \$234,500 | +13.0% |
| Aug-2022 | \$330,000 | +10.7% | \$247,500 | +16.7% |
| Sep-2022 | \$340,000 | +15.3% | \$248,000 | +12.2% |
| 12-Month Ava* | \$323,000 | +15.4% | \$230,000 | +15.0% |

^{*} Median Sales Price for all properties from October 2021 through September 2022. This is not the average of the individual figures above.

http://www.gaar.com/market-statistics

Major Employers

| Employer | | | Business | | #of Employ |
|----------------------------------|--------------|----------------------|---------------------------|--------|------------|
| Albuquerque Public Schools | | | Public School District | 15,000 | |
| Sandia National Labs | | | Science Based Techr | 14,500 | |
| Presbyterian Health S | ystem | | Hospital/Medical Serv | ices | 13,456 |
| Kirtland Air Force Bsa | ae | | Air Force Material Co | mmand | 10,500 |
| University of New Mex | cico | | Educational Institution | n | 6,899 |
| UNM Hospital | | | Hospital/Medical Serv | ices | 6,417 |
| City of Albuquerque | | | Government | | 5,400 |
| State of New Mexico | | | Government | | 4,950 |
| Lovelace Health Syste | ems | | Hospital/Medical Services | | 3,659 |
| NM Veterans Affairs H | lealthcare S | System | Hospital/Medical Services | | 3,100 |
| Bernalillo County | | | Government | | 2,600 |
| Centrla New Mexico C | Community (| College | Educational Institution | | 2,200 |
| T-Mobile Customer Service Center | | er | Customer Serice Center | | 1,850 |
| Intel Corp. | | | Manufacturing | | 1,800 |
| BlueCross Blue Shield of NM | | Hospital/Medical Sen | 1,700 | | |
| PNM Resources | | | Utilities Provider | | 1,700 |









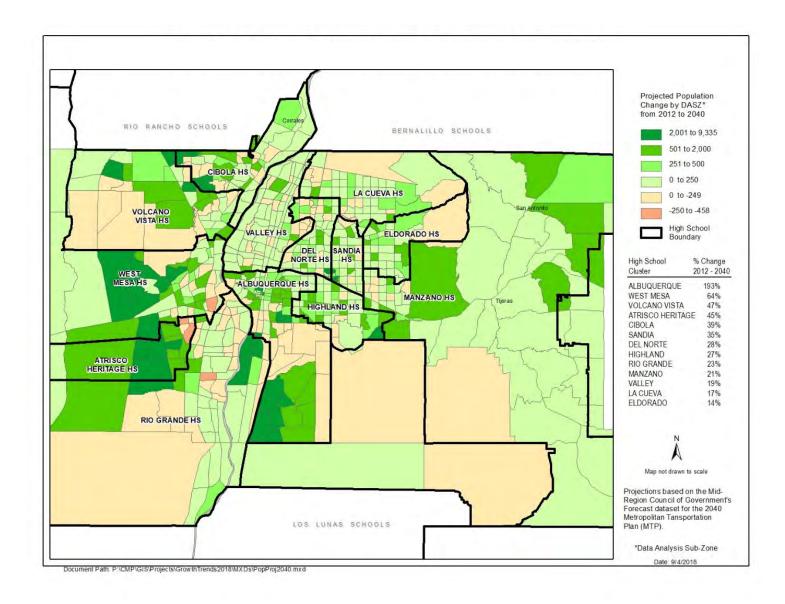




Major Employment Segments

| Bernalillo County | <u>2018</u> | <u>2019</u> | <u>2020</u> | 2021* | | | |
|--|-------------|-------------|-------------|---------|--|--|--|
| | | | | | | | |
| Total Private | 265,700 | 269,740 | 250,812 | 262,619 | | | |
| Accomoc Accommodation | 34,152 | 34,368 | 26,942 | 31,060 | | | |
| Admnistration and waste Services | 20,215 | 21,346 | 19,342 | 20,376 | | | |
| Agriculture, Forestry, Fishing & Hunting | 229 | 228 | 299 | 385 | | | |
| Arts, Entertainment & Recreation | 4,436 | 4,844 | 2,956 | 4,827 | | | |
| Construction | 19,971 | 20,338 | 20,488 | 21,215 | | | |
| Educational Servidces | 4,786 | 4,934 | 4,397 | 4,728 | | | |
| Fiance and Insurance | 11,600 | 11,944 | 12,002 | 11,880 | | | |
| Health Care & Social Assistance | 49,056 | 50,215 | 49,115 | 49,250 | | | |
| Information | 6,703 | 5,725 | 4,862 | 4,944 | | | |
| Management of Companies & Enterprises | 3,597 | 3,748 | 3,574 | 3,539 | | | |
| Manufacturing | 12,594 | 12,675 | 11,799 | 12,370 | | | |
| Mining | 113 | 113 | 107 | 121 | | | |
| Other Services, Ex. Public Admin | 9,031 | 9,085 | 7,916 | 8,267 | | | |
| Professional &Technical Services | 30,072 | 31,310 | 31,322 | 31,854 | | | |
| Real Estate, Rental & Leasing | 4,895 | 4,996 | 4,659 | 4,608 | | | |
| Retail Trade | 35,404 | 34,768 | 32,777 | 34,072 | | | |
| Transportation and Warehousing | 7,121 | 7,312 | 7,099 | 7,976 | | | |
| Utilities | 949 | 922 | 951 | 992 | | | |
| Wholesale Trade | 10,776 | 10,869 | 10,205 | 10,158 | | | |
| Government | 64,267 | 64,739 | 62,573 | 61,893 | | | |
| TOTAL | 329,967 | 334,479 | 313,385 | 324,512 | | | |
| | | | | | | | |
| * Data as of Third Quarter 2021 | | | | | | | |
| Note: Annual Averages of Quarterly Data | | | | | | | |
| Source: New Mexico Department of Workforce Solutions | | | | | | | |

Projected Population Change – 2012 to 2040



TAX BASE OVERVIEW

Annual Growth

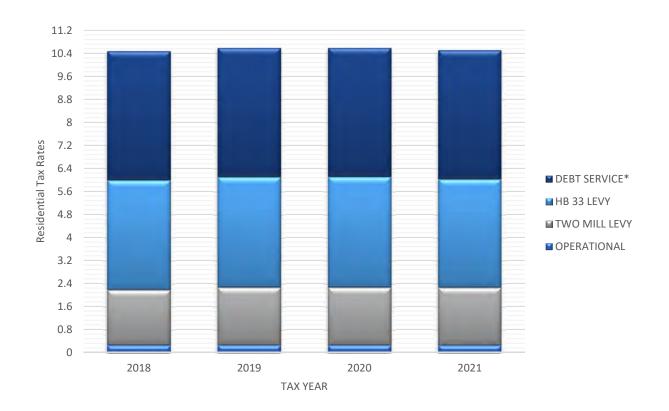
| | | Non- | Centrally | Total Assessed | |
|------------|----------------------|-------------------|-------------------|----------------|-----------|
| Tax Year | Residential | Residential | Assessed | Valuation | \$ Change |
| | | | | | |
| 2016 | 12,007,217,036 | 3,339,542,439 | 502,727,065 | 15,849,486,540 | 3.09% |
| 2017 | 12,529,082,860 | 3,347,357,779 | 512,394,090 | 16,388,834,729 | 3.40% |
| 2018 | 13,060,392,537 | 3,354,287,213 | 475,352,283 | 16,890,032,033 | 3.06% |
| 2019 | 13,569,738,615 | 3,367,904,682 | 538,871,530 | 17,476,514,827 | 3.47% |
| 2020 | 14,030,029,402 | 3,420,490,041 | 535,314,633 | 17,985,834,076 | 2.91% |
| 2021 | 14,779,240,567 | 3,381,015,882 | 569,856,282 | 18,730,112,731 | 4.14% |
| | | | | | |
| | | | | | |
| 5-year Ave | erage Annual Gro | wth 3.4% | | | |
| 10-year Av | erage Annual Gro | owth 2.45% | | | |
| Source: Be | rnalillo County & Sa | andoval Acounty A | ssessor's Office | | |
| | | | | | |
| 20,000,000 | ,000 | | | 4.50% | |
| 18,000,000 | ,000 | | | 4.00% | |
| 16,000,000 | ,000 | | | 3.50% | |
| 14,000,000 | ,000 | | | 3.00% | |
| 12,000,000 | ,000 | | | 2.50% | |
| 10,000,000 | ,000 | | | | |
| 8,000,000 | ,000 | | | 2.00% | |
| 6,000,000 | ,000 | | | 1.50% | |
| 4,000,000 | ,000 | | | 1.00% | |
| 2,000,000 | ,000 | | | 0.50% | |
| | _ | | | 0.00% | |
| | 2016 | 2017 2018 | 2019 2020 | 2021 | |
| F | Residential No | n-Residential | Centrally Assesse | d ——\$ Change | |
| | | | | | |
| | | | | | |

History of Tax Rates

| | | OPERATIONAL | | TWO MI | TWO MILL LEVY | | LEVY | DEBT SERVICE* | | TO | TAL | |
|----------|----|-------------|-------------|-------------|---------------|-------------|-------------|---------------|---------|------------|-------------|-------------|
| | | | Non- | | Non- | | Non- | | EdTech | Total Debt | | Non- |
| Tax Year | Re | sidential | Residential | Residential | Residential | Residential | Residential | GO Bonds | Notes | Service | Residential | Residential |
| 2021 | \$ | 0.264 | \$ 0.500 | \$ 2.000 | \$ 2.000 | \$ 3.761 | \$ 4.344 | \$ 4.480 | \$0.000 | \$4.480 | \$10.505 | \$11.324 |
| 2020 | | 0.270 | 0.500 | 2.000 | 2.000 | 3.838 | 4.344 | 4.284 | 0.196 | 4.480 | 10.588 | 11.324 |
| 2019 | | 0.269 | 0.500 | 2.000 | 2.000 | 3.835 | 4.344 | 4.262 | 0.222 | 4.484 | 10.588 | 11.328 |
| 2018 | | 0.267 | 0.500 | 1.921 | 2.000 | 3.800 | 4.344 | 4.118 | 0.367 | 4.485 | 10.473 | 11.329 |

^{*}Debt service tax rate is the same for residential and non-residential property

Source: New Mexico Dept of Finance & Administration



Major Taxpayers

| TAXPAYER | BUSINESS | | 2021 AV | % of Total AV |
|---|---------------------|----|----------------|------------------|
| Dublic Comics Co. of New Maries | | • | 220 200 770 00 | 4.070/ |
| Public Service Co. of New Mexico | Electric Utility | \$ | 238,280,776.00 | 1.27% |
| Gas Company of New Mexico | Gas Utiilty | | 49,290,328.00 | 0.26% |
| Comcast | Cable Provider | | 34,806,690.00 | 0.19% |
| Qwest Communications | Telecommunications | | 26,467,088.00 | 0.14% |
| Presbterian Healthcare | Healthcare | | 26,237,361.00 | 0.14% |
| Northland AltezzA IIc | Property Management | | 19,925,870.00 | 0.11% |
| Lovelace Medical Center & Rehab LLC | healthcare | | 19,762,724.00 | 0.11% |
| Markets Wholly Owned by Costco | Marktes | | 19,670,243.00 | 0.11% |
| Coronado Center LLC | Shopping Mall | | 17,947,095.00 | 0.10% |
| Winrock ParnersLLC | Development | | 17,484,318.00 | 0.09% |
| Top Ten Centrally and Locally Assess | ed Values | \$ | 469,872,493.00 | 2.51% |
| Source: Bernalillo County Assessor's Office | | | | |











Tax Collections

| Bernalillo County | | | | | | | | | |
|-------------------|----------------|--------------------------------------|-----------------------------|--|---|---|--|--|--|
| Tax Year | Fiscal Year | Net Taxes Charged to Treasurer | Current Tax Collections (1) | Current Collections as a % of Net Levied | Current/ Delinquent Tax Collections (2) | Current/Delinquent Collections as a % of Net Levied | | | |
| 2020 | 20/21 | \$757,290,609 | \$734,177,877 | 96.95% | \$734,177,887 | 96.95% | | | |
| 2019 | 19/20 | 735,418,359 | \$712,208,595 | 96.84% | \$726,916,249 | 98.84% | | | |
| 2018 | 18/19 | 711,281,421 | 689,522,592 | 96.94% | 707,791,288 | 99.51% | | | |
| 2017 | 17/18 | 685,398,947 | 667,754,934 | 97.43% | 683,098,062 | 99.66% | | | |
| 2016 | 16/17 | 663,107,919 | 642,661,947 | 96.92% | 661,559,977 | 99.77% | | | |

¹⁾ Current collections through June 30 of each year.

Source: Bernalillo County Treasurer's Office.

| Sandoval County | | | | | | |
|-----------------|-----------|---------------|--------------------|------------------|-----------------------|--------------------|
| | Net Taxes | | | Current | Current/ | Current/Delinquent |
| Tax | Fiscal | Charged to | Current Tax | Collections as a | Delinquent Tax | Collections as a |
| Year | Year | Treasurer | Collections (1) | % of Net Levied | Collections (2) | % of Net Levied |
| 2020 | 20/21 | \$134,874,364 | \$129,969,551 | 96.36% | \$129,969,551 | 96.36% |
| 2019 | 19/20 | \$131,764,095 | \$127,693,224 | 96.91% | \$130,168,606 | 98.79% |
| 2018 | 18/19 | 119,987,465 | 116,428,185 | 97.03% | 119,134,636 | 99.29% |
| 2017 | 17/18 | 114,531,876 | 110,892,832 | 96.82% | 113,992,912 | 99.53% |
| 2016 | 16/17 | 124,318,657 | 120,420,512 | 96.86% | 124,026,474 | 99.76% |

¹⁾ Current collections through June 30 of each year.

Source: Sandoval County Treasurer's Office.

²⁾ As of June 30, 2021.

²⁾ As of June 30, 2021.

Debt Management Plan Update

Authorized and Unissued Bonds

- 1) Voters authorized the issuance of up to \$100 million in 2019 and an additional \$200 million in 2021
- 2) \$43 million sold in 2021 leaving \$257 million of voter authorized but unissued bonds
- 3) Remaining 2019 authorization of \$57 million is to be sold in 2022
- 4) After the Series 2022 issuance, the District plans to sell the remaining \$200 million over the next three years

Refunding Opportunities

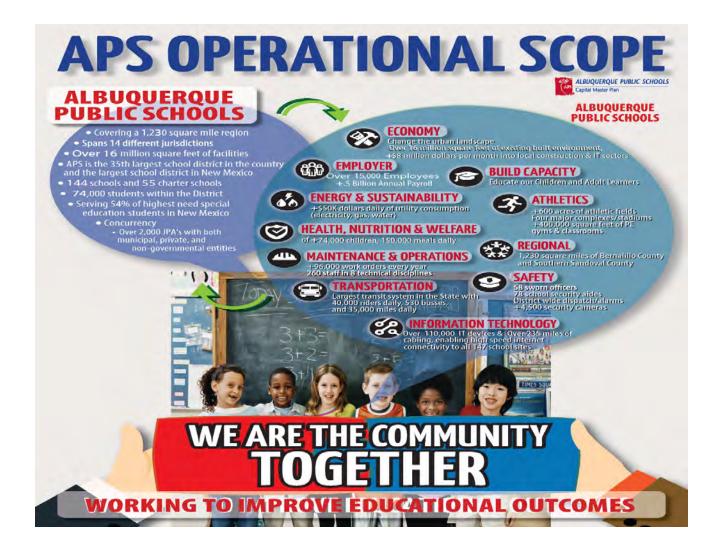
- 1) The Series 2014A Bonds are currently outstanding with an effective interest rate of 4% and are callable August 1, 2023
- 2) Based upon current interest rates, the District can advance refund the 2014A bonds and generate \$1.441 million of present value savings or 3.15%
- 3) Given the significant volatility in interest rates, if 3% present values savings cannot be achieved then the refunding will not be executed

Total Debt Service Requirements

| | Current G/0 | D Bonds Require | ments ⁽¹⁾ | Series 202 | 22A and 2022B B | onds ⁽²⁾ | Total G/0 | O Bonds Require | ments | Principal | |
|-------|---------------|-----------------|----------------------|---------------|-----------------|---------------------|---------------|-----------------|---------------|---------------|------------|
| Year | Principal | Interest | Total | Principal | Interest | Total | Principal | Interest | Total | Outstanding | Cumulative |
| 2022 | \$54,345,000 | \$20,626,269 | \$69,981,475 | \$8,555,000 | \$1,090,567 | \$9,645,567 | \$62,900,000 | \$21,716,836 | \$84,616,836 | \$62,900,000 | 11.41% |
| 2023 | 52,520,000 | 17,023,100 | 60,400,800 | 3,820,000 | 3,517,185 | 7,337,185 | 56,340,000 | 20,540,285 | 76,880,285 | 56,340,000 | 21.63% |
| 2024 | 42,510,000 | 14,809,109 | 53,770,550 | 10,825,000 | 3,344,464 | 14,169,464 | 53,335,000 | 18,153,573 | 71,488,573 | 53,335,000 | 31.31% |
| 2025 | 36,110,000 | 13,075,779 | 48,153,050 | 10,685,000 | 3,045,116 | 13,730,116 | 46,795,000 | 16,120,895 | 62,915,895 | 46,795,000 | 39.80% |
| 2026 | 38,535,000 | 11,416,173 | 51,166,550 | 10,555,000 | 2,731,165 | 13,286,165 | 49,090,000 | 14,147,338 | 63,237,338 | 49,090,000 | 48.70% |
| 2027 | 38,590,000 | 9,720,715 | 49,879,050 | 11,430,000 | 2,407,619 | 13,837,619 | 50,020,000 | 12,128,334 | 62,148,334 | 50,020,000 | 57.78% |
| 2028 | 35,775,000 | 7,996,364 | 49,270,050 | 11,635,000 | 2,048,557 | 13,683,557 | 47,410,000 | 10,044,921 | 57,454,921 | 47,410,000 | 66.38% |
| 2029 | 35,560,000 | 6,542,972 | 42,846,500 | 11,505,000 | 1,680,739 | 13,185,739 | 47,065,000 | 8,223,711 | 55,288,711 | 47,065,000 | 74.92% |
| 2030 | 29,800,000 | 5,077,500 | 41,286,500 | 3,275,000 | 1,303,750 | 4,578,750 | 33,075,000 | 6,381,250 | 39,456,250 | 33,075,000 | 80.92% |
| 2031 | 16,700,000 | 3,738,500 | 31,601,500 | 3,275,000 | 1,140,000 | 4,415,000 | 19,975,000 | 4,878,500 | 24,853,500 | 19,975,000 | 84.54% |
| 2032 | 16,700,000 | 2,929,500 | 17,266,500 | 3,275,000 | 976,250 | 4,251,250 | 19,975,000 | 3,905,750 | 23,880,750 | 19,975,000 | 88.16% |
| 2033 | 16,600,000 | 2,120,500 | 16,561,500 | 3,275,000 | 812,500 | 4,087,500 | 19,875,000 | 2,933,000 | 22,808,000 | 19,875,000 | 91.77% |
| 2034 | 8,700,000 | 1,421,500 | 15,756,500 | 3,275,000 | 648,750 | 3,923,750 | 11,975,000 | 2,070,250 | 14,045,250 | 11,975,000 | 93.94% |
| 2035 | 8,700,000 | 1,038,500 | 7,235,500 | 3,275,000 | 485,000 | 3,760,000 | 11,975,000 | 1,523,500 | 13,498,500 | 11,975,000 | 96.11% |
| 2036 | 8,700,000 | 629,500 | 6,930,500 | 3,275,000 | 321,250 | 3,596,250 | 11,975,000 | 950,750 | 12,925,750 | 11,975,000 | 98.29% |
| 2037 | 6,300,000 | 220,500 | 6,625,500 | 3,150,000 | 157,500 | 3,307,500 | 9,450,000 | 378,000 | 9,828,000 | 9,450,000 | 100.00% |
| Total | \$446,145,000 | \$118,386,480 | \$568,732,025 | \$105,085,000 | \$25,710,412 | \$130,795,412 | \$551,230,000 | \$144,096,893 | \$695,326,893 | \$551,230,000 | |

¹⁾ Does not include refunded bonds

²⁾ Preliminary, subject to change



The City of Albuquerque is located in one of the most picturesque and diverse areas on the Rio Grande River in the north central part of New Mexico. This high desert city is the state's largest metropolitan center with roughly one half-million residents, claiming one quarter of the population of the entire state.

The Albuquerque Public School district encompasses roughly 1,230 square miles. It includes the city limits of the city of Albuquerque, nearly all of Bernalillo County outside of Albuquerque, and extends into Sandoval County to include the Village of Corrales.

APS is the 35th largest school district in the country and the largest school district in New Mexico with approximately 71,975 Albuquerque Public School students, not including charter school students within the APS geographical boundary.

The enrollment breakdown is as follows:

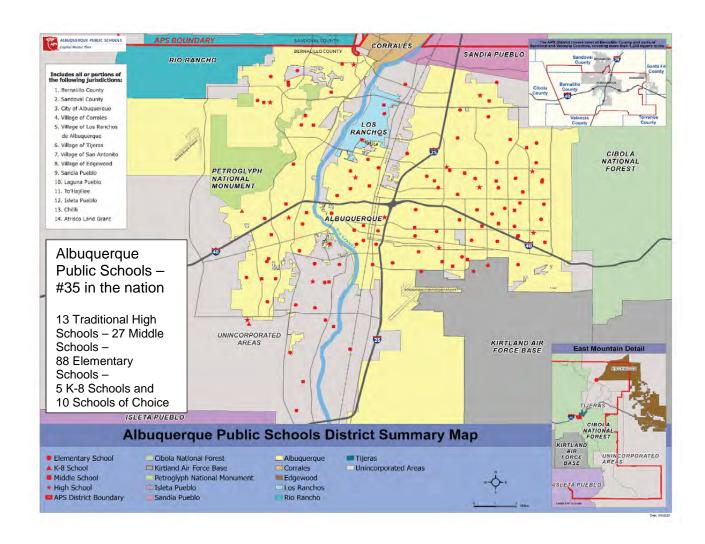
71,975 students (21/22 80-day Enrollment) attending 144 APS school sites

8,980 students attending 31 APS charter schools

The next largest school district in the state is Las Cruces with 24,999 students.

For the 22-23 school year, APS has a total of 144 school sites (88 elementary schools, 27 middle schools, 20 high schools, 2 K-8 schools and 14 schools of choice). In addition, there are 31 APS-authorized charter schools and 23 NMPED authorized charter schools.

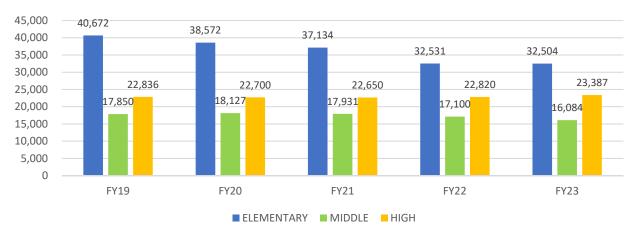
Albuquerque Public Schools Current Map



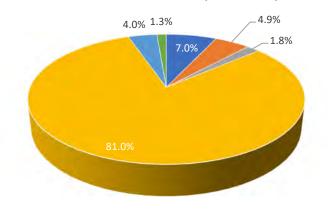
Enrollment Trends

- District enrollment in FY23 decreased by 2.70% from the previous year. The continued drop in enrollment was largely due to the ongoing global pandemic.
- Growth areas (residential) over the next five years are expected to be in the northwest and southwest quadrants, as well as infill (all quadrants but specifically in the central core and established neighborhoods east of the river).
- Residential growth is forecasted to remain modest until the trend reverts to a more traditional pattern with resurgent new home starts in the NW and SW quadrants, respectively.





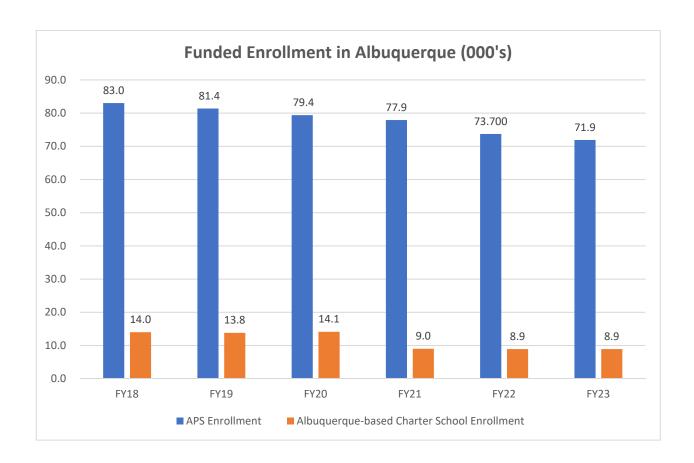
APS Student Enrollment by Ethnicity FY23



American Indian/Alaskan
 Asian
 Black/African American
 Hispanic
 White/Caucasian
 Two or More

Enrollment Projections

Albuquerque Public Schools has not yet recovered enrollment due to the continuing COVID impact and an economic downturn resulting from the shutdown of the nation for almost three (3) years. With our continued efforts to ensure student safety and continuous learning, we are optimistic that the rate of decline will even out at 1%.



Closing the Achievement Gap

- Bilingual and Multi-Cultural Education Programs have been developed in 62 schools for English Language Learners and dual language development.
- 9 Schools have Native Language programs.
- The Advancement Via Individual Determination ("AVID") program is in 54 schools.
 - Avid Elementary instructional strategies reinforce academic behaviors and higher-level thinking at a young age, thereby creating a ripple effect in later grades. AVID Elementary students develop the academic habits they will need to be successful in middle school and high school and whatever path they choose after high school. AVID Elementary students learn about organization, communication, and self-advocacy.
 - AVID Secondary provides an elective class where students receive the additional academic, social, and emotional support that will help them succeed in their school's most rigorous courses. This class is designed for motivated students who are often the first in their families to attend college and are from groups traditionally underrepresented in higher education.
- Currently 29 schools on an extended year plan (ELTP) which requires 10 extra instructional days, with 21 of those being TOPS schools which require 1 extra hour per day for student instruction. Extended Day Academic Program (EDAP)
- The number of Community Schools has increased to 56.
- 2,454 students enrolled in dual credit programs / classes.
- In 2021-2022, 1,287 students earned a bilingual seal through course work and a demonstration of portfolio in addition to their writing and language examinations.
- Federal funds are being used for pilot programs in instructional strategies:
 - 8 schools will study grading practices in an effort to stop practices that limit students based on background
 - 35 schools have developed teacher collaboration teams that will study and implement innovative teaching strategies. The pilot provides them with the collaboration time.
 - 20 schools are implementing high-dosage tutoring programs to accelerate learning
- Summer Learning Programs enrollment increased from 720 to 1,103 from 2020 to 2021 for middle school students designed to address learning loss or gaps.

- CTE Based Learning
- Work-Based Learning activities were either added or restarted as follows:
- Internship The APS Internship Program is currently being developed to launch Fall 2023. In the meantime, we have 8 applicants for UNM nursing internships through Future Focused Education starting January 27, 2023.
- Job Shadowing CTE is bringing back job shadowing to City Center on February 7, 2023. There are eight sessions planned for school year FY24.
- Apprenticeships The Apprenticeship Council is sponsoring a Trades event with upward of 80 companies on 3/28/2023.
- Near-Peer Tutoring Program
 - Launched in August 2022. For Fall 2022 semester, 37 tutors tutored almost 100 tutees while being paid \$12/hour for a total of 381.5 hours totaling \$5,220.
 Spring semester 2023, we should have 57 tutors tutoring weekly.



Holly Steen, Freshman, Eldorado High School

Academic Achievements

INNOVATIONAL PROGRAMING

Currently, 18 schools APS schools have innovative programming to offer different options for students. For example:

- Sandia High School offers IB curriculum
- College & Career High School offers graduates both a high school diploma and an Associates degree housed at Central New Mexico Community College (CNM)
- eCademy added a K-8 online program to serve elementary and middle school students in addition to the high school level
- BlendED offers hybrid online and face-to-face project-based learning experiences and doubled in enrollment
- Career Enrichment Center High School offers increased Career Technology pathways with industry acceptable certification for work readiness
- 5 focused STEM Pathways to accelerate academic programming

Additionally, this year APS added a Teacher Support Specialists for Computer Science and a Teacher Support Specialist for School Gardens Teacher support specialist to expand both programs in the district.

COMPUTER SCIENCE

Over 1300 students are enrolled in computer science courses across the district in 6-12. All APS comprehensive high schools now have at least one computer science course, and 66% have at least 2 which exceeds the state computer science initiative mandate for 2022. 50% of APS middle schools also have at least one computer science course.

The computer science/technology program of study will add 6 new computer science courses to the pathway next year. Middle school will add Introduction to Computer Science and Art and Computer Science. High schools will add: Advanced Programming, Art and Computer Science, Cybersecurity 1 and Cybersecurity 2.

All APS comprehensive high schools now have at least one computer science course, and 66% have at least 2 which exceeds the state computer science initiative mandate for 2022. 50% of APS middle schools also have at least one computer science course.

In the Summer of 2022, over 100 middle school students participated in the Summer STEAM Experience with 550 students planned to participate in 2023.

<u>OUTDOOR LEARNING-</u> OE is a fluid, flexible pedagogical and curricular resource approach that exists on a continuum ranging from substitution, enhancement, replacement, and integration and can occur on-campus; locally off-campus, and further off-campus field experiences.

School Gardens

There are approximately 75 fully functioning school gardens. Additionally, 10 sites are reestablishing their school gardens and 3 new school gardens are being constructed with the support of the School Gardens Resource Teacher.

The addition of this position to the C&I team is allowing a stronger connection between school gardens and student learning. Community partnerships are growing, including Urban Ag, City of Albuquerque Sustainability Department, the City Greenhouse and Bernalillo County Open Space Division. All of these are supporting school gardens by providing learning opportunities, tools and materials such as air quality monitors and providing guest speakers for classes.

Ecology Field Experience

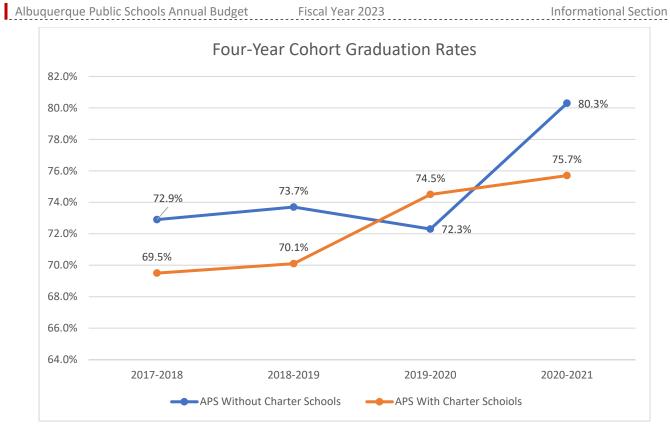
APS partnered with state's natural history museum in the '90s to provide staffing and facility support. Currently this joint effort provides every 5th grade class an ecology field experience at the <u>Sandia Mountain Natural History Center (SMNHC)</u> at no cost to families or school budgets.

R.I.O. Program (The River is Ours)

<u>Albuquerque Bernalillo County Water Utility Authority</u> offers an outdoor hands-on field experience for 4th grade students which is focused on the Rio Grande's ecological, cultural, & historical connections

LPWS Field Experience

In its first year, the Los Padillas Wildlife Sanctuary Outdoor Learning Signature Field Experience Program *Community, Place and Habitat* will serve all 3rd grade students in 2023. This interdisciplinary program supports students in deepening their understanding of Science, Social Studies and Social Emotional Learning through culturally and linguistically responsive activities.





Capital Master Plan Financial Management Plan Principles

- Keep all promises to tax payers
- Complete all projects in the previous (2017-22) Strategy & commence projects in the new (2023-28) strategy by doing the following:
 - Prioritize implementation schedule
 - Use state funding (matching) when available
 - Use federal funding when available
 - Accelerate projects whenever revenue outlook improves
- Financial checks and balances
- Align Capital Master Plan priorities to reflect, leverage and facilitate the following;
 - The operational funding formula and available district recurring resources
 - District instructional priorities and goals
 - Increase student enrollment all under the umbrella of maintaining a sustainable, high quality education
 - Align Capital Master Plan to District Strategic Academic Pillars

The Capital Master Plan Department develops preliminary student enrollment projections for each school. Preliminary projections are developed in November prior to the target year for the State of New Mexico, Public Education Department. These projections are utilized by the State Legislature to determine if additional funding through the State Equalization Guarantee Formula (SEG) will be needed for student growth.

Enrollment projections are primarily utilized by the district to determine when new facilities may be required and subsequently funded within the Capital Master Plan. APS does not use incremental methods to predict which and how many students will show up to any of their 144 existing schools.

The 144 existing schools are broken down into the following levels:

- 21 High Schools* (13 Traditional & 8 Magnet/Schools of Choice)
- 6 K-8 Schools* (3 Traditional & 3 Magnet/Schools of Choice)
- 27 Middle Schools (All Traditional)
- 85 Elementary Schools* (84 Traditional & 1 Magnet/School of Choice)

APS Capital Master Plan Background

The Capital Master Plan guides expenditure of all Capital resources of the district.

Since the adoption of the Capital Master Plan in 1990, APS voters have approved over \$5 billion for capital improvement, educational facility construction/renovation, instructional equipment (Art-Music/Science/Physical Education/Career Technical Education) Educational Technology, Security Hardware and school maintenance throughout the district.

All improvements have been done mostly using multiple local revenue sources including School General Obligation Bonds (GO) and Local Mill Levies (HB33 and SB9).

Since 2019, local funding (property taxes) has represented 93.5% of total capital expenditures.

GO (15-year maturity require tax payer approval on a 4-year cycle)

- Debt Financing based on the district's credit rating, financial viability, and bonding capacity.
- This revenue source is primarily used for major construction and other major longterm capital purchases.

Mill Levies (require tax payer approval on 6-year cycle)

- 'Pay as you go" direct property taxes that are levied on all commercial and residential property within the APS District
- This revenue source is used for construction, instructional equipment (art-Music/Science/Physical Education/Career Technical Education), Educational Technology/Infrastructure and school maintenance.

Since 1990, state and federal funding has represented 6.5% of total capital expenditures.

Capital Master Plan (CMP) Strategies & Elections

APS CMP has completed a new full district assessment for the 2023 – 28 strategy that began with the November 2021 school Bond/Mill levy election.

The Total local Tax payer approved revenue for this strategy is currently over \$920 million beginning in 2019, up until 2028

The new strategy focuses on renewing existing facilities and infrastructure. There continues to be great emphasis on educational technology (hardware/software/infrastructure) as a component (\$138 million) of the CMP.

All the projects/initiatives are funded with taxpayer supported general obligation bonds and mill levies. Funding acquired over two voter approved elections, by district taxpayers in the elections/revenue amounts below.

- General Obligation Bond election 2019 (Passed November 2019 by a 69% majority)
 - Total authorization size is \$100 million
- SB-9 2-Mill Levy election 2019* (Passed November 2019 by a 63% majority)
 - Total six-year authorization is expected to generate \$190 million over 6 years
 - *Made up for earlier failed proposed tax increase special 2-Mill/HB Mill election in February 2019
- General Obligation Bond election 2021 (<u>Passed February 2021 by a 69% majority</u>)
 - Total authorization size is \$200 million
- HB33 Mill levy election 2021 (Passed February 2021 by a 52% majority)
 - Total six-year authorization is expected to generate \$430 million over six years.

Capital Master Plan & Elections

Highlights for the current phase of this Capital Strategy include:

- \$465.5 million Continuation of renovation and replacement of schools that are 50 years or older
- \$138 million for Instructional Technology
- \$89.3 million directly to recurring maintenance
- \$98.6 million flowing directly to both District and State-approved charter schools
- \$12 million for School security
- \$11.4 million for ADA compliance
- \$23 million for Heating Ventilation and Cooling (HVAC) & Roofing

Newly Completed Facilities:

2022 Projects

- Navajo ES Early Childhood Wing & Classroom Block Built at a total cost of \$11.5 million and completed in 2022.
- Lavaland ES Administrative, Gymnasium, Library, Cafeteria, and Art/Music Classrooms – Built at a total cost of \$13.7 million and completed in 2022.
- Rio Grande HS Physical Education & Title IX Wing Upgrade Built at a total cost of \$24.87 million and completed in 2022.
- Career Enrichment Center & Early College Academy Second Story Classroom Addition – Built at a total cost of \$12.3 million and completed in 2022.
- Dr. J Patrick Garcia Student Transportation Center for 350 Buses & Repair/Fueling Facilities - \$11.02 million and completed in 2022.

2023 Projects

- Ruben Hendrickson Student Transportation Center for 200 Buses & Repair/Fueling Facilities - \$19.39 million and completed in 2023.
- Janet Kahn School of Integrated Arts K-8 Total School Rebuild Built at a total cost of \$40.57 million in 2023.
- Jackson MS Two-Story Classroom Block Built at a total cost of \$21.78 million and completed in 2023.

Educational Information Technology

- APS has dedicated \$138 million on Educational Informational Technology (IT).
- In 2020, the district achieved 1:1 device to student ration with take-home devices for all Teachers and students
- Around \$11 million is expended annually for classroom IT device/computer refresh
- APS IT leveraged federal E-rate funding to install dark fiber district-wide. This not only enhances connectivity/speeds saves the district over \$4 million annually in recurrent connectivity fees

Other Educational Equipment

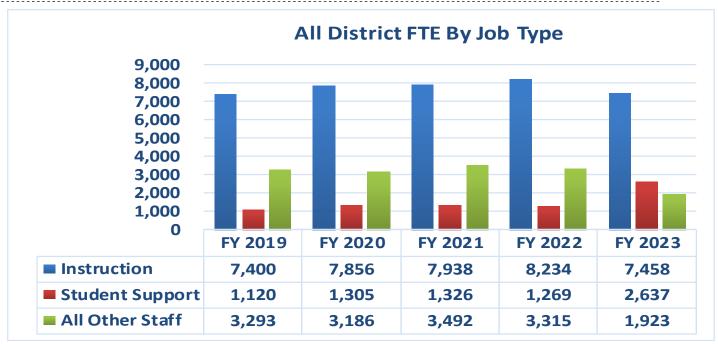
- Classroom Furniture Replacement \$6 million for school furniture replacement
- Classroom Music & Fine Arts Equipment
 — \$7.3 million includes musical instruments & fine arts equipment
- School Physical Education Equipment \$4.8 million
- School Science & Lab Equipment \$1.8 million
- School Career Vocational Equipment (CTE) \$1 million

APS Full-Time Equivalent Employees

| Donition. | Job Class | 2019 | 2020 | 2021 Actual | 2022 | 2023 Actual |
|---|--------------|--------|--------|----------------|--------|----------------|
| Position | | Actual | Actual | | Actual | |
| Superintendent | 1111 | 1.00 | 1.00 | 1.00 | 1.00 | 1.00 |
| Principals | 1112 | 287.56 | 296.95 | 293.32 | 275.15 | 272.75 |
| Administrative Associates | 1113 | 11.00 | 12.00 | 15.69 | 12.00 | 12.00 |
| Administrative Assistants | 1114 | 96.35 | 98.35 | 97.35 | 91.80 | 94.35 |
| Financial Managers | 1115 | 21.00 | 21.00 | 21.00 | 19.00 | 18.00 |
| Coordinators/Specialists | 1211 | 239.05 | 220.86 | 175.36 | 210.49 | 181.44 |
| Library/Media Specialists | 1212 | 105.81 | 106.95 | 108.45 | 111.12 | 108.95 |
| Library/Media Assistants | 1213 | 28.30 | 25.25 | 26.12 | 21.90 | 20.75 |
| Guidance Counselors | 1214 | 361.73 | 366.36 | 378.41 | 404.82 | 378.91 |
| Registered Nurses | 1215 | 130.13 | 140.33 | 132.58 | 133.20 | 131.60 |
| Health Assistants | 1216 | 135.50 | 136.00 | 137.20 | 135.71 | 135.50 |
| Secretary/Clerical/Technical Assistants | 1217 | 788.44 | 777.87 | 764.36 | 732.00 | 675.65 |
| School/Student Support | 1218 | 124.10 | 138.86 | 159.17 | 135.05 | 127.05 |
| Duty Personnel | 1219 | 190.00 | 191.00 | 192.00 | 192.80 | 190.00 |
| Business Office Support | 1220 | 70.50 | 71.45 | 69.15 | 69.15 | 73.15 |
| Diagnosticians | 1311 | 96.00 | 96.00 | 96.00 | 92.75 | 94.45 |
| Speech Therapists | 1312 | 133.40 | 133.40 | 133.40 | 100.00 | 87.30 |
| Occupational Therapists | 1313 | 73.00 | 73.00 | 73.00 | 70.01 | 59.75 |
| Physical Therapists | 1314 | 33.40 | 33.40 | 33.40 | 25.00 | 22.00 |
| Psychologists | 1315 | 30.10 | 22.10 | 21.10 | 18.00 | 14.00 |
| Audiologists | 1316 | 12.00 | 12.00 | 12.00 | 7.50 | 4.20 |
| Interpreters | 1317 | 21.00 | 21.00 | 21.00 | 22.00 | 20.80 |
| Orientation/Mobility Specialist | 1318 | 2.00 | 2.00 | 2.00 | 2.00 | 2.00 |
| Bus Assistants | 1319 | 31.13 | 37.52 | 37.52 | 37.52 | 37.52 |

APS Full-Time Equivalent Employees

| | Job | 2019 | 2020 | 2021 | 2022 | 2023 |
|--|-------|----------|----------|----------|----------|----------|
| Position | Class | Actual | Actual | Actual | Actual | Actual |
| General Education Teachers | 1411 | 3,764.40 | 3,958.94 | 3,982.50 | 4,124.15 | 3,656.48 |
| Special Education Teachers | 1412 | 1,258.00 | 1,337.65 | 1,342.29 | 1,468.10 | 1,348.05 |
| Early Childhood Education Teachers | 1413 | 329.50 | 337.50 | 326.00 | 290.70 | 298.00 |
| Pre-Kindergarten Teachers | 1414 | 39.00 | 67.90 | 64.10 | 78.82 | 72.90 |
| Vocational Education Teachers | 1415 | 69.01 | 72.09 | 61.09 | 71.39 | 71.09 |
| Bilingual Teachers | 1416 | 189.93 | 88.02 | 84.76 | 72.30 | 66.81 |
| Special Education Gifted Teachers | 1422 | 239.50 | 239.50 | 239.50 | 242.20 | 179.10 |
| Data Processing/Information Technology | 1511 | 116.00 | 115.00 | 106.00 | 108.00 | 119.50 |
| Food Services Substitutes | 1611 | 0.00 | 0.00 | 0.00 | 0.00 | 0.00 |
| Maintenance | 1614 | 316.00 | 279.00 | 261.00 | 259.00 | 257.00 |
| Custodians | 1615 | 618.50 | 649.00 | 650.00 | 620.98 | 633.50 |
| Warehouse/Delivery | 1616 | 41.00 | 42.00 | 40.00 | 39.00 | 39.00 |
| Food Service | 1617 | 534.00 | 534.00 | 534.00 | 475.00 | 475.00 |
| Athletic Trainers | 1618 | 28.00 | 30.00 | 33.20 | 35.40 | 34.70 |
| Summer School/After School | 1621 | 0.00 | 0.10 | 0.00 | 0.00 | 15.00 |
| Bus Drivers | 1622 | 177.21 | 177.21 | 225.00 | 207.15 | 207.15 |
| Activities Directors | 1624 | 15.70 | 16.20 | 16.10 | 16.10 | 16.10 |
| General Education Assistants | 1711 | 250.99 | 289.67 | 232.24 | 316.80 | 203.71 |
| Special Education Assistants | 1712 | 1,035.00 | 1,193.50 | 1,192.50 | 1,260.50 | 1,244.50 |
| Early Childhood Education Assistants | 1713 | 322.90 | 318.00 | 295.25 | 263.50 | 242.50 |
| Pre-Kindergarten Educational Assistant | 1714 | 36.00 | 65.50 | 68.50 | 78.00 | 75.00 |





Rylee Kurowshi, Senior, Eldorado High School



Table of Contents

| FISCAL YEAR 2023 LOCATION SUMMARIES | |
|--|-----|
| FISCAL YEAR 2023 SCHOOL BUDGET SUMMARIES | |
| LEARNING ZONE: 1 | |
| Elementary Schools | |
| Middle Schools | |
| High Schools | |
| Schools of Choice | |
| LEARNING ZONE: 2 | |
| Elementary Schools | |
| К-8 | |
| Middle Schools | |
| High Schools | |
| Schools of Choice | |
| LEARNING ZONE: 3 | |
| Elementary Schools | |
| Middle Schools | |
| High Schools | |
| Schools of Choice | |
| LEARNING ZONE: 4 | |
| Elementary Schools | |
| Middle Schools | |
| High Schools | |
| Schools of Choice | |
| FISCAL YEAR 2023 DEPARTMENT BUDGET SUMMARIES | |
| DISTRICT SUPPORT | |
| SCHOOL SUPPORT | |
| OPERATIONS SUPPORT | |
| CATEGORICAL | |
| ···· | |
| | 950 |

Artwork included: Ashley Nolan, Senior, Valley High School Arabella Rivera, Freshman, Volcano Vista High School

Fiscal Year 2023 School Budget Summaries

Learning Zone: 1

Associate Superintendent . - Learning Zone 1

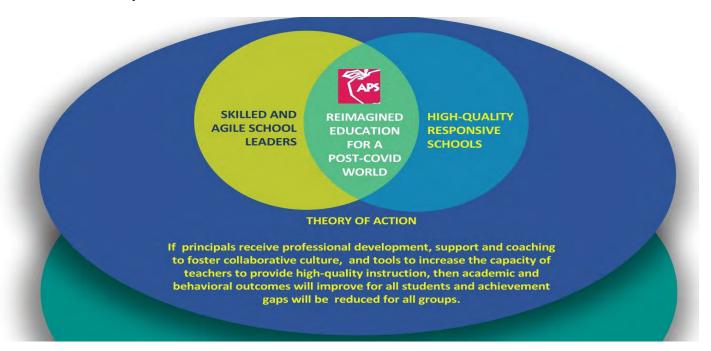


6400 Uptown Blvd NE, Suite 600 East Albuquerque, NM 87110 **Leadership:** Gene Saavedra

Phone: (505) 880-2589

A vertical approach to education. Learning Zone #1 includes Albuquerque, Highland and Manzano high schools and their feeder schools

Zone 2022/2023 Theory of Action



The Zone 1 Core Values:

- Trust
- Collaboration
- Student and Family Supports
- Achievement for ALL- To and Through the Bar

Goal: 100 percent growth in every student and every school

Zone 1 in alignment with the other zones in using the Theory of Action for the 22/23 school year to speed up the leadership capacity of our school leaders so that they can respond to our post-COVID learners and support classroom teachers.

This year we will measure the effectiveness of our principals by improved state testing NMASSA score proficiency, we will also use the school performance framework and the Data review (Scorecard) to monitor progress and growth over the course of the school year. Each principal will receive individualized coaching throughout the course of the year that will also summarize growth over the year.



Learning Zone 1- What we do

Trust

Student and Family Supports

Collaboration

Achievement for ALL

Goal: 100 percent growth- every student, every teacher, every school

Zone 1 Budget: Salaries and Non-Salary Accounts \$437,999

The non-salary accounts will be used to support work in the zone including *additional* principal professional development, my own professional development and general supplies and materials. We support our principals with our Theory of Action and our Zone focus making sure each student is meeting their full potential, In Every School Every Day in Every Classroom.

Elementary Schools

A. Montoya Elementary School

Location Number 321

Address: 24 Public School Road

Tijeras, NM 87059

Principal: Dorreen Trotz
Phone: (505) 281-0880
Web Address: amontoya.aps.edu

Enrollment: 387

Home of the Mountain Lions - "Together We Make A Difference"



| Fiscal Year 2023 | Operational FTE | Operational BUDGET | Grants FTE | Grants BUDGET | Capital BUDGET | Total FTE | | Total Budget |
|------------------------------------|--------------------|-----------------------|---------------|------------------|-------------------|--------------|----|-----------------|
| Personnel | | BODGET | 1112 | BODGET | BODGET | | | Buuget |
| | 05.00 | Ф 4 Б 00 040 | 0.00 | C 404440 | | 00.00 | Φ. | 4 750 750 |
| Teacher | 25.30 | \$ 1,568,616 | 2.92 | \$ 184,143 | - | 28.22 | \$ | 1,752,759 |
| Educational Assistant | 7.00 | 130,065 | 3.00 | 49,302 | - | 10.00 | \$ | 179,367 |
| Library | 1.00 | 67,050 | - | - | - | 1.00 | \$ | 67,050 |
| Principal / Assistant Principal | 1.00 | 103,882 | - | - | - | 1.00 | \$ | 103,882 |
| Secretarial / Clerical / Technical | 2.00 | 55,927 | - | - | - | 2.00 | \$ | 55,927 |
| Custodian | 3.50 | 107,520 | - | - | - | 3.50 | \$ | 107,520 |
| Other | 2.50 | 120,309 | 0.50 | 12,653 | - | 3.00 | \$ | 132,962 |
| Benefits | | 827,515 | | 95,782 | - | | \$ | 923,297 |
| Personnel Total | 42.30 | \$ 2,980,884 | 6.42 | \$ 341,880 | - | 48.72 | \$ | 3,322,764 |
| Non-Personnel | | | | | | | | |
| Supplies & Materials | | \$ 11,900 | | \$ 1,594 | - | | \$ | 13,494 |
| Other | | 8,276 | | 749 | - | | \$ | 9,025 |
| Professional Development | | 500 | | - | - | | \$ | 500 |
| Purchased Services | | 1,000 | | - | - | | \$ | 1,000 |
| Textbooks | | 3,710 | | 375 | - | | \$ | 4,085 |
| Equipment/Furniture/Vehicles | | 1,023 | | - | 13,971 | | \$ | 14,994 |
| Computers | | 5,756 | | - | - | | \$ | 5,756 |
| Software | | - | | - | - | | \$ | - |
| Non Personnel Total | | \$ 32,165 | | \$ 2,718 | \$ 13,971 | | \$ | 48,854 |
| Grand Total | 42.30 | \$ 3,013,049 | 6.42 | \$ 344,598 | 13,971 | 48.72 | \$ | 3,371,618 |

Apache Elementary School

214 **Location Number**

Address:

12800 Copper Street, NE Albuquerque, NM 87123 Michelle Waldrop (505) 292-7735 Principal: Phone: Web Address: apache.aps.edu

Enrollment: 280

Home of the Coyotes



| Fiscal Year 2023 | Operational | Operational | Grants | Grants | Capital | Total | Total |
|------------------------------------|-------------|--------------|--------|------------|-----------|-------|-----------------|
| 110001 1001 2020 | FTE | BUDGET | FTE | BUDGET | BUDGET | FTE | Budget |
| Personnel | | | | | | | |
| Teacher | 21.58 | \$ 1,312,509 | 3.02 | \$ 184,274 | - | 24.60 | \$ 1,496,783 |
| Educational Assistant | 7.50 | 130,065 | 1.00 | 28,005 | - | 8.50 | \$ 158,070 |
| Library | 1.00 | 19,031 | - | - | - | 1.00 | \$ 19,031 |
| Principal / Assistant Principal | 1.00 | 103,882 | - | - | - | 1.00 | \$ 103,882 |
| Secretarial / Clerical / Technical | 2.00 | 54,927 | - | - | - | 2.00 | \$ 54,927 |
| Custodian | 3.00 | 92,160 | - | - | - | 3.00 | \$ 92,160 |
| Other | 2.50 | 113,509 | 0.50 | 10,251 | - | 3.00 | \$ 123,760 |
| Benefits | | 701,957 | | 88,997 | - | - | \$ 790,954 |
| Personnel Total | 38.58 | \$ 2,528,040 | 4.77 | \$ 311,527 | \$ - | 43.35 | \$ 2,839,567 |
| Non-Personnel | | | | | | | |
| Supplies & Materials | | \$ 10,897 | | 4,000 | - | | \$ 14,897 |
| Other | | - | | 1,814 | - | | \$ 1,814 |
| Professional Development | | - | | 15,318 | - | | \$ 15,318 |
| Purchased Services | | 800 | | - | - | | \$ 800 |
| Textbooks | | 3,000 | | 5,000 | - | | \$ 8,000 |
| Equipment/Furniture/Vehicles | | 5,401 | | - | 43,559 | | \$ 48,960 |
| Computers | | 2,000 | | - | - | | \$ 2,000 |
| Software | | 1,800 | | 12,000 | - | | \$ 13,800 |
| Maintenance & Construction | | - | | - | - | | \$ - |
| Non Personnel Total | | \$23,898 | | \$ 38,132 | \$ 43,559 | | \$ 105,589 |
| Grand Total | 38.58 | \$ 2,551,938 | 4.77 | \$ 349,659 | \$ 43,559 | 43.35 | \$ 2,945,156 |

Bandelier Elementary School

Location Number 222

Address:

3309 Pershing Ave, SE Albuquerque, NM 87108 Annete McCoy (505) 255-8744 bandelier.aps.edu Principal: Phone: Web Address:

Enrollment: 441

Home of the Banda Bears - A Magnet School for Liberal Arts



| | 0 | On a math and | 0 | | 0 | | |
|------------------------------------|-------------|---------------|--------|-----------|-----------|-------|-----------------|
| Fiscal Year 2023 | Operational | Operational | Grants | Grants | Capital | Total | Total |
| | FTE | BUDGET | FTE | BUDGET | BUDGET | FTE | Budget |
| Personnel | | | | | | | |
| Teacher | 32.10 | \$ 1,983,324 | - | \$ - | - | 32.10 | \$ 1,983,324 |
| Educational Assistant | 10.50 | 177,657 | 0.50 | 8,272 | - | 11.00 | \$ 185,929 |
| Library | 0.50 | 33,525 | - | - | - | 0.50 | \$ 33,525 |
| Principal / Assistant Principal | 1.00 | 103,882 | - | - | - | 1.00 | \$ 103,882 |
| Secretarial / Clerical / Technical | 3.00 | 73,958 | - | - | - | 3.00 | \$ 73,958 |
| Custodian | 3.50 | 107,520 | - | - | - | 3.50 | \$ 107,520 |
| Other | 2.50 | 107,246 | 0.50 | 30,299 | - | 3.00 | \$ 137,545 |
| Benefits | | 995,262 | | 9,291 | - | - | \$ 1,004,553 |
| Personnel Total | 53.10 | \$ 3,582,374 | 1.00 | \$ 47,862 | - | 54.10 | \$ 3,630,236 |
| Non-Personnel | | | | | | | |
| Supplies & Materials | | 22,785 | | 950 | - | | \$ 23,735 |
| Other | | 11,120 | | - | - | | \$ 11,120 |
| Professional Development | | - | | - | - | | \$ - |
| Purchased Services | | 2,700 | | - | - | | \$ 2,700 |
| Textbooks | | - | | - | - | | \$ - |
| Equipment/Furniture/Vehicles | | - | | - | 29,015 | | \$ 29,015 |
| Computers | | - | | - | - | | \$ - |
| Software | | 1,100 | | - | - | | \$ 1,100 |
| Maintenance & Construction | | - | | - | - | | \$ - |
| Non Personnel Total | | \$ 37,705 | | \$ 950 | \$ 29,015 | | \$ 67,670 |
| Grand Total | 53.10 | \$ 3,620,079 | 1.00 | \$ 48,812 | \$ 29,015 | 54.10 | \$ 3,697,906 |

Chelwood Elementary School

Location Number 236

Address: 12701 Constitution Ave., NE

Albuquerque, NM 87112 Elissa Varney

Principal: Elissa Varney
Phone: (505) 296-5655
Web Address: chelwood.aps.edu

Enrollment: 385

Home of the Cheetahs - "It's a GREAT day for learning!"



| Fiscal Year 2023 | Operational FTE | Operational BUDGET | Grants FTE | Grants BUDGET | Capital BUDGET | Total FTE | Total Budget |
|------------------------------------|--------------------|-----------------------|---------------|------------------|-------------------|--------------|-----------------|
| Personnel | | | | | | | |
| Teacher | 28.10 | \$ 1,709,392 | 2.00 | \$ 128,817 | - | 30.10 | \$ 1,838,209 |
| Educational Assistant | 9.40 | 163,056 | 1.60 | 29,861 | - | 11.00 | \$ 192,917 |
| Library | 0.50 | 33,525 | 0.50 | 29,867 | - | 1.00 | \$ 63,392 |
| Principal / Assistant Principal | 1.00 | 103,882 | - | - | - | 1.00 | \$ 103,882 |
| Secretarial / Clerical / Technical | 2.50 | 64,443 | - | - | - | 2.50 | \$ 64,443 |
| Custodian | 3.50 | 107,520 | - | - | - | 3.50 | \$ 107,520 |
| Other | 3.50 | 127,412 | 0.50 | 25,066 | - | 4.00 | \$ 152,478 |
| Benefits | | 887,930 | | 74,263 | - | - | \$ 962,193 |
| Personnel Total | 48.50 | \$ 3,197,160 | 4.60 | \$ 287,874 | - | 53.10 | \$ 3,485,034 |
| Non-Personnel | | | | | | | |
| Supplies & Materials | | 18,450 | | 2,027 | - | | \$ 20,477 |
| Other | | 5,200 | | 4,069 | - | | \$ 9,269 |
| Professional Development | | 1,500 | | - | - | | \$ 1,500 |
| Purchased Services | | - | | 200 | - | | \$ 200 |
| Textbooks | | - | | - | - | | \$ - |
| Equipment/Furniture/Vehicles | | 75 | | - | 21,591 | | \$ 21,666 |
| Computers | | - | | - | - | | \$ - |
| Software | | - | | 1,700 | - | | \$ 1,700 |
| Maintenance & Construction | | - | | - | - | | \$ - |
| Non Personnel Total | | \$ 25,225 | | \$ 7,996 | \$ 21,591 | | \$ 54,812 |
| Grand Total | 48.50 | \$ 3,222,385 | 4.60 | \$ 295,870 | \$ 21,591 | 53.10 | \$ 3,539,846 |

Collet Park Elementary School

Location Number 240

Address:

2100 Morris Street, NE Albuquerque, NM 87112 Stephani Treadwell (505) 298-3010 Principal: Phone: colletpark.aps.edu 318 Web Address:

Enrollment:

Home of the Roadrunners



| Fiscal Year 2023 | Operational FTE | Operational BUDGET | Grants FTE | Grants BUDGET | Capital BUDGET | Total FTE | Total Budget |
|------------------------------------|--------------------|-----------------------|---------------|------------------|-------------------|--------------|-----------------|
| Personnel | | | | | | | |
| Teacher | 24.60 | \$ 1,487,343 | 3.00 | \$ 209,837 | - | 27.60 | \$ 1,697,180.00 |
| Educational Assistant | 15.00 | 247,461 | 3.00 | 60,417 | - | 18.00 | \$ 307,878.00 |
| Library | 0.50 | 33,525 | - | - | - | 0.50 | \$ 33,525.00 |
| Principal / Assistant Principal | 1.00 | 103,882 | - | - | - | 1.00 | \$ 103,882.00 |
| Secretarial / Clerical / Technical | 2.00 | 54,927 | - | - | - | 2.00 | \$ 54,927.00 |
| Custodian | 3.50 | 107,520 | - | - | - | 3.50 | \$ 107,520.00 |
| Other | 2.50 | 125,905 | 0.25 | 12,533 | - | 2.75 | \$ 138,438.00 |
| Benefits | | 830,645 | | 111,578 | - | | \$ 942,223.00 |
| Personnel Total | 49.10 | \$ 2,991,208 | 6.25 | \$ 394,365 | - | 55.35 | \$ 3,385,573.00 |
| Non-Personnel | | | | | | | |
| Supplies & Materials | | \$ 49,910 | | \$ 26,400 | - | | \$ 76,310.00 |
| Other | | 4,000 | | 2,000 | - | | \$ 6,000.00 |
| Professional Development | | - | | 2,000 | - | | \$ 2,000.00 |
| Purchased Services | | 1,300 | | - | - | | \$ 1,300.00 |
| Textbooks | | 678 | | 500 | - | | \$ 1,178.00 |
| Equipment/Furniture/Vehicles | | 17,620 | | 15,000 | 9,523 | | \$ 42,143.00 |
| Computers | | - | | - | - | | \$ - |
| Software | | 6,100 | | 4,000 | - | | \$ 10,100.00 |
| Maintenance & Construction | | - | | - | - | | \$ - |
| Non Personnel Total | | \$ 79,608 | | \$ 49,900 | \$ 9,523 | | \$ 139,031 |
| Grand Total | 49.10 | \$ 3,070,816 | 6.25 | \$ 444,265 | \$ 9,523 | 55.35 | \$ 3,524,604 |

Coronado Elementary School

Location Number 243 Address: 601 4th St. SW

Albuquerque, NM 87102 Sandra L. Castro

Principal: Sandra L. Castro
Phone: (505) 843-8283
Web Address: coronado.aps.edu

Enrollment: 303

Home of the Honorable Caballeros!



| Fiscal Year 2023 | Operational FTE | Operational BUDGET | Grants FTE | Grants BUDGET | Capital BUDGET | Total FTE | Total Budget |
|------------------------------------|--------------------|-----------------------|---------------|------------------|-------------------|--------------|-----------------|
| Personnel | | | | | | | |
| Teacher | 21.60 | \$ 1,356,203 | - | \$ - | - | 21.60 | \$ 1,356,203 |
| Educational Assistant | 8.00 | 150,581 | 0.50 | 16,264 | - | 8.50 | \$ 166,845 |
| Library | 1.00 | 67,050 | - | - | - | 1.00 | \$ 67,050 |
| Principal / Assistant Principal | 1.00 | 103,882 | - | - | - | 1.00 | \$ 103,882 |
| Secretarial / Clerical / Technical | 3.00 | 73,958 | - | - | - | 3.00 | \$ 73,958 |
| Custodian | 2.50 | 76,800 | - | - | - | 2.50 | \$ 76,800 |
| Other | 2.25 | 112,576 | 0.25 | 10,253 | - | 2.50 | \$ 122,829 |
| Benefits | | 745,048 | | 22,203 | - | | \$ 767,251 |
| Personnel Total | 39.35 | \$ 2,686,098 | 0.75 | \$ 48,720 | - | 40.10 | \$ 2,734,818 |
| Non-Personnel | | | | | | | |
| Supplies & Materials | | \$ 14,910 | | \$ 2,250 | - | | \$ 17,160 |
| Other | | 3,000 | | - | - | | \$ 3,000 |
| Professional Development | | 6,000 | | - | - | | \$ 6,000 |
| Purchased Services | | 5,000 | | - | - | | \$ 5,000 |
| Textbooks | | - | | - | - | | \$ - |
| Equipment/Furniture/Vehicles | | 5,120 | | - | 14,156 | | \$ 19,276 |
| Computers | | - | | - | - | | \$ - |
| Software | | 2,962 | | - | - | | \$ 2,962 |
| Maintenance & Construction | | - | | - | - | | \$ - |
| Non Personnel Total | | \$ 36,992 | | \$ 2,250 | \$ 14,156 | | \$ 53,398 |
| Grand Total | 39.35 | \$ 2,723,090 | 0.75 | \$ 50,970 | \$ 14,156 | 40.10 | \$ 2,788,216 |

Dolores Gonzales Elementary School

Location Number 244

Address: 900 Atlantic Street SW

Albuquerque, NM 87102 Lori Stuit

Principal: Lori Stuit
Phone: (505) 764-2020

Web Address: doloresgonzales.aps.edu

Enrollment: 292

Dolores Gonzáles Tigers - Los Tigres



| \$ 1,605,328 125,307 67,050 103,882 54,927 92,160 113,863 831,623 \$ 2,994,140 | 2.25 - - - - 0.25 5.50 | \$ 179,948 49,183 - - - 12,607 96,438 \$ 338,176 | | 29.10 9.50 1.00 1.00 2.00 3.00 2.50 | \$ \$ \$ \$ \$ \$ \$ \$ | 1,785,276 174,490 67,050 103,882 54,927 92,160 126,470 928,061 3,332,316 |
|--|--|---|----------------------------|---|----------------------------|--|
| 125,307 67,050 103,882 54,927 92,160 113,863 831,623 \$ 2,994,140 | 2.25 - - - - 0.25 5.50 | 49,183 - - - - 12,607 96,438 | - - - - - - | 9.50 1.00 1.00 2.00 3.00 2.50 | \$ \$ \$ \$ \$ | 174,490 67,050 103,882 54,927 92,160 126,470 928,061 |
| 125,307 67,050 103,882 54,927 92,160 113,863 831,623 \$ 2,994,140 | 2.25 - - - - 0.25 5.50 | 49,183 - - - - 12,607 96,438 | - - - - - - | 9.50 1.00 1.00 2.00 3.00 2.50 | \$ \$ \$ \$ \$ | 174,490 67,050 103,882 54,927 92,160 126,470 928,061 |
| 67,050 103,882 54,927 92,160 113,863 831,623 \$ 2,994,140 | - - - 0.25 5.50 | - - - 12,607 96,438 | - - - - - | 1.00 1.00 2.00 3.00 2.50 | \$ \$ \$ \$ \$ | 67,050 103,882 54,927 92,160 126,470 928,061 |
| 103,882 54,927 92,160 113,863 831,623 \$ 2,994,140 | - - 0.25 5.50 | 96,438 | - - - - | 1.00 2.00 3.00 2.50 | \$ \$ \$ \$ | 103,882 54,927 92,160 126,470 928,061 |
| 54,927 92,160 113,863 831,623 \$ 2,994,140 | - 0.25 5.50 | 96,438 | - - - | 2.00 3.00 2.50 | \$ \$ \$ | 54,927 92,160 126,470 928,061 |
| 92,160 113,863 831,623 \$ 2,994,140 | 0.25 5.50 | 96,438 | - - - | 3.00 2.50 - | \$ \$ \$ | 92,160 126,470 928,061 |
| 113,863 831,623 \$ 2,994,140 | 5.50 | 96,438 | - | 2.50 - | \$ | 126,470 928,061 |
| 831,623 \$ 2,994,140 | 5.50 | 96,438 | - | - | \$ | 928,061 |
| \$ 2,994,140 | 5.50 | · | | - 48.10 | - | · |
| | | \$ 338,176 | \$ - | 48.10 | \$ | 3 332 316 |
| | | | | | | 3,002,010 |
| . | | | | | | |
| \$ 10,573 | | \$ 200 | - | | \$ | 10,773 |
| - | | 200 | - | | \$ | 200 |
| - | | 3,200 | - | | \$ | 3,200 |
| | | 809 | - | | \$ | 809 |
| 4,500 | | 1,044 | - | | \$ | 5,544 |
| 320 | | - | 19,700 | | \$ | 20,020 |
| | | - | - | | \$ | - |
| 3,300 | | - | - | | | 3,300 |
| | | - | - | | \$ | - |
| Φ 40.000 | | \$ 5,453 | \$ 19,700 | | \$ | 43,846 |
| \$ 18,693 | | \$ 3/3 620 | \$ 10.700 | 48 10 | \$ | 3,376,162 |
| | \$ 18,693 | | \$ 18,693 \$ 5,453 | \$ 18,693 \$ 5,453 \$ 19,700 | | \$ 18,693 \$ 5,453 \$ 19,700 \$ |

East San Jose Elementary School

Location Number 252

Address: 415 Thaxton Avenue, SE

Albuquerque, NM 87102 Eder Ortiz

Principal: Eder Ortiz
Phone: (505) 764-2005
Web Address: eastsanjose.aps.edu

Enrollment: 335

Home of the Geckos



| Fiscal Year 2023 | Operational | Operational | Grants | Grants | Capital | Total | Total |
|------------------------------------|-------------|--------------|--------|------------|-----------|-------|-----------------|
| 113541 1641 2020 | FTE | BUDGET | FTE | BUDGET | BUDGET | FTE | Budget |
| Personnel | | | | | | | |
| Teacher | 26.10 | \$ 1,619,605 | 3.00 | \$ 210,618 | - | 29.10 | \$ 1,830,223 |
| Educational Assistant | 6.50 | 117,368 | 1.50 | 28,718 | - | 8.00 | \$ 146,086 |
| Library | 1.00 | 67,050 | - | - | - | 1.00 | \$ 67,050 |
| Principal / Assistant Principal | 1.00 | 103,882 | - | - | - | 1.00 | \$ 103,882 |
| Secretarial / Clerical / Technical | 2.00 | 54,927 | - | - | - | 2.00 | \$ 54,927 |
| Custodian | 3.00 | 95,050 | - | - | - | 3.00 | \$ 95,050 |
| Other | 3.90 | 156,102 | 0.75 | 42,838 | - | 4.65 | \$ 198,940 |
| Benefits | | 850,330 | | 104,136 | - | | \$ 954,466 |
| Personnel Total | 43.50 | \$ 3,064,314 | 5.25 | \$ 386,310 | - | 48.75 | \$ 3,450,624 |
| Non-Personnel | | | | | | | |
| Supplies & Materials | | \$ 24,308 | | \$ 4,350 | - | | \$ 28,658 |
| Other | | - | | 1,970 | - | | \$ 1,970 |
| Professional Development | | - | | - | - | | \$ - |
| Purchased Services | | - | | - | - | | \$ - |
| Textbooks | | - | | - | - | | \$ - |
| Equipment/Furniture/Vehicles | | 1,042 | | - | 38,277 | | \$ 39,319 |
| Computers | | - | | - | - | | \$ - |
| Software | | - | | - | - | | \$ - |
| Maintenance & Construction | | - | | - | - | | \$ - |
| Non Personnel Total | | \$ 25,350 | | \$ 6,320 | \$ 38,277 | | \$ 69,947 |
| Grand Total | 43.50 | \$ 3,089,664 | 5.25 | \$ 392,630 | \$ 38,277 | 48.75 | \$ 3,520,571 |

Emerson Elementary School

Location Number 255

620 Georgia Street, SE **Address:**

Albuquerque, NM 87108 Renee Gallegos (505) 255-9091 Principal: Phone: Web Address: emerson.aps.edu

Enrollment: **356**

Home of the Eagles



| Fiscal Year 2023 | Operational FTE | Operational BUDGET | Grants FTE | Grants BUDGET | Capital BUDGET | Total FTE | Total Budget | |
|------------------------------------|--------------------|-----------------------|---------------|------------------|-------------------|--------------|-----------------|-----------|
| Personnel | | | | | | | | |
| Teacher | 25.35 | \$ 1,681,423 | 3.75 | \$ 252,561 | - | 29.10 | \$ | 1,933,984 |
| Educational Assistant | 8.50 | 156,484 | 1.50 | 29,293 | - | 10.00 | \$ | 185,777 |
| Library | 0.50 | 36,408 | 0.50 | 36,706 | - | 1.00 | \$ | 73,114 |
| Principal / Assistant Principal | 2.00 | 198,610 | - | - | - | 2.00 | \$ | 198,610 |
| Secretarial / Clerical / Technical | 2.00 | 56,574 | - | - | - | 2.00 | \$ | 56,574 |
| Custodian | 3.50 | 110,747 | - | - | - | 3.50 | \$ | 110,747 |
| Other | 2.75 | 175,297 | 0.75 | 44,231 | - | 3.50 | \$ | 219,528 |
| Benefits | | 929,013 | | 117,690 | - | | \$ | 1,046,703 |
| Personnel Total | 44.60 | \$ 3,344,556 | 6.50 | \$ 480,481 | - | 51.10 | \$ | 3,825,037 |
| Non-Personnel | | | | | | | | |
| Supplies & Materials | | \$ 19,701 | | \$ 178,479 | - | | \$ | 198,180 |
| Other | | - | | 71,579 | - | | \$ | 71,579 |
| Professional Development | | - | | 39,225 | - | | \$ | 39,225 |
| Purchased Services | | 5,000 | | 1,150 | - | | \$ | 6,150 |
| Textbooks | | 2,000 | | - | - | | \$ | 2,000 |
| Equipment/Furniture/Vehicles | | 47 | | - | - | | \$ | 47 |
| Computers | | - | | - | 31,095 | | \$ | 31,095 |
| Software | | 3,000 | | - | - | | \$ | 3,000 |
| Maintenance & Construction | | - | | - | - | | \$ | - |
| Non Personnel Total | | \$ 29,748 | | \$ 290,433 | \$ 31,095 | | \$ | 351,276 |
| Grand Total | 44.60 | \$ 3,374,304 | 6.50 | \$ 770,914 | \$ 31,095 | 51.10 | \$ | 4,176,313 |

Eugene Field Elementary School

Location Number 261

Address: 700 Edith Blvd., SE

Albuquerque, NM 87102 Shawna Wirick

Principal: Shawna Wirick
Phone: (505) 764-2014
Web Address: eugenefield.aps.edu

Enrollment: 134

Home of the Bullpups - "Challenging our students to be Learners and Leaders!"



| Fiscal Year 2023 | Operational FTE | Operational BUDGET | Grants FTE | Grants BUDGET | Capital BUDGET | Total FTE | Total Budget |
|------------------------------------|--------------------|-----------------------|---------------|------------------|-------------------|--------------|-----------------|
| Personnel | | | | | | | |
| Teacher | 12.60 | \$ 786,419 | 2.00 | \$ 134,822 | \$ - | 14.60 | \$ 921,241 |
| Educational Assistant | 5.00 | 88,821 | 2.50 | 50,468 | - | 7.50 | \$ 139,289 |
| Library | 0.50 | 33,525 | - | - | - | 0.50 | \$ 33,525 |
| Principal / Assistant Principal | 1.00 | 103,882 | - | - | - | 1.00 | \$ 103,882 |
| Secretarial / Clerical / Technical | 2.00 | 54,927 | - | - | - | 2.00 | \$ 54,927 |
| Custodian | 3.00 | 92,160 | - | - | - | 3.00 | \$ 92,160 |
| Other | 2.25 | 111,187 | 1.25 | 59,040 | - | 3.50 | \$ 170,227 |
| Benefits | | 487,869 | - | 117,870 | - | - | \$ 605,739 |
| Personnel Total | 26.35 | \$ 1,758,790 | 5.75 | \$ 362,200 | \$ - | 32.10 | \$ 2,120,990 |
| Non-Personnel | | | | | | | |
| Supplies & Materials | | \$ 4,053 | | \$ 34,220 | \$ - | | \$ 38,273 |
| Other | | 3,067 | | 12,062 | - | | \$ 15,129 |
| Professional Development | | - | | - | - | | \$ - |
| Purchased Services | | - | | 14,525 | - | | \$ 14,525 |
| Textbooks | | - | | - | - | | \$ - |
| Equipment/Furniture/Vehicles | | - | | 5,000 | 5,886 | | \$ 10,886 |
| Computers | | - | | - | - | | \$ - |
| Software | | - | | - | - | | \$ - |
| Maintenance & Construction | | - | | | - | | \$ _ |
| Non Personnel Total | | \$ 7,120 | | \$ 65,807 | \$ 5,886 | | \$ 78,813 |
| Grand Total | 26.35 | \$ 1,765,910 | 5.75 | \$ 428,007 | \$ 5,886 | 32.10 | \$ 2,199,803 |

Hawthorne Elementary School

Location Number 270

Address: 420 Gen. Somervell St., NE

Albuquerque, NM 87123 Heather Fritts

Principal: Heather Fritts
Phone: (505) 299-4424
Web Address: hawthorne.aps.edu

Enrollment: 311

Home of the Dragons



| Fiscal Year 2023 | Operational FTE | Operational BUDGET | Grants FTE | Grants BUDGET | Capital BUDGET | Total FTE | Total Budget | |
|------------------------------------|--------------------|-----------------------|---------------|------------------|-------------------|--------------|-----------------|-----------|
| Personnel | | | | | | | | |
| Teacher | 25.60 | \$ 1,667,939 | 9.28 | \$ 758,379 | - | 34.88 | \$ | 2,426,318 |
| Educational Assistant | 8.50 | 146,867 | 2.50 | 92,452 | - | 11.00 | \$ | 239,319 |
| Library | 1.00 | 72,816 | 0.10 | 7,781 | - | 1.10 | \$ | 80,597 |
| Principal / Assistant Principal | 1.00 | 108,520 | - | - | - | 1.00 | \$ | 108,520 |
| Secretarial / Clerical / Technical | 2.00 | 56,574 | - | - | - | 2.00 | \$ | 56,574 |
| Custodian | 3.50 | 110,747 | - | - | - | 3.50 | \$ | 110,747 |
| Other | 2.25 | 115,284 | 1.50 | 95,982 | - | 3.75 | \$ | 211,266 |
| Benefits | | 876,153 | | 269,863 | - | | \$ | 1,146,016 |
| Personnel Total | 43.85 | \$ 3,154,900 | 13.38 | \$ 1,224,457 | - | 57.23 | \$ | 4,379,357 |
| Non-Personnel | | | | | | | | |
| Supplies & Materials | | \$ 15,000 | | \$ 29,877 | \$ - | | \$ | 44,877 |
| Other | | 1,000 | | 2,009 | - | | \$ | 3,009 |
| Professional Development | | 2,000 | | 2,300 | - | | \$ | 4,300 |
| Purchased Services | | 562 | | 30,500 | - | | \$ | 31,062 |
| Textbooks | | 1,997 | | 14,000 | - | | \$ | 15,997 |
| Equipment/Furniture/Vehicles | | 500 | | 4,200 | 14,786 | | \$ | 19,486 |
| Computers | | - | | - | - | | \$ | - |
| Software | | 2,000 | | 6,541 | - | | \$ | 8,541 |
| Maintenance & Construction | | - | | - | - | | \$ | - |
| Non Personnel Total | | \$ 23,059 | | \$ 89,427 | \$ 14,786 | | \$ | 127,272 |
| Grand Total | 43.85 | \$ 3,177,959 | 13.38 | \$ 1,313,884 | \$ 14,786 | 57.23 | \$ | 4,506,629 |

Kirtland Elementary School

Location Number 279

Address: 3530 Gibson Blvd., SE

Albuquerque, NM 87123 Allison Gabaldon

Principal: Allison Gabaldon Phone: (505) 255-3131 Web Address: kirtland.aps.edu

Enrollment: 155

Home of the Eagles - "Believe and Become Life Long Learners"



| Fiscal Year 2023 | Operational FTE | Operational BUDGET | Grants FTE | Grants BUDGET | Capital BUDGET | Total FTE | Total Budget |
|------------------------------------|--------------------|-----------------------|---------------|------------------|-------------------|--------------|-----------------|
| Personnel | | | | | | | |
| Teacher | 13.10 | \$ 836,737 | 4.00 | \$ 233,608 | \$ - | 17.10 | \$ 1,070,345 |
| Educational Assistant | 6.50 | 110,330 | 2.50 | 49,123 | - | 9.00 | \$ 159,453 |
| Library | 0.50 | 36,408 | - | - | - | 0.50 | \$ 36,408 |
| Principal / Assistant Principal | 1.00 | 108,520 | - | - | - | 1.00 | \$ 108,520 |
| Secretarial / Clerical / Technical | 2.00 | 56,574 | - | - | - | 2.00 | \$ 56,574 |
| Custodian | 3.00 | 94,926 | - | - | - | 3.00 | \$ 94,926 |
| Other | 2.73 | 131,799 | 1.02 | 56,885 | - | 3.75 | \$ 188,684 |
| Benefits | | 528,216 | | 115,422 | - | | \$ 643,638 |
| Personnel Total | 28.83 | \$ 1,903,510 | 7.52 | \$ 455,038 | \$ - | 36.35 | \$ 2,358,548 |
| Non-Personnel | | | | | | | |
| Supplies & Materials | | \$ 8,556 | | \$ 26,578 | \$ - | | \$ 35,134 |
| Other | | 1,500 | | 2,347 | - | | \$ 3,847 |
| Professional Development | | - | | 11,050 | - | | \$ 11,050 |
| Purchased Services | | 2,000 | | - | - | | \$ 2,000 |
| Textbooks | | - | | - | - | | \$ - |
| Equipment/Furniture/Vehicles | | - | | - | 28,937 | | \$ 28,937 |
| Computers | | - | | - | - | | \$ - |
| Software | | 5,455 | | - | - | | \$ 5,455 |
| Maintenance & Construction | | - | | - | - | | \$ - |
| Non Personnel Total | | \$ 17,511 | | \$ 39,975 | \$ 28,937 | | \$ 86,423 |
| Grand Total | 28.83 | \$ 1,921,021 | 7.52 | \$ 495,013 | \$ 28,937 | 36.35 | \$ 2,444,971 |

La Mesa Elementary School

Location Number 285

7500 Copper Avenue, NE Albuquerque, NM 87108 Nicole Jaramillo **Address:**

Principal: Phone: (505) 262-1581 Web Address: lamesa.aps.edu

Enrollment: 404

Home of the Wildcats



| Fiscal Year 2023 | Operational FTE | Operational BUDGET | Grants FTE | Grants BUDGET | Capital BUDGET | Total FTE | Total Budget |
|------------------------------------|--------------------|-----------------------|---------------|------------------|-------------------|--------------|-----------------|
| Personnel | | | | | | | |
| Teacher | 30.60 | \$ 1,882,971 | 3.50 | \$ 236,684 | \$ - | 34.10 | \$ 2,119,655 |
| Educational Assistant | 14.40 | 239,209 | 6.10 | 118,869 | - | 20.50 | \$ 358,078 |
| Library | 1.00 | 67,050 | - | - | - | 1.00 | \$ 67,050 |
| Principal / Assistant Principal | 2.00 | 190,122 | - | - | - | 2.00 | \$ 190,122 |
| Secretarial / Clerical / Technical | 2.00 | 54,927 | - | - | - | 2.00 | \$ 54,927 |
| Custodian | 4.00 | 122,880 | - | - | - | 4.00 | \$ 122,880 |
| Other | 3.50 | 161,939 | 1.00 | 53,473 | - | 4.50 | \$ 215,412 |
| Benefits | | 1,045,711 | | 148,673 | - | | \$ 1,194,384 |
| Personnel Total | 57.50 | \$ 3,764,809 | 10.60 | \$ 557,699 | \$ - | 68.10 | \$ 4,322,508 |
| Non-Personnel | | | | | | | |
| Supplies & Materials | | \$ 16,412 | | \$ 41,043 | \$ - | | \$ 57,455 |
| Other | | 3,000 | | 44,792 | - | | \$ 47,792 |
| Professional Development | | 3,400 | | 53,500 | - | | \$ 56,900 |
| Purchased Services | | 1,000 | | 11,600 | - | | \$ 12,600 |
| Textbooks | | 4,000 | | 2,000 | - | | \$ 6,000 |
| Equipment/Furniture/Vehicles | | 1,500 | | - | 113,581 | | \$ 115,081 |
| Computers | | - | | - | - | | \$ - |
| Software | | 3,800 | | 27,000 | - | | \$ 30,800 |
| Maintenance & Construction | | - | | - | - | | \$ - |
| Non Personnel Total | | \$ 33,112 | | \$ 179,935 | \$ 113,581 | | \$ 326,628 |
| Grand Total | 57.50 | \$ 3,797,921 | 10.60 | \$ 737,634 | \$ 113,581 | 68.10 | \$ 4,649,136 |

<u>Lew Wallace Elementary School</u>

Location Number 373

513 6th Street, NW **Address:**

Albuquerque, NM 87102 Mary Salazar (505) 848-9409 Principal: Phone: Web Address: lewwallace.aps.edu

Enrollment: 192

Home of the Bear Cubs



| Fiscal Year 2023 | Operational FTE | Operational BUDGET | Grants FTE | Grants BUDGET | Capital BUDGET | Total FTE | Total Budget |
|------------------------------------|--------------------|-----------------------|---------------|------------------|-------------------|--------------|-----------------|
| Personnel | | | | | | | |
| Teacher | 15.10 | \$ 930,152 | 1.00 | \$ 59,507 | \$ - | 16.10 | \$ 989,659 |
| Educational Assistant | 6.50 | 114,201 | 0.50 | 6,587 | - | 7.00 | \$ 120,788 |
| Library | 0.50 | 33,525 | - | 0 | - | 0.50 | \$ 33,525 |
| Principal / Assistant Principal | 1.00 | 103,882 | - | 0 | - | 1.00 | \$ 103,882 |
| Secretarial / Clerical / Technical | 2.00 | 54,927 | - | 0 | - | 2.00 | \$ 54,927 |
| Custodian | 2.50 | 76,800 | - | 0 | - | 2.50 | \$ 76,800 |
| Other | 1.75 | 74,492 | 1.00 | 54,993 | - | 2.75 | \$ 129,485 |
| Benefits | | 533,104 | | 46,595 | - | | \$ 579,699 |
| Personnel Total | 29.35 | \$ 1,921,083 | 2.50 | \$ 167,682 | \$ - | 31.85 | \$ 2,088,765 |
| Non-Personnel | | | | | | | |
| Supplies & Materials | | \$ 14,830 | | \$ 2,481 | \$ - | | \$ 17,311 |
| Other | | 0 | | 1,024 | - | | \$ 1,024 |
| Professional Development | | 0 | | 0 | - | | \$ - |
| Purchased Services | | 2,000 | | 0 | - | | \$ 2,000 |
| Textbooks | | 0 | | 550 | - | | \$ 550 |
| Equipment/Furniture/Vehicles | | 240 | | 0 | 20,700 | | \$ 20,940 |
| Computers | | 0 | | 0 | - | | \$ - |
| Software | | 0 | | 0 | - | | \$ - |
| Maintenance & Construction | | 0 | | 0 | - | | \$ - |
| Non Personnel Total | | \$ 17,070 | | \$ 4,055 | \$ 20,700 | | \$ 41,825 |
| Grand Total | 29.35 | \$ 1,938,153 | 2.50 | \$ 171,737 | \$ 20,700 | 31.85 | \$ 2,130,590 |

Longfellow Elementary School

Location Number 291

Address:

400 Edith, NE Albuquerque, NM 87102 Richard Ulibarri (505) 764-2024 Principal: Phone: longfellow.aps.edu 182 Web Address: Enrollment:

Home of the Prairie Dogs



| Fiscal Year 2023 | Operational FTE | Operational BUDGET | Grants FTE | Grants BUDGET | Capital BUDGET | Total FTE | Total Budget |
|------------------------------------|--------------------|-----------------------|---------------|------------------|-------------------|--------------|-----------------|
| Personnel | | | | | | | |
| Teacher | 15.14 | \$ 947,507 | 1.46 | \$ 101,954 | \$ - | 16.60 | \$ 1,049,461 |
| Educational Assistant | 6.00 | 104,685 | 0.50 | 9,882 | - | 6.50 | \$ 114,567 |
| Library | 0.50 | 33,525 | - | - | - | 0.50 | \$ 33,525 |
| Principal / Assistant Principal | 1.00 | 103,882 | - | - | - | 1.00 | \$ 103,882 |
| Secretarial / Clerical / Technical | 2.00 | 54,927 | - | - | - | 2.00 | \$ 54,927 |
| Custodian | 2.50 | 76,800 | - | - | - | 2.50 | \$ 76,800 |
| Other | 2.08 | 89,116 | 0.25 | 12,533 | - | 2.33 | \$ 101,649 |
| Benefits | | 541,760 | | 43,308 | - | | \$ 585,068 |
| Personnel Total | 29.22 | \$ 1,952,202 | 2.21 | \$ 167,677 | \$ - | 31.43 | \$ 2,119,879 |
| Non-Personnel | | | | | | | |
| Supplies & Materials | | \$ 15,587 | | \$ 1,723 | \$ - | | \$ 17,310 |
| Other | | - | | 447 | - | | \$ 447 |
| Professional Development | | - | | - | - | | \$ - |
| Purchased Services | | 3,412 | | - | - | | \$ 3,412 |
| Textbooks | | - | | - | - | | \$ - |
| Equipment/Furniture/Vehicles | | 1,559 | | - | 14,838 | | \$ 16,397 |
| Computers | | - | | - | - | | \$ - |
| Software | | - | | - | - | | \$ - |
| Maintenance & Construction | | - | | - | | | \$ - |
| Non Personnel Total | | \$ 20,558 | | \$ 2,170 | \$ 14,838 | | \$ 37,566 |
| Grand Total | 29.22 | \$ 1,972,760 | 2.21 | \$ 169,847 | \$ 14,838 | 31.43 | \$2,157,445 |

Lowell Elementary School

Location Number 300

Address: 1700 Sunshine Terrace, SE

Albuquerque, NM 87106 Kacy Cash

Principal: Kacy Cash
Phone: (505) 764-2011
Web Address: lowell.aps.edu

Enrollment: 238

Home of the Unicorns



| Fiscal Year 2023 | Operational FTE | Operational BUDGET | Grants FTE | Grants BUDGET | Capital BUDGET | Total FTE | Total Budget |
|------------------------------------|--------------------|-----------------------|---------------|------------------|-------------------|--------------|-----------------|
| Personnel | | | | | | | |
| Teacher | 22.05 | \$ 1,429,631 | 2.80 | \$ 198,883 | \$ - | 24.85 | \$ 1,628,514 |
| Educational Assistant | 11.50 | 199,268 | 0.50 | 7,200 | - | 12.00 | \$ 206,468 |
| Library | 0.50 | 36,408 | - | - | - | 0.50 | \$ 36,408 |
| Principal / Assistant Principal | 1.00 | 108,520 | - | - | - | 1.00 | \$ 108,520 |
| Secretarial / Clerical / Technical | 2.00 | 56,574 | - | - | - | 2.00 | \$ 56,574 |
| Custodian | 3.00 | 94,926 | - | - | - | 3.00 | \$ 94,926 |
| Other | 2.25 | 122,179 | 0.75 | 40,750 | - | 3.00 | \$ 162,929 |
| Substitutes | - | - | - | - | - | - | \$ - |
| Benefits | | \$ 787,038 | | 83,930 | - | | \$ 870,968 |
| Personnel Total | 42.30 | \$ 2,834,544 | 4.05 | \$ 330,763 | \$ - | 46.35 | \$ 3,165,307 |
| Non-Personnel | • | | | | | | |
| Supplies & Materials | | \$ 14,886 | | \$ 51,660 | \$ - | | \$ 66,546 |
| Other | | 3,996 | | 20,593 | - | | \$ 24,589 |
| Professional Development | | 3,500 | | 37,964 | - | | \$ 41,464 |
| Purchased Services | | - | | 11,600 | - | | \$ 11,600 |
| Textbooks | | 383 | | 45,150 | - | | \$ 45,533 |
| Equipment/Furniture/Vehicles | | 3,000 | | 7,874 | 23,396 | | \$ 34,270 |
| Computers | | - | | - | - | | \$ - |
| Software | | - | | 14,700 | - | | \$ 14,700 |
| Maintenance & Construction | | - | | - | 136 | | \$ 136 |
| Non Personnel Total | | \$ 25,765 | | \$ 189,541 | \$ 23,532 | | \$ 238,838 |
| Grand Total | 42.30 | \$ 2,860,309 | 4.05 | \$ 520,304 | \$ 23,532 | 46.35 | \$ 3,404,145 |

Manzano Mesa Elementary School

Location Number 260

801 Elizabeth St., NE **Address:**

Albuquerque, NM 87123 Shannon Dickson **Principal:** Phone: (505) 292-6707 Web Address: manzanomesa.aps.edu

Enrollment: **524**

Home of the Meerkats - "Together We Can"



| Fiscal Year 2023 | Operational FTE | Operational BUDGET | Grants FTE | Grants BUDGET | Capital BUDGET | Total FTE | Total Budget |
|------------------------------------|---------------------|-----------------------|---------------|------------------|-------------------|--------------|-----------------|
| Personnel | | | | | | | |
| Teacher | 37.02 | \$ 2,275,384 | 3.08 | \$ 197,152 | \$ - | 40.10 | \$ 2,472,536 |
| Educational Assistant | 11.00 | 187,172 | 3.00 | 65,272 | - | 14.00 | \$ 252,444 |
| Library | 1.00 | 67,050 | - | - | - | 1.00 | \$ 67,050 |
| Principal / Assistant Principal | 1.50 | 147,002 | - | - | - | 1.50 | \$ 147,002 |
| Secretarial / Clerical / Technical | 2.00 | 54,927 | - | - | - | 2.00 | \$ 54,927 |
| Custodian | 4.00 | 122,880 | - | - | - | 4.00 | \$ 122,880 |
| Other | 2.75 | 137,840 | 0.79 | 38,545 | - | 3.54 | \$ 176,385 |
| Benefits | | 1,151,174 | | 106,667 | - | | \$ 1,257,841 |
| Personnel Total | 59.27 | \$ 4,143,429 | 6.87 | \$ 407,636 | \$ - | 66.14 | \$ 4,551,065 |
| Non-Personnel | | | | | | | |
| Supplies & Materials | | \$ 25,213 | | \$ 5,481 | \$ - | | \$ 30,694 |
| Other | | 1,000 | | 3,900 | - | | \$ 4,900 |
| Professional Development | | - | | - | - | | \$ - |
| Purchased Services | | 4,000 | | 500 | - | | \$ 4,500 |
| Textbooks | | 1,200 | | - | - | | \$ 1,200 |
| Equipment/Furniture/Vehicles | | 1,000 | | - | 85,094 | | \$ 86,094 |
| Computers | | - | | - | - | | \$ - |
| Software | | - | | 2,500 | - | | \$ 2,500 |
| Maintenance & Construction | | - | | - | - | | \$ - |
| Non Personnel Total | Non Personnel Total | | | \$ 12,381 | \$ 85,094 | | \$ 129,888 |
| Grand Total | 59.27 | \$ 4,175,842 | 6.87 | \$ 420,017 | \$ 85,094 | 66.14 | \$ 4,680,953 |

Mark Twain Elementary School

Location Number 364

Address: 6316 Constitution Ave., NE

Albuquerque, NM 87110 Desiree Earnest

Principal: Desiree Earnest
Phone: (505) 255-8337
Web Address: marktwain.aps.edu

Enrollment: 257

Home of the Frogs - "Mark Twain leaps into learning!"



| Fiscal Year 2023 | Operational FTE | Operational BUDGET | Grants FTE | Grants BUDGET | Capital BUDGET | Total FTE | Total Budget |
|------------------------------------|--------------------|-----------------------|---------------|------------------|-------------------|--------------|-----------------|
| Personnel | | | | | | | |
| Teacher | 26.68 | \$ 1,613,277 | 2.00 | \$ 120,148 | \$ - | 28.68 | \$ 1,733,425 |
| Educational Assistant | 26.00 | 422,565 | 1.50 | 29,066 | - | 27.50 | \$ 451,631 |
| Library | 0.50 | 33,525 | - | - | - | 0.50 | \$ 33,525 |
| Principal / Assistant Principal | 1.00 | 103,882 | - | - | - | 1.00 | \$ 103,882 |
| Secretarial / Clerical / Technical | 2.00 | 54,927 | - | - | - | 2.00 | \$ 54,927 |
| Custodian | 4.00 | 122,880 | - | - | - | 4.00 | \$ 122,880 |
| Other | 2.50 | 128,431 | 1.50 | 55,123 | - | 4.00 | \$ 183,554 |
| Benefits | | 953,491 | | 66,063 | | | \$ 1,019,554 |
| Personnel Total | 62.68 | \$ 3,432,978 | 5.00 | \$ 270,400 | \$ - | 67.68 | \$ 3,703,378 |
| Non-Personnel | | | | | | | |
| Supplies & Materials | | \$ 15,849 | | \$ 2,885 | \$ - | | \$ 18,734 |
| Other | | 1,000 | | 1,231 | - | | \$ 2,231 |
| Professional Development | | 1,600 | | 10,000 | - | | \$ 11,600 |
| Purchased Services | | 1,400 | | - | - | | \$ 1,400 |
| Textbooks | | - | | 4,000 | - | | \$ 4,000 |
| Equipment/Furniture/Vehicles | | 120 | | - | 36,854 | | \$ 36,974 |
| Computers | | - | | - | 3,146 | | \$ 3,146 |
| Software | | 3,000 | | 3,244 | - | | \$ 6,244 |
| Maintenance & Construction | | - | | - | - | | \$ - |
| Non Personnel Total | | \$ 22,969 | | \$ 21,360 | \$ 40,000 | | \$ 84,329 |
| Grand Total | 62.68 | \$ 3,455,947 | 5.00 | \$ 291,760 | \$ 40,000 | 67.68 | \$ 3,787,707 |

<u>McCollum Elementary School</u>

Location Number 307

Address: 10900 San Jacinto, NE

Albuquerque, NM 87112 Gabrielle Miller

Principal: Gabrielle Miller
Phone: (505) 298-5009
Web Address: mccollum.aps.edu

Enrollment: 265

Home of the Mustangs



| Fiscal Year 2023 | Operational FTE | Operational BUDGET | Grants FTE | Grants BUDGET | Capital BUDGET | Total FTE | Total Budget |
|------------------------------------|---------------------|-----------------------|---------------|------------------|-------------------|--------------|-----------------|
| Personnel | | | | | | | |
| Teacher | 30.55 | \$ 1,798,168 | 2.20 | \$ 133,974 | \$ - | 32.75 | \$ 1,932,142 |
| Educational Assistant | 27.50 | 439,427 | 1.50 | 31,796 | - | 29.00 | \$ 471,223 |
| Library | 0.50 | 33,525 | - | - | - | 0.50 | \$ 33,525 |
| Principal / Assistant Principal | 1.00 | 103,882 | - | - | - | 1.00 | \$ 103,882 |
| Secretarial / Clerical / Technical | 2.00 | 55,427 | - | - | - | 2.00 | \$ 55,427 |
| Custodian | 4.00 | 122,880 | - | - | - | 4.00 | \$ 122,880 |
| Other | 2.00 | 91,943 | 1.00 | 59,760 | - | 3.00 | \$ 151,703 |
| Benefits | - | 1,017,629 | - | 90,386 | - | - | \$ 1,108,015 |
| Personnel Total | 67.55 | \$ 3,662,881 | 4.70 | \$ 315,916 | \$ - | 72.25 | \$ 3,978,797 |
| Non-Personnel | | | | | | | |
| Supplies & Materials | | \$ 8,026 | | \$ 8,300 | \$ - | | \$ 16,326 |
| Other | | 1,157 | | 4,264 | - | | \$ 5,421 |
| Professional Development | | - | | 4,882 | - | | \$ 4,882 |
| Purchased Services | | - | | - | - | | \$ - |
| Textbooks | | 2,000 | | - | - | | \$ 2,000 |
| Equipment/Furniture/Vehicles | | 2,500 | | 5,781 | 18,863 | | \$ 27,144 |
| Computers | | 2,000 | | - | - | | \$ 2,000 |
| Software | | - | | 2,500 | - | | \$ 2,500 |
| Maintenance & Construction | | - | | - | - | | \$ - |
| Non Personnel Total | Non Personnel Total | | | \$ 25,727 | \$ 18,863 | | \$ 60,273 |
| Grand Total | 67.55 | \$ 3,678,564 | 4.70 | \$ 341,643 | \$ 18,863 | 72.25 | \$ 4,039,070 |

Monte Vista Elementary School

Location Number 312

Address: 3211 Monte Vista Blvd., NE

Albuquerque, NM 87106

Principal: Cicely Ryan
Phone: (505) 268-3520
Web Address: montevista.aps.edu

Enrollment: 455

Home of the Penguins - "Children First"



| ome of the Penguins - "Children First" | | | | | | | | |
|--|--------------------|-----------------------|---------------|------------------|-------------------|--------------|----|-----------------|
| Fiscal Year 2023 | Operational FTE | Operational BUDGET | Grants FTE | Grants BUDGET | Capital BUDGET | Total FTE | | Total Budget |
| Personnel | | | | | | | | |
| Teacher | 30.10 | \$ 1,877,869 | - | \$ 564 | \$ - | 30.10 | \$ | 1,878,433 |
| Educational Assistant | 8.00 | 139,580 | 0.50 | 10,081 | - | 8.50 | \$ | 149,661 |
| Library | 1.00 | 67,050 | - | - | - | 1.00 | \$ | 67,050 |
| Principal / Assistant Principal | 1.00 | 103,882 | - | - | - | 1.00 | \$ | 103,882 |
| Secretarial / Clerical / Technical | 2.00 | 54,927 | - | - | - | 2.00 | \$ | 54,927 |
| Custodian | 3.00 | 92,160 | - | - | - | 3.00 | \$ | 92,160 |
| Other | 2.50 | 125,388 | 0.50 | 30,296 | - | 3.00 | \$ | 155,684 |
| Benefits | - | 946,598 | - | 10,238 | - | - | \$ | 956,836 |
| Personnel Total | 47.60 | \$ 3,407,454 | 1.00 | \$ 51,179 | \$ - | 48.60 | \$ | 3,458,633 |
| Non-Personnel | | | | | | | | |
| Supplies & Materials | | \$ 16,871 | | \$ 113 | \$ - | | \$ | 16,984 |
| Other | | 6,000 | | - | - | | \$ | 6,000 |
| Professional Development | | - | | - | - | | \$ | - |
| Purchased Services | | - | | - | - | | \$ | - |
| Textbooks | | - | | - | - | | \$ | - |
| Equipment/Furniture/Vehicles | | 620 | | - | 34,527 | | \$ | 35,147 |
| Computers | | - | | - | - | | \$ | - |
| Software | | 2,500 | | - | - | | \$ | 2,500 |
| Maintenance & Construction | | - | | - | - | | \$ | - |
| Non Personnel Total | | \$ 25,991 | | \$ 113 | \$ 34,527 | | \$ | 60,631 |
| Grand Total | 47.60 | \$ 3,433,445 | 1.00 | \$ 51,292 | \$ 34,527 | 48.60 | \$ | 3,519,264 |

Montezuma Elementary School

Location Number 315

3100 Indian School, NE **Address:**

Albuquerque, NM 87106 Mark Woodard Principal: Phone: (505) 260-2040 Web Address: montezuma.aps.edu

Enrollment: **349**

Home of the Cougars



| Fiscal Year 2023 | Operational FTE | Operational BUDGET | Grants FTE | Grants BUDGET | Capital BUDGET | Total FTE | Total Budget |
|------------------------------------|--------------------|-----------------------|---------------|------------------|-------------------|--------------|-----------------|
| Personnel | | | | | | | |
| Teacher | 33.10 | \$ 1,997,002 | 2.00 | \$ 145,621 | \$ - | 35.10 | \$ 2,142,623 |
| Educational Assistant | 26.90 | 439,093 | 1.10 | 22,726 | - | 28.00 | \$ 461,819 |
| Library | 0.50 | 33,525 | 0.50 | 34,914 | - | 1.00 | \$ 68,439 |
| Principal / Assistant Principal | 1.00 | 103,882 | - | - | - | 1.00 | \$ 103,882 |
| Secretarial / Clerical / Technical | 2.00 | 54,927 | - | - | - | 2.00 | \$ 54,927 |
| Custodian | 4.50 | 138,240 | - | - | - | 4.50 | \$ 138,240 |
| Other | 2.50 | 123,415 | 1.50 | 54,690 | - | 4.00 | \$ 178,105 |
| Benefits | - | 1,112,033 | - | 104,158 | - | - | \$ 1,216,191 |
| Personnel Total | 70.50 | \$ 4,002,117 | 5.10 | \$ 362,109 | \$ - | 75.60 | \$ 4,364,226 |
| Non-Personnel | | | | | | | |
| Supplies & Materials | | \$ 28,799 | | \$ 8,807 | \$ - | | \$ 37,606 |
| Other | | - | | - | - | | \$ - |
| Professional Development | | - | | - | - | | \$ - |
| Purchased Services | | 2,000 | | - | - | | \$ 2,000 |
| Textbooks | | - | | - | - | | \$ - |
| Equipment/Furniture/Vehicles | | 12,629 | | - | 66,667 | | \$ 79,296 |
| Computers | | - | | - | - | | \$ - |
| Software | | - | | - | - | | \$ - |
| Maintenance & Construction | | - | | - | - | | \$ - |
| Non Personnel Total | | \$ 43,428 | | \$ 8,807 | \$ 66,667 | | \$ 118,902 |
| Grand Total | 70.50 | \$ 4,045,545 | 5.10 | \$ 370,916 | \$ 66,667 | 75.60 | \$ 4,483,128 |

Reginald Chavez Elementary School

Location Number 330

Address: 2700 Mountain Rd., NW

Albuquerque, NM 87104

Principal: Lynda Torres
Phone: (505) 764-2008
Web Address: reginaldchavez.aps.edu

Enrollment: 196

Home of the Tigers



| Fiscal Year 2023 | Operational FTE | Operational BUDGET | Grants FTE | Grants BUDGET | Capital BUDGET | Total FTE | Total Budget |
|------------------------------------|--------------------|-----------------------|---------------|------------------|-------------------|--------------|-----------------|
| Personnel | | | | | | | |
| Teacher | 16.10 | \$ 995,977 | - | \$ - | \$ - | 16.10 | \$ 995,977 |
| Educational Assistant | 5.70 | 102,143 | 2.80 | 64,534 | - | 8.50 | \$ 166,677 |
| Library | 0.50 | 33,525 | - | - | - | 0.50 | \$ 33,525 |
| Principal / Assistant Principal | 1.00 | 103,882 | - | - | - | 1.00 | \$ 103,882 |
| Secretarial / Clerical / Technical | 2.00 | 54,927 | - | - | - | 2.00 | \$ 54,927 |
| Custodian | 3.50 | 107,520 | - | - | - | 3.50 | \$ 107,520 |
| Other | 2.25 | 110,975 | 0.50 | 23,356 | - | 2.75 | \$ 134,331 |
| Benefits | - | 579,607 | - | 40,137 | - | - | \$ 619,744 |
| Personnel Total | 31.05 | \$ 2,088,556 | 3.30 | \$ 128,027 | \$ - | 34.35 | \$ 2,216,583 |
| Non-Personnel | | | | | | | |
| Supplies & Materials | | \$ 6,500 | | \$ 7,575 | \$ - | | \$ 14,075 |
| Other | | - | | 1,270 | - | | \$ 1,270 |
| Professional Development | | - | | 104,354 | - | | \$ 104,354 |
| Purchased Services | | 8,348 | | - | - | | \$ 8,348 |
| Textbooks | | - | | - | - | | \$ - |
| Equipment/Furniture/Vehicles | | 2,345 | | 9,001 | 11,098 | | \$ 22,444 |
| Computers | | - | | 9,924 | - | | \$ 9,924 |
| Software | | - | | - | - | | \$ - |
| Maintenance & Construction | | - | | - | - | | \$ - |
| Non Personnel Total | | \$ 17,193 | | \$ 132,124 | \$ 11,098 | | \$ 160,415 |
| Grand Total | 31.05 | \$ 2,105,749 | 3.30 | \$ 260,151 | \$ 11,098 | 34.35 | \$ 2,376,998 |

San Antonito Elementary School

Location Number 345

Address:

12555 North Hwy. 14 Sandia Park, NM 87047 Patricia Gallegos (505) 281-3931 Principal: Phone: Web Address: sanantonito.aps.edu

Enrollment: 292

Home of the Roadrunners



| Fiscal Year 2023 | Operational FTE | Operational BUDGET | Grants FTE | Grants BUDGET | Capital BUDGET | Total FTE | Total Budget |
|------------------------------------|--------------------|-----------------------|---------------|------------------|-------------------|--------------|-----------------|
| Personnel | | | | | | | |
| Teacher | 20.60 | \$ 1,286,298 | - | \$ - | \$ - | 20.60 | \$ 1,286,298 |
| Educational Assistant | 6.00 | 101,518 | 0.50 | 10,320 | - | 6.50 | \$ 111,838 |
| Library | 0.50 | 33,525 | - | - | - | 0.50 | \$ 33,525 |
| Principal / Assistant Principal | 1.00 | 103,882 | - | - | - | 1.00 | \$ 103,882 |
| Secretarial / Clerical / Technical | 2.00 | 54,927 | - | - | - | 2.00 | \$ 54,927 |
| Custodian | 2.50 | 76,800 | - | - | - | 2.50 | \$ 76,800 |
| Other | 2.00 | 94,399 | 0.50 | 25,066 | - | 2.50 | \$ 119,465 |
| Benefits | - | 673,148 | - | 19,739 | - | - | \$ 692,887 |
| Personnel Total | 34.60 | \$ 2,424,497 | 1.00 | \$ 55,125 | \$ - | 35.60 | \$ 2,479,622 |
| Non-Personnel | | | | | | | |
| Supplies & Materials | | \$ 21,637 | | \$ 100 | \$ - | | \$ 21,737 |
| Other | | 10,710 | | - | - | | \$ 10,710 |
| Professional Development | | - | | - | - | | \$ - |
| Purchased Services | | 1,600 | | - | - | | \$ 1,600 |
| Textbooks | | 1,000 | | - | - | | \$ 1,000 |
| Equipment/Furniture/Vehicles | | - | | - | 8,936 | | \$ 8,936 |
| Computers | | - | | - | - | | \$ - |
| Software | | - | | - | - | | \$ - |
| Maintenance & Construction | | - | | - | \$ - | | \$ - |
| Non Personnel Total | | \$ 34,947 | | \$ 100 | \$ 8,936 | | \$ 43,983 |
| Grand Total | 34.60 | \$ 2,459,444 | 1.00 | \$ 55,225 | \$ 8,936 | 35.60 | \$2,523,605 |

Sandia Base Elementary School

Location Number 348

21001 Wyoming SE - KAFB East Albuquerque, NM 87116 Jude Garcia **Address:**

Principal: Phone: (505) 268-4356 Web Address: sandiabase.aps.edu

Enrollment: *337*

Home of the Mighty Mustangs



| Fiscal Year 2023 | Operational FTE | Operational BUDGET | Grants FTE | Grants BUDGET | Capital BUDGET | Total FTE | Total Budget |
|------------------------------------|--------------------|-----------------------|---------------|------------------|-------------------|--------------|-----------------|
| Personnel | | | | | | | |
| Teacher | 23.50 | \$ 1,448,821 | - | \$ - | \$ - | 23.50 | \$ 1,448,821 |
| Educational Assistant | 7.00 | 120,549 | 0.50 | 6,888 | - | 7.50 | \$ 127,437 |
| Library | 1.00 | 67,050 | - | - | - | 1.00 | \$ 67,050 |
| Principal / Assistant Principal | 1.00 | 103,882 | - | - | - | 1.00 | \$ 103,882 |
| Secretarial / Clerical / Technical | 2.00 | 54,927 | - | - | - | 2.00 | \$ 54,927 |
| Custodian | 3.00 | 92,160 | - | - | - | 3.00 | \$ 92,160 |
| Other | 2.25 | 111,827 | 0.50 | 30,448 | - | 2.75 | \$ 142,275 |
| Benefits | | 768,677 | | 11,164 | - | | \$ 779,841 |
| Personnel Total | 39.75 | \$ 2,767,893 | 1.00 | \$ 48,500 | \$ - | 40.75 | \$ 2,816,393 |
| Non-Personnel | | | | | | | |
| Supplies & Materials | | \$ 13,081 | | \$ 1,100 | \$ - | | \$ 14,181 |
| Other | | - | | - | - | | \$ - |
| Professional Development | | - | | - | - | | \$ - |
| Purchased Services | | 1,500 | | - | - | | \$ 1,500 |
| Textbooks | | 1,000 | | - | - | | \$ 1,000 |
| Equipment/Furniture/Vehicles | | 360 | | - | 62,601 | | \$ 62,961 |
| Computers | | - | | - | - | | \$ - |
| Software | | 6,000 | | - | - | | \$ 6,000 |
| Maintenance & Construction | | - | | - | - | | \$ - |
| Non Personnel Total | on Personnel Total | | | \$ 1,100 | \$ 62,601 | | \$ 85,642 |
| Grand Total | 39.75 | \$ 2,789,834 | 1.00 | \$ 49,600 | \$ 62,601 | 40.75 | \$ 2,902,035 |

Tomasita Elementary School

Location Number 363

701 Tomasita Street, NE **Address:**

Albuquerque, NM 87123 Valerie Webb Jaramillo Principal: Phone:

(505) 291-6844 Web Address: tomasita.aps.edu

Enrollment: *270*

Home of the Tigers - "Be the best you can be!"



| Fiscal Year 2023 | Operational FTE | Operational BUDGET | Grants FTE | Grants BUDGET | Capital BUDGET | Total FTE | Total Budget |
|------------------------------------|--------------------|-----------------------|---------------|------------------|-------------------|--------------|-----------------|
| Personnel | | | | | | | |
| Teacher | 19.83 | \$ 1,315,484 | 2.50 | \$ 211,948 | - | 22.33 | \$ 1,527,432 |
| Educational Assistant | 5.00 | 91,438 | - | 4,000 | - | 5.00 | \$ 95,438 |
| Library | 1.00 | 20,673 | - | - | - | 1.00 | \$ 20,673 |
| Principal / Assistant Principal | 1.00 | 108,520 | - | - | - | 1.00 | \$ 108,520 |
| Secretarial / Clerical / Technical | 2.00 | 56,829 | - | 1,500 | - | 2.00 | \$ 58,329 |
| Custodian | 3.00 | 94,926 | - | - | - | 3.00 | \$ 94,926 |
| Other | 2.25 | 124,240 | 0.25 | 17,751 | - | 2.50 | \$ 141,991 |
| Benefits | | 695,844 | | 99,382 | | | \$ 795,226 |
| Personnel Total | 34.08 | \$ 2,507,954 | 2.75 | \$ 334,581 | - | 36.83 | \$ 2,842,535 |
| Non-Personnel | | | | | | | |
| Supplies & Materials | | \$ 11,460 | | \$ 46,891 | - | | \$ 58,351 |
| Other | | 7,000 | | 8,250 | - | | \$ 15,250 |
| Professional Development | | - | | - | - | | \$ - |
| Purchased Services | | - | | - | - | | \$ - |
| Textbooks | | 500 | | - | - | | \$ 500 |
| Equipment/Furniture/Vehicles | | 2,675 | | - | 53,240 | | \$ 55,915 |
| Computers | | - | | - | - | | \$ - |
| Software | | - | | 9,000 | - | | \$ 9,000 |
| Maintenance & Construction | | - | | - | - | | \$ - |
| Non Personnel Total | | \$ 21,635 | | \$ 64,141 | \$ 53,240 | | \$ 139,016 |
| Grand Total | 34.08 | \$ 2,529,589 | 2.75 | \$ 398,722 | \$ 53,240 | 36.83 | \$ 2,981,551 |

Wherry Elementary School

Location Number 376

Bldg. 25000- KAFB East Albuquerque, NM 87116 Aimee Sewell **Address:**

Principal: Phone: (505) 268-2434 Web Address: wherry.aps.edu

Enrollment: 284

Home of the Rockets



| Fiscal Year 2023 | Operational FTE | Operational BUDGET | Grants FTE | Grants BUDGET | Capital BUDGET | Total FTE | Total Budget |
|------------------------------------|---------------------|-----------------------|---------------|------------------|-------------------|--------------|-----------------|
| Personnel | | | | | | | |
| Teacher | 23.10 | \$ 1,445,797 | 2.00 | \$ 128,904 | \$ - | 25.10 | \$ 1,574,701 |
| Educational Assistant | 6.00 | 104,685 | 0.50 | 9,293 | - | 6.50 | \$ 113,978 |
| Library | 1.00 | 43,041 | - | - | - | 1.00 | \$ 43,041 |
| Principal / Assistant Principal | 1.00 | 103,882 | - | - | - | 1.00 | \$ 103,882 |
| Secretarial / Clerical / Technical | 2.00 | 54,927 | - | 8,000 | - | 2.00 | \$ 62,927 |
| Custodian | 3.50 | 107,520 | - | - | - | 3.50 | \$ 107,520 |
| Other | 3.25 | 128,490 | 0.50 | 60,004 | - | 3.75 | \$ 188,494 |
| Benefits | | 763,110 | | 72,716 | - | | \$ 835,826 |
| Personnel Total | 39.85 | \$ 2,751,452 | 3.00 | \$ 278,917 | \$ - | 42.85 | \$ 3,030,369 |
| Non-Personnel | | | | | | | |
| Supplies & Materials | | \$ 25,079 | | \$ 46,470 | \$ - | | \$ 71,549 |
| Other | | - | | 71,396 | - | | \$ 71,396 |
| Professional Development | | - | | 86,225 | - | | \$ 86,225 |
| Purchased Services | | 2,000 | | - | - | | \$ 2,000 |
| Textbooks | | - | | - | - | | \$ - |
| Equipment/Furniture/Vehicles | | - | | - | 61,644 | | \$ 61,644 |
| Computers | | - | | - | - | | \$ - |
| Software | | - | | - | - | | \$ - |
| Maintenance & Construction | | - | | - | - | | \$ - |
| Non Personnel Total | Non Personnel Total | | | \$ 204,091 | \$ 61,644 | | \$ 292,814 |
| Grand Total | 39.85 | \$ 2,778,531 | 3.00 | \$ 483,008 | \$ 61,644 | 42.85 | \$ 3,323,183 |

Whittier Elementary School

Location Number 379

1110 Quincy Street, SE **Address:**

Albuquerque, NM 87108 Kimberly Finke (505) 255-2008 Principal: Phone: Web Address: whittier.aps.edu

Enrollment: *243*

Home of the Lions - "Excellence, Loyalty, Pride"



| Fiscal Year 2023 | Operational FTE | Operational BUDGET | Grants FTE | Grants BUDGET | Capital BUDGET | Total FTE | Total Budget |
|------------------------------------|--------------------|-----------------------|---------------|------------------|-------------------|--------------|-----------------|
| Personnel | | | | | | | |
| Teacher | 19.10 | \$ 1,300,977 | 7.30 | \$ 650,996 | - | 26.40 | \$ 1,951,973 |
| Educational Assistant | 5.50 | 99,275 | 4.50 | 118,050 | - | 10.00 | \$ 217,325 |
| Library | 0.50 | 36,408 | 0.25 | 5,083 | - | 0.75 | \$ 41,491 |
| Principal / Assistant Principal | 1.00 | 108,520 | - | - | - | 1.00 | \$ 108,520 |
| Secretarial / Clerical / Technical | 2.00 | 56,574 | - | - | - | 2.00 | \$ 56,574 |
| Custodian | 3.50 | 110,747 | - | - | - | 3.50 | \$ 110,747 |
| Other | 2.75 | 166,519 | 0.85 | 34,524 | - | 3.60 | \$ 201,043 |
| Benefits | | 722,239 | | 236,649 | - | | \$ 958,888 |
| Personnel Total | 34.35 | \$ 2,601,259 | 12.90 | \$ 1,045,302 | - | 47.25 | \$ 3,646,561 |
| Non-Personnel | | | | | | | |
| Supplies & Materials | | \$ 25,441 | | \$ 20,432 | - | | \$ 45,873 |
| Other | | 4,500 | | 1,562 | - | | \$ 6,062 |
| Professional Development | | 2,000 | | 87,600 | - | | \$ 89,600 |
| Purchased Services | | 2,300 | | 10,000 | - | | \$ 12,300 |
| Textbooks | | 1,200 | | 31,550 | - | | \$ 32,750 |
| Equipment/Furniture/Vehicles | | 8,820 | | 28,130 | 17,651 | | \$ 54,601 |
| Computers | | - | | 12,000 | - | | \$ 12,000 |
| Software | | - | | 27,400 | - | | \$ 27,400 |
| Maintenance & Construction | | - | | - | - | | \$ - |
| Non Personnel Total | | \$ 44,261 | | \$ 218,674 | \$ 17,651 | | \$ 280,586 |
| Grand Total | 34.35 | \$ 2,645,520 | 12.90 | \$ 1,263,976 | \$ 17,651 | 47.25 | \$ 3,927,147 |

Zia Elementary Scholol

Location Number 385

Address: 440 Jefferson St., NE

Albuquerque, NM 87108 Erika Montano

Principal: Erika Montano
Phone: (505) 255-7451
Web Address: zia.aps.edu
Enrollment: 211

Home of the Eagles - "Soaring on the wings of excellence."



| | | | | 200 | | | 100 | |
|------------------------------------|---------------------|--------------|--------|-----------|-----------|-------|-----|-----------|
| Fiscal Year 2023 | Operational | Operational | Grants | Grants | Capital | Total | | Total |
| | FTE | BUDGET | FTE | BUDGET | BUDGET | FTE | | Budget |
| Personnel | | | | | | | | |
| Teacher | 19.15 | \$ 1,168,785 | 0.30 | \$ 20,950 | \$ - | 19.45 | \$ | 1,189,735 |
| Educational Assistant | 12.50 | 209,385 | 0.50 | 9,066 | - | 13.00 | \$ | 218,451 |
| Library | 0.50 | 33,525 | - | - | - | 0.50 | \$ | 33,525 |
| Principal / Assistant Principal | 1.00 | 103,882 | - | - | - | 1.00 | \$ | 103,882 |
| Secretarial / Clerical / Technical | 2.00 | 54,927 | - | - | - | 2.00 | \$ | 54,927 |
| Custodian | 3.50 | 107,520 | - | - | - | 3.50 | \$ | 107,520 |
| Other | 2.85 | 126,311 | 0.35 | 15,822 | - | 3.20 | \$ | 142,133 |
| Benefits | | 693,577 | | 15,840 | - | | \$ | 709,417 |
| Personnel Total | 41.50 | \$ 2,497,912 | 1.15 | \$ 61,678 | \$ - | 42.65 | \$ | 2,559,590 |
| Non-Personnel | | | | | | | | |
| Supplies & Materials | | \$ 14,378 | | \$ 1,269 | \$ - | | \$ | 15,647 |
| Other | | 1,500 | | 706 | - | | \$ | 2,206 |
| Professional Development | | 5,888 | | - | - | | \$ | 5,888 |
| Purchased Services | | - | | - | - | | \$ | - |
| Textbooks | | - | | - | - | | \$ | - |
| Equipment/Furniture/Vehicles | | 180 | | - | 42,693 | | \$ | 42,873 |
| Computers | | - | | - | - | | \$ | - |
| Software | | - | | - | - | | \$ | - |
| Maintenance & Construction | | - | | - | - | | \$ | - |
| Non Personnel Total | Ion Personnel Total | | | \$ 1,975 | \$ 42,693 | | \$ | 66,614 |
| Grand Total | 41.50 | \$ 2,519,858 | 1.15 | \$ 63,653 | \$ 42,693 | 42.65 | \$ | 2,626,204 |

Middle Schools

Hayes Middle School

Location Number 416

Address: 1100 Texas St., NE

Albuquerque, NM 87110 Katrina Sisneros

Principal: Katrina Sisneros Phone: (505) 265-7741 Web Address: hayes.aps.edu

Enrollment: 339

Home of the Huskies - "Together Everyone Achieves More (T.E.A.M.)"



| Fiscal Year 2023 | Operational FTE | Operational BUDGET | Grants FTE | Grants BUDGET | Capital BUDGET | Total FTE | Total Budget |
|------------------------------------|---------------------|-----------------------|---------------|------------------|-------------------|--------------|-----------------|
| Personnel | | | | | | | |
| Teacher | 31.80 | \$ 1,913,197 | 2.90 | \$ 201,371 | \$ - | 34.70 | \$ 2,114,568 |
| Educational Assistant | 17.00 | 269,688 | - | - | - | 17.00 | \$ 269,688 |
| Library | 0.50 | 33,525 | 0.40 | 23,805 | - | 0.90 | \$ 57,330 |
| Principal / Assistant Principal | 2.00 | 219,912 | - | - | - | 2.00 | \$ 219,912 |
| Secretarial / Clerical / Technical | 2.00 | 54,927 | - | - | - | 2.00 | \$ 54,927 |
| Custodian | 4.00 | 122,880 | - | - | - | 4.00 | \$ 122,880 |
| Other | 3.71 | 169,990 | 1.79 | 81,180 | - | 5.50 | \$ 251,170 |
| Benefits | | 1,069,004 | | 99,854 | - | | \$ 1,168,858 |
| Personnel Total | 61.01 | \$ 3,853,123 | 5.09 | \$ 406,210 | \$ - | 66.10 | \$ 4,259,333 |
| Non-Personnel | | | | | | | |
| Supplies & Materials | | \$ 15,510 | | \$ 39,687 | \$ - | | \$ 55,197 |
| Other | | 1,000 | | 6,800 | - | | \$ 7,800 |
| Professional Development | | 1,000 | | 54,722 | - | | \$ 55,722 |
| Purchased Services | | 4,000 | | 13,800 | - | | \$ 17,800 |
| Textbooks | | - | | - | - | | \$ - |
| Equipment/Furniture/Vehicles | | 1,115 | | - | 41,812 | | \$ 42,927 |
| Computers | | - | | - | 14,759 | | \$ 14,759 |
| Software | | - | | - | - | | \$ - |
| Maintenance & Construction | | _ | | - | - | | \$ - |
| Non Personnel Total | Non Personnel Total | | | \$ 115,009 | \$ 56,571 | | \$ 194,205 |
| Grand Total | 61.01 | \$ 3,875,748 | 5.09 | \$ 521,219 | \$ 56,571 | 66.10 | \$ 4,453,538 |

Jackson Middle School

Location Number 420

Address: 10600 Indian School Rd., NE

Albuquerque, NM 87112 Tracy Straub (505) 299-7377 Principal: Phone: Web Address: jackson.aps.edu

Enrollment: 433

Home of the Jaguars



| Fiscal Year 2023 | Operational FTE | Operational BUDGET | Grants FTE | Grants BUDGET | Capital BUDGET | Total FTE | Total Budget |
|------------------------------------|---------------------|-----------------------|---------------|------------------|-------------------|--------------|-----------------|
| Personnel | | | | | | | |
| Teacher | 27.92 | \$ 1,703,848 | 2.38 | \$ 154,344 | \$ - | 30.30 | \$ 1,858,192 |
| Educational Assistant | 5.00 | 79,320 | - | - | - | 5.00 | \$ 79,320 |
| Library | 0.50 | 33,525 | - | - | - | 0.50 | \$ 33,525 |
| Principal / Assistant Principal | 2.00 | 219,912 | - | - | - | 2.00 | \$ 219,912 |
| Secretarial / Clerical / Technical | 2.00 | 54,927 | - | - | - | 2.00 | \$ 54,927 |
| Custodian | 4.50 | 138,240 | - | - | - | 4.50 | \$ 138,240 |
| Other | 3.50 | 170,004 | 0.50 | 30,528 | - | 4.00 | \$ 200,532 |
| Benefits | | 920,879 | | 62,460 | - | | \$ 983,339 |
| Personnel Total | 45.42 | \$ 3,320,655 | 2.88 | \$ 247,332 | \$ - | 48.30 | \$ 3,567,987 |
| Non-Personnel | | | | | | | |
| Supplies & Materials | | \$ 21,898 | | \$ 1,424 | \$ - | | \$ 23,322 |
| Other | | - | | 2,313 | - | | \$ 2,313 |
| Professional Development | | 200 | | - | - | | \$ 200 |
| Purchased Services | | 3,812 | | - | - | | \$ 3,812 |
| Textbooks | | 150 | | - | - | | \$ 150 |
| Equipment/Furniture/Vehicles | | 1,225 | | - | 98,790 | | \$ 100,015 |
| Computers | | - | | - | - | | \$ - |
| Software | | - | | - | - | | \$ - |
| Maintenance & Construction | | - | | - | - | | \$ - |
| Non Personnel Total | Ion Personnel Total | | | \$ 3,737 | \$ 98,790 | | \$ 129,812 |
| Grand Total | 45.42 | \$ 3,347,940 | 2.88 | \$ 251,069 | \$ 98,790 | 48.30 | \$ 3,697,799 |

Jefferson Middle School

Location Number 425

Address: 712 Girard Blvd., NE

Albuquerque, NM 87106 Trini Gallegos (505) 255-8691 Principal: Phone: Web Address: jefferson.aps.edu

Enrollment: 716

Home of the Jets



| Fiscal Year 2023 | Operational FTE | Operational BUDGET | Grants FTE | Grants BUDGET | Capital BUDGET | Total FTE | Total Budget |
|------------------------------------|--------------------|-----------------------|---------------|------------------|-------------------|--------------|-----------------|
| Personnel | | | | | | | |
| Teacher | 49.90 | \$ 3,118,337 | 0.60 | \$ 46,896 | \$ - | 50.50 | \$ 3,165,233 |
| Educational Assistant | 8.30 | 135,788 | - | - | - | 8.30 | \$ 135,788 |
| Library | 1.00 | 67,050 | - | - | - | 1.00 | \$ 67,050 |
| Principal / Assistant Principal | 2.00 | 219,912 | - | - | - | 2.00 | \$ 219,912 |
| Secretarial / Clerical / Technical | 3.00 | 84,273 | - | - | - | 3.00 | \$ 84,273 |
| Custodian | 5.50 | 168,960 | - | - | - | 5.50 | \$ 168,960 |
| Other | 5.28 | 260,764 | 1.02 | 41,741 | - | 6.30 | \$ 302,505 |
| Benefits | | 1,556,696 | | 35,227 | - | | \$ 1,591,923 |
| Personnel Total | 74.98 | \$ 5,611,780 | 1.62 | \$ 123,864 | \$ - | 76.60 | \$ 5,735,644 |
| Non-Personnel | | | | | | | |
| Supplies & Materials | | \$ 30,000 | | \$ 8,286 | \$ - | | \$ 38,286 |
| Other | | - | | 2,417 | - | | \$ 2,417 |
| Professional Development | | 4,000 | | 14,970 | - | | \$ 18,970 |
| Purchased Services | | 11,000 | | - | - | | \$ 11,000 |
| Textbooks | | 2,630 | | - | - | | \$ 2,630 |
| Equipment/Furniture/Vehicles | | 3,541 | | - | 68,840 | | \$ 72,381 |
| Computers | | - | | - | - | | \$ - |
| Software | | 3,256 | | - | - | | \$ 3,256 |
| Maintenance & Construction | | - | | - | - | | \$ - |
| Non Personnel Total | | \$ 54,427 | | \$ 25,673 | \$ 68,840 | | \$ 148,940 |
| Grand Total | 74.98 | \$ 5,666,207 | 1.62 | \$ 149,537 | \$ 68,840 | 76.60 | \$ 5,884,584 |

Kennedy Middle School

Location Number 427

Address: 721 Tomasita, NE

Albuquerque, NM 87123 Laura Chang (505) 298-6701 Principal: Phone: Web Address: kennedy.aps.edu

Enrollment: *362*

Home of the Cougars



| Fiscal Year 2023 | Operational FTE | Operational BUDGET | Grants FTE | Grants BUDGET | Capital BUDGET | Total FTE | Total Budget |
|------------------------------------|--------------------|-----------------------|---------------|------------------|-------------------|--------------|-----------------|
| Personnel | | | | | | | |
| Teacher | 31.05 | \$ 1,859,543 | 2.90 | \$ 186,080 | \$ - | 33.95 | \$ 2,045,623 |
| Educational Assistant | 8.00 | 126,912 | - | - | - | 8.00 | \$ 126,912 |
| Library | 0.50 | 33,525 | - | - | - | 0.50 | \$ 33,525 |
| Principal / Assistant Principal | 2.00 | 219,912 | - | - | - | 2.00 | \$ 219,912 |
| Secretarial / Clerical / Technical | 2.00 | 54,927 | - | - | - | 2.00 | \$ 54,927 |
| Custodian | 4.50 | 138,240 | - | - | - | 4.50 | \$ 138,240 |
| Other | 3.50 | 190,935 | 0.50 | 25,271 | - | 4.00 | \$ 216,206 |
| Benefits | | 1,007,296 | | 68,653 | - | | \$ 1,075,949 |
| Personnel Total | 51.55 | \$ 3,631,290 | 3.40 | \$ 280,004 | \$ - | 54.95 | \$ 3,911,294 |
| Non-Personnel | | | | | | | |
| Supplies & Materials | | \$ 15,316 | | \$ 1,815 | \$ - | | \$ 17,131 |
| Other | | - | | 2,346 | - | | \$ 2,346 |
| Professional Development | | 3,526 | | - | - | | \$ 3,526 |
| Purchased Services | | 5,000 | | 1,375 | - | | \$ 6,375 |
| Textbooks | | 1,000 | | - | - | | \$ 1,000 |
| Equipment/Furniture/Vehicles | | - | | - | 10,144 | | \$ 10,144 |
| Computers | | - | | - | - | | \$ - |
| Software | | - | | - | - | _ | \$ - |
| Maintenance & Construction | | - | | - | - | | \$ - |
| Non Personnel Total | | \$ 24,842 | | \$ 5,536 | \$ 10,144 | | \$ 40,522 |
| Grand Total | 51.55 | \$ 3,656,132 | 3.40 | \$ 285,540 | \$ 10,144 | 54.95 | \$ 3,951,816 |

Roosevelt Middle School

Location Number 452

Address:

11799 State Highway 14S Tijeras, NM 87059 David Roberts Principal: Phone: (505) 281-3316 Web Address: roosevelt.aps.edu

Enrollment: *385*

Home of the Rams - "Together We Make A Difference"



| Fiscal Year 2023 | Operational FTE | Operational BUDGET | Grants FTE | Grants BUDGET | Capital BUDGET | Total FTE | Total Budget |
|------------------------------------|--------------------|-----------------------|---------------|------------------|-------------------|--------------|-----------------|
| Personnel | | | | | | | |
| Teacher | 28.20 | \$ 1,730,964 | - | \$ - | \$ - | 28.20 | \$ 1,730,964 |
| Educational Assistant | 7.00 | 111,048 | - | - | - | 7.00 | \$ 111,048 |
| Library | 0.50 | 33,525 | - | - | - | 0.50 | \$ 33,525 |
| Principal / Assistant Principal | 2.00 | 219,912 | - | - | - | 2.00 | \$ 219,912 |
| Secretarial / Clerical / Technical | 2.00 | 54,927 | - | - | - | 2.00 | \$ 54,927 |
| Custodian | 4.00 | 122,880 | - | - | - | 4.00 | \$ 122,880 |
| Other | 2.50 | 149,297 | 0.50 | 12,653 | - | 3.00 | \$ 161,950 |
| Benefits | | 928,335 | | 3,206 | - | | \$ 931,541 |
| Personnel Total | 46.20 | \$ 3,350,888 | 0.50 | \$ 15,859 | - \$ | 46.70 | \$ 3,366,747 |
| Non-Personnel | | | | | | | |
| Supplies & Materials | | \$ 11,831 | | \$ 75 | \$ - | | \$ 11,906 |
| Other | | 3,135 | | - | - | | \$ 3,135 |
| Professional Development | | - | | - | - | | \$ - |
| Purchased Services | | 5,000 | | - | - | | \$ 5,000 |
| Textbooks | | 1,100 | | - | - | | \$ 1,100 |
| Equipment/Furniture/Vehicles | | - | | - | 12,002 | | \$ 12,002 |
| Computers | | - | | - | - | | \$ - |
| Software | | 2,200 | | - | - | | \$ 2,200 |
| Maintenance & Construction | | - | | - | - | | \$ - |
| Non Personnel Total | on Personnel Total | | | \$ 75 | \$ 12,002 | | \$ 35,343 |
| Grand Total | 46.20 | \$ 3,374,154 | 0.50 | \$ 15,934 | \$ 12,002 | 46.70 | \$ 3,402,090 |

Van Buren Middle School

Location Number 460

Address: 700 Louisiana Blvd., SE

Albuquerque, NM 87108 San Juan Mendoza

Principal: San Juan Mendoza Phone: (505) 268-3833 Web Address: vanburen.aps.edu

Enrollment: 403

Home of the Falcons



| Fiscal Year 2023 | Operational FTE | Operational BUDGET | Grants FTE | Grants BUDGET | Capital BUDGET | Total FTE | Total Budget |
|------------------------------------|--------------------|-----------------------|---------------|------------------|-------------------|--------------|-----------------|
| Personnel | | | | | | | |
| Teacher | 30.00 | \$ 1,785,112 | 1.75 | \$ 126,830 | \$ - | 31.75 | \$ 1,911,942 |
| Educational Assistant | 4.00 | 63,456 | 2.00 | 37,190 | - | 6.00 | \$ 100,646 |
| Library | 0.50 | 33,525 | 0.50 | 35,000 | - | 1.00 | \$ 68,525 |
| Principal / Assistant Principal | 3.00 | 319,088 | - | - | - | 3.00 | \$ 319,088 |
| Secretarial / Clerical / Technical | 2.00 | 54,927 | - | - | - | 2.00 | \$ 54,927 |
| Custodian | 5.00 | 153,600 | - | - | - | 5.00 | \$ 153,600 |
| Other | 3.75 | 179,760 | 18.25 | 190,055 | - | 22.00 | \$ 369,815 |
| Benefits | | 993,981 | | 142,001 | - | | \$ 1,135,982 |
| Personnel Total | 48.25 | \$ 3,583,449 | 22.50 | \$ 531,076 | \$ - | 70.75 | \$ 4,114,525 |
| Non-Personnel | | | | | | | |
| Supplies & Materials | | \$ 13,908 | | \$ 4,225 | \$ - | | \$ 18,133 |
| Other | | 2,000 | | 12,262 | - | | \$ 14,262 |
| Professional Development | | 7,000 | | 47,014 | - | | \$ 54,014 |
| Purchased Services | | 10,000 | | 6,900 | - | | \$ 16,900 |
| Textbooks | | 514 | | - | - | | \$ 514 |
| Equipment/Furniture/Vehicles | | 3,115 | | 20,000 | 32,093 | | \$ 55,208 |
| Computers | | - | | - | - | | \$ - |
| Software | | 10,500 | | 9,000 | - | | \$ 19,500 |
| Maintenance & Construction | | - | | - | - | | \$ - |
| Non Personnel Total | | \$ 47,037 | | \$ 99,401 | \$ 32,093 | | \$ 178,531 |
| Grand Total | 48.25 | \$ 3,630,486 | 22.50 | \$ 630,477 | \$ 32,093 | 70.75 | \$ 4,293,056 |

Washington Middle School

Location Number 465 **Address:** 1101 Park, SW

Albuquerque, NM 87102 Modesta Hernandez

Principal: Modesta Hernandez
Phone: (505) 764-2000
Web Address: washington.aps.edu

Enrollment: 382

Home of the Washington Raiders



| Fiscal Year 2023 | Operational FTE | Operational BUDGET | Grants FTE | Grants BUDGET | Capital BUDGET | Total FTE | Total Budget |
|------------------------------------|--------------------|-----------------------|---------------|------------------|-------------------|--------------|-----------------|
| Personnel | | | | | | | |
| Teacher | 28.20 | \$ 1,681,980 | 2.00 | \$ 121,871 | \$ - | 30.20 | \$ 1,803,851 |
| Educational Assistant | 3.00 | 47,592 | 1.00 | 20,425 | - | 4.00 | \$ 68,017 |
| Library | 0.50 | 33,525 | - | - | - | 0.50 | \$ 33,525 |
| Principal / Assistant Principal | 1.50 | 170,324 | - | - | - | 1.50 | \$ 170,324 |
| Secretarial / Clerical / Technical | 2.00 | 54,927 | - | - | - | 2.00 | \$ 54,927 |
| Custodian | 4.00 | 122,880 | - | - | - | 4.00 | \$ 122,880 |
| Other | 4.50 | 213,339 | 0.75 | 50,344 | - | 5.25 | \$ 263,683 |
| Benefits | | 891,665 | | 69,320 | - | | \$ 960,985 |
| Personnel Total | 43.70 | \$ 3,216,232 | 3.75 | \$ 261,960 | \$ - | 47.45 | \$ 3,478,192 |
| Non-Personnel | | | | | | | |
| Supplies & Materials | | \$ 17,360 | | \$ 576 | \$ - | | \$ 17,936 |
| Other | | - | | 1,892 | - | | \$ 1,892 |
| Professional Development | | 15,543 | | 15,100 | - | | \$ 30,643 |
| Purchased Services | | - | | - | - | | \$ - |
| Textbooks | | 2,000 | | - | - | | \$ 2,000 |
| Equipment/Furniture/Vehicles | | 1,311 | | - | 60,386 | | \$ 61,697 |
| Computers | | 3,000 | | - | - | | \$ 3,000 |
| Software | | 7,000 | | 350 | - | | \$ 7,350 |
| Maintenance & Construction | | - | | - | - | | \$ - |
| Non Personnel Total | | \$ 46,214 | | \$ 17,918 | \$ 60,386 | | \$ 124,518 |
| Grand Total | 43.70 | \$ 3,262,446 | 3.75 | \$ 279,878 | \$ 60,386 | 47.45 | \$ 3,602,710 |

Wilson Middle School

Location Number 470

Address: 1138 Cardenas Drive, SE

Albuquerque, NM 87108 Matthew Burrows

Principal: Matthew Burrow (505) 268-3961 Web Address: wilson.aps.edu

Enrollment: 405

Home of the Wildcats



| Fiscal Year 2023 | Operational FTE | Operational BUDGET | Grants FTE | Grants BUDGET | Capital BUDGET | Total FTE | Total Budget |
|------------------------------------|--------------------|-----------------------|---------------|------------------|-------------------|--------------|-----------------|
| Personnel | | | | | | | |
| Teacher | 35.40 | \$ 2,075,616 | 2.40 | \$ 229,636 | \$ - | 37.80 | \$ 2,305,252 |
| Educational Assistant | 12.00 | 190,356 | - | - | - | 12.00 | \$ 190,356 |
| Library | 0.50 | 33,525 | 0.50 | 34,234 | - | 1.00 | \$ 67,759 |
| Principal / Assistant Principal | 2.00 | 219,912 | - | - | - | 2.00 | \$ 219,912 |
| Secretarial / Clerical / Technical | 2.00 | 54,927 | - | - | - | 2.00 | \$ 54,927 |
| Custodian | 4.00 | 122,880 | - | - | - | 4.00 | \$ 122,880 |
| Other | 3.50 | 153,528 | 1.50 | 81,938 | - | 5.00 | \$ 235,466 |
| Benefits | | 1,094,116 | | 116,136 | | | \$ 1,210,252 |
| Personnel Total | 59.40 | \$ 3,944,860 | 4.40 | \$ 461,944 | \$ - | 63.80 | \$ 4,406,804 |
| Non-Personnel | | | | | | | |
| Supplies & Materials | | \$ 17,991 | | \$ 31,367 | \$ - | | \$ 49,358 |
| Other | | - | | 2,624 | - | | \$ 2,624 |
| Professional Development | | 11,367 | | 46,000 | - | | \$ 57,367 |
| Purchased Services | | - | | - | - | | \$ - |
| Textbooks | | 140 | | - | - | | \$ 140 |
| Equipment/Furniture/Vehicles | | 243 | | 7,000 | 29,707 | | \$ 36,950 |
| Computers | | - | | - | - | | \$ - |
| Software | | 10,730 | | 7,000 | - | | \$ 17,730 |
| Maintenance & Construction | | - | | - | - | | \$ - |
| Non Personnel Total | | \$ 40,471 | | \$ 93,991 | \$ 29,707 | | \$ 164,169 |
| Grand Total | 59.40 | \$ 3,985,331 | 4.40 | \$ 555,935 | \$ 29,707 | 63.80 | \$ 4,570,973 |

High Schools

Albuquerque High School

Location Number 590

Address: 800 Odelia Rd., NE

Albuquerque, NM 87102 Ryan Homistek

Principal: Ryan Homistek **Phone:** (505) 843-6400

Web Address: albuquerquehigh.aps.edu

Enrollment: 1,867

Home of the Bulldogs



| Fiscal Year 2023 | Operational FTE | Operational BUDGET | Grants FTE | Grants BUDGET | Capital BUDGET | Total FTE | Total Budget |
|------------------------------------|--------------------|-----------------------|---------------|------------------|-------------------|--------------|------------------|
| Personnel | | | | | | | |
| Teacher | 116.50 | \$ 7,194,979 | 3.00 | \$ 165,502 | \$ - | 119.50 | \$ 7,360,481 |
| Educational Assistant | 17.00 | 273,839 | - | - | - | 17.00 | \$ 273,839 |
| Library | 2.00 | 86,081 | - | - | - | 2.00 | \$ 86,081 |
| Principal / Assistant Principal | 4.00 | 451,002 | - | - | - | 4.00 | \$ 451,002 |
| Secretarial / Clerical / Technical | 10.00 | 262,652 | - | - | - | 10.00 | \$ 262,652 |
| Custodian | 10.00 | 307,200 | - | - | - | 10.00 | \$ 307,200 |
| Other | 15.95 | 936,460 | 2.00 | 91,498 | - | 17.95 | \$ 1,027,958 |
| Benefits | | 3,640,277 | | 91,767 | | | \$ 3,732,044 |
| Personnel Total | 175.45 | \$ 13,152,490 | 5.00 | \$ 348,767 | \$ - | 180.45 | \$ 13,501,257 |
| Non-Personnel | | | | | | | |
| Supplies & Materials | | \$ 87,271 | | \$ 15,178 | \$ - | | \$ 102,449 |
| Other | | 5,000 | | 4,433 | - | | \$ 9,433 |
| Professional Development | | 15,000 | | 5,000 | - | | \$ 20,000 |
| Purchased Services | | 34,000 | | 12,342 | - | | \$ 46,342 |
| Textbooks | | 37,514 | | 3,700 | - | | \$ 41,214 |
| Equipment/Furniture/Vehicles | | 48,047 | | - | 213,064 | | \$ 261,111 |
| Computers | | 17,500 | | - | - | | \$ 17,500 |
| Software | | 3,000 | | 9,000 | - | | \$ 12,000 |
| Maintenance & Construction | | - | | - | - | | \$ - |
| Non Personnel Total | | \$ 247,332 | | \$ 49,653 | \$ 213,064 | | \$ 510,049 |
| Grand Total | 175.45 | \$ 13,399,822 | 5.00 | \$ 398,420 | \$ 213,064 | 180.45 | \$ 14,011,306 |

Highland High School

Location Number 520

Address: 4700 Coal Avenue, SE

Albuquerque, NM 87108 Marco Harris

Principal: Marco Harris
Phone: (505) 265-3711
Web Address: highland.aps.edu

Enrollment: 1,158

Home of the Hornets - "Motivate, Educate, Graduate!"



| Fiscal Year 2023 | Operational FTE | Operational BUDGET | Grants FTE | Grants BUDGET | Capital BUDGET | Total FTE | Total Budget |
|------------------------------------|--------------------|-----------------------|---------------|------------------|-------------------|--------------|------------------|
| Personnel | | | | | | | |
| Teacher | 82.64 | \$ 5,052,105 | 4.15 | \$ 249,671 | \$ - | 86.79 | \$ 5,301,776 |
| Educational Assistant | 26.00 | 412,438 | - | - | - | 26.00 | \$ 412,438 |
| Library | 2.00 | 86,081 | 0.20 | 14,324 | - | 2.20 | \$ 100,405 |
| Principal / Assistant Principal | 3.25 | 370,152 | - | - | - | 3.25 | \$ 370,152 |
| Secretarial / Clerical / Technical | 5.00 | 142,021 | - | - | - | 5.00 | \$ 142,021 |
| Custodian | 12.00 | 368,640 | - | - | - | 12.00 | \$ 368,640 |
| Other | 16.15 | 925,865 | 2.00 | 80,201 | - | 18.15 | \$ 1,006,066 |
| Benefits | - | 2,810,991 | | 123,886 | - | | \$ 2,934,877 |
| Personnel Total | 147.04 | \$ 10,168,293 | 6.35 | \$ 468,082 | \$ - | 153.39 | \$ 10,636,375 |
| Non-Personnel | | | | | | | |
| Supplies & Materials | | \$ 27,008 | | \$ 600 | \$ - | | \$ 27,608 |
| Other | | 5,000 | | 1,273 | - | | \$ 6,273 |
| Professional Development | | 736 | | - | - | | \$ 736 |
| Purchased Services | | 8,000 | | - | - | | \$ 8,000 |
| Textbooks | | 6,426 | | - | - | | \$ 6,426 |
| Equipment/Furniture/Vehicles | | 16,567 | | - | 79,764 | | \$ 96,331 |
| Computers | | - | | - | - | | \$ - |
| Software | | 28,000 | | - | - | | \$ 28,000 |
| Maintenance & Construction | | - | | - | - | | \$ - |
| Non Personnel Total | | \$ 91,737 | | \$ 1,873 | \$ 79,764 | | \$ 173,374 |
| Grand Total | 147.04 | \$ 10,260,030 | 6.35 | \$ 469,955 | \$ 79,764 | 153.39 | \$ 10,809,749 |

Manzano High School

Location Number 530

Address: 12200 Lomas Blvd., NE

Albuquerque, NM 87112 Rachel Vigil (505) 292-0090 Principal: Phone: Web Address: manzano.aps.edu

Enrollment: *1,346*

Home of the Monarchs



| Fiscal Year 2023 | Operational FTE | Operational BUDGET | Grants FTE | Grants BUDGET | Capital BUDGET | Total FTE | Total |
|------------------------------------|--------------------|-----------------------|---------------|------------------|-------------------|--------------|------------------|
| Danasanasi | FIE | BUDGET | FIE | BUDGET | BUDGET | FIE | Budget |
| Personnel | | | | | | | |
| Teacher | 88.63 | \$ 5,453,608 | 3.20 | \$ 186,585 | \$ - | 91.83 | \$ 5,640,193 |
| Educational Assistant | 27.00 | 428,301 | 1.00 | 20,000 | - | 28.00 | \$ 448,301 |
| Library | 2.00 | 86,081 | - | - | - | 2.00 | \$ 86,081 |
| Principal / Assistant Principal | 4.00 | 451,002 | - | - | - | 4.00 | \$ 451,002 |
| Secretarial / Clerical / Technical | 7.00 | 191,061 | - | - | - | 7.00 | \$ 191,061 |
| Custodian | 10.00 | 307,200 | - | - | - | 10.00 | \$ 307,200 |
| Other | 17.20 | 1,023,996 | 2.25 | 84,791 | - | 19.45 | \$ 1,108,787 |
| Benefits | | 3,036,645 | | 115,698 | | | \$ 3,152,343 |
| Personnel Total | 155.83 | \$ 10,977,894 | 6.45 | \$ 407,074 | \$ - | 162.28 | \$ 11,384,968 |
| Non-Personnel | | | | | | | |
| Supplies & Materials | | \$ 40,312 | | \$ 11,313 | \$ - | | \$ 51,625 |
| Other | | 6,513 | | 8,000 | - | | \$ 14,513 |
| Professional Development | | 7,800 | | 26,300 | - | | \$ 34,100 |
| Purchased Services | | 15,000 | | - | - | | \$ 15,000 |
| Textbooks | | 3,240 | | - | - | | \$ 3,240 |
| Equipment/Furniture/Vehicles | | 5,993 | | - | 34,633 | | \$ 40,626 |
| Computers | | 11,964 | | - | - | | \$ 11,964 |
| Software | | 19,495 | | 1,150 | - | | \$ 20,645 |
| Maintenance & Construction | | - | | - | 56,391 | | \$ 56,391 |
| Non Personnel Total | | \$ 110,317 | | \$ 46,763 | \$ 91,024 | | \$ 248,104 |
| Grand Total | 155.83 | \$ 11,088,211 | 6.45 | \$ 453,837 | \$ 91,024 | 162.28 | \$ 11,633,072 |

Schools of Choice

Transition Services

Location Number 192

Address:

1100 Cardenas Dr., SE Albuquerque, NM 87108 Lila Ramirez

Principal: Phone: (505) 872-6800

Web Address: transitionservices.aps.edu

Enrollment: 170

Helping students learn to help themselves



| | Operational | Operational | Grants | Grants | Capital | Total | Total |
|------------------------------------|-------------|--------------|--------|-----------|-----------|-------|-----------------|
| Fiscal Year 2023 | FTE | BUDGET | FTE | BUDGET | BUDGET | FTE | Budget |
| Personnel | | | | | | | |
| Teacher | 18.50 | \$ 1,036,584 | - | \$ - | \$ - | 18.50 | \$ 1,036,584 |
| Educational Assistant | - | - | - | - | - | - | \$ - |
| Library | - | - | - | - | - | - | \$ - |
| Principal / Assistant Principal | - | - | - | - | - | - | \$ - |
| Secretarial / Clerical / Technical | - | - | - | - | - | - | \$ - |
| Custodian | - | - | - | - | - | - | \$ - |
| Other | 0.25 | 14,648 | 0.50 | 13,069 | - | 0.75 | \$ 27,717 |
| Benefits | | 405,166 | | 3,131 | | | \$ 408,297 |
| Personnel Total | 18.75 | \$ 1,456,398 | 0.50 | \$ 16,200 | \$ - | 19.25 | \$ 1,472,598 |
| Non-Personnel | | | | | | | |
| Supplies & Materials | | \$ 18,000 | | \$ - | \$ - | | \$ 18,000 |
| Other | | 8,000 | | - | - | | \$ 8,000 |
| Professional Development | | 55,000 | | - | - | | \$ 55,000 |
| Purchased Services | | 4,100 | | - | - | | \$ 4,100 |
| Textbooks | | - | | - | - | | \$ - |
| Equipment/Furniture/Vehicles | | 13,510 | | - | 12,233 | | \$ 25,743 |
| Computers | | 4,919 | | - | - | | \$ 4,919 |
| Software | | 5,088 | | - | - | | \$ 5,088 |
| Maintenance & Construction | | - | | - | - | | \$ - |
| Non Personnel Total | | \$ 108,617 | | \$ - | \$ 12,233 | | \$ 120,850 |
| Grand Total | 18.75 | \$ 1,565,015 | 0.50 | \$ 16,200 | \$ 12,233 | 19.25 | \$ 1,593,448 |

Learning Zone: 2

Associate Superintendent . - Learning Zone 2



6400 Uptown Blvd NE, Suite 600 East

A vertical approach to education. Learning Zone 2 includes Atrisco Heritage Academy HIgh School, Rio Grande High School and West Mesa High School and their feeder schools.

Zone 2022/2023 Theory of Action



Zone 2 Mission: Graduation with Opportunities

Zone 2 Vision: Build leaders and involve community to provide the best education for all students

This year we will measure the effectiveness of our principals by improving state testing NMASSA score proficiency but we will also use the school performance framework and the Data review (Scorecard) to monitor progress and growth over the course of the school year. Each principal will receive individualized coaching throughout the course of the year that will also summarize growth over the year.



Zone 2 Work Defined

Zone 2 Budget: Salaries \$446,801

Non-Salary Accounts \$43,763

These non-salary accounts are used to support work in the zone including *additional* principal professional development, zone associate superintendent team (including PSS) professional development, and general supplies and materials. We support our principals with our Theory of Action and our Zone focus.

Elementary Schools

Adobe Acres Elementary School

Location Number 206

Address: 1724 Camino Del Valle, SW

Albuquerque, NM 87105

Principal: Dorene Baca
Phone: (505) 877-4799
Web Address: adobeacres.aps.edu

Enrollment: 302

Home of the Thunderbirds



| Fiscal Year 2023 | Operational FTE | C | Operational BUDGET | Grants FTE | Grants BUDGE | | Capital BUDGET | Total FTE | Total Budget |
|----------------------------------|---------------------|----|-----------------------|---------------|-----------------|-----|-------------------|--------------|-----------------|
| Personnel | | | | | | | | | |
| Teacher | 21.49 | \$ | 1,336,866 | 3.11 | \$ 208,1 | 60 | \$ - | 24.60 | \$ 1,545,026 |
| Educational Assistant | 7.00 | | 123,716 | 3.00 | 61,4 | 95 | - | 10.00 | \$ 185,211 |
| Library | 1.00 | | 67,050 | - | | - | - | 1.00 | \$ 67,050 |
| Principal / Assistant Principal | 1.00 | | 103,882 | - | | - | - | 1.00 | \$ 103,882 |
| Secretarial / Clerical / Technic | 2.00 | | 54,927 | - | | - | - | 2.00 | \$ 54,927 |
| Custodian | 4.50 | | 138,240 | - | | - | - | 4.50 | \$ 138,240 |
| Other | 3.01 | | 156,814 | 0.99 | 52,2 | 207 | - | 4.00 | \$ 209,021 |
| Benefits | | | 761,633 | | 119,5 | 48 | | | \$ 881,181 |
| Personnel Total | 40.00 | \$ | 2,743,128 | 7.10 | \$ 441,4 | 10 | \$ - | 47.10 | \$ 3,184,538 |
| Non-Personnel | | | | | | | | | |
| Supplies & Materials | | \$ | 13,217 | | \$ 2,5 | 00 | \$ - | | \$ 15,717 |
| Other | | | 6,481 | | 11,7 | '82 | - | | \$ 18,263 |
| Professional Development | | | 4,500 | | 9,9 | 63 | - | | \$ 14,463 |
| Purchased Services | | | 2,445 | | 1,8 | 50 | - | | \$ 4,295 |
| Textbooks | | | 1,005 | | 5,4 | 61 | - | | \$ 6,466 |
| Equipment/Furniture/Vehicles | | | 900 | | | - | 46,844 | | \$ 47,744 |
| Computers | | | - | | | - | - | | \$ - |
| Software | | | 650 | | 9,0 | 000 | - | | \$ 9,650 |
| Maintenance & Construction | | | - | | | - | - | | \$ - |
| Non Personnel Total | Non Personnel Total | | 29,198 | | \$ 40,5 | 556 | \$ 46,844 | | \$ 116,598 |
| Grand Total | 40.00 | \$ | 2,772,326 | 7.10 | \$ 481,9 | 66 | \$ 46,844 | 47.10 | \$ 3,301,136 |

Alamosa Elementary School

Location Number 210

Address: 6500 Sunset Gardens Rd., SW

Albuquerque, NM 87105 Alvaro Ramazzini

Principal: Alvaro Ramazzin
Phone: (505) 836-0288
Web Address: alamosa.aps.edu

Enrollment: 373

Home of the Bobcats - "Striving to educate the best in the Southwest"



| Fiscal Year 2023 | Operational FTE | Operational BUDGET | Grants FTE | Grants BUDGET | Capital BUDGET | Total FTE | Total Budget |
|----------------------------------|--------------------|-----------------------|---------------|------------------|-------------------|--------------|-----------------|
| Personnel | | | | | | | |
| Teacher | 28.73 | \$ 1,793,038 | 2.18 | \$ 139,954 | \$ - | 30.91 | \$ 1,932,992 |
| Educational Assistant | 8.00 | 136,413 | 0.50 | 8,229 | - | 8.50 | \$ 144,642 |
| Library | 0.50 | 33,525 | 0.50 | 29,498 | - | 1.00 | \$ 63,023 |
| Principal / Assistant Principal | 2.00 | 190,122 | - | - | - | 2.00 | \$ 190,122 |
| Secretarial / Clerical / Technic | 2.00 | 54,927 | - | - | - | 2.00 | \$ 54,927 |
| Custodian | 4.00 | 122,880 | - | - | - | 4.00 | \$ 122,880 |
| Other | 2.50 | 107,914 | 0.50 | 24,133 | - | 3.00 | \$ 132,047 |
| Benefits | | 938,003 | | 81,064 | | | \$ 1,019,067 |
| Personnel Total | 47.73 | \$ 3,376,822 | 3.68 | \$ 282,878 | \$0 | 51.41 | \$ 3,659,700 |
| Non-Personnel | | | | | | | |
| Supplies & Materials | | \$ 13,228 | | \$ 284 | \$ - | | \$ 13,512 |
| Other | | - | | 2,417 | - | | \$ 2,417 |
| Professional Development | | 6,036 | | - | - | | \$ 6,036 |
| Purchased Services | | 2,063 | | - | - | | \$ 2,063 |
| Textbooks | | 500 | | - | - | | \$ 500 |
| Equipment/Furniture/Vehicles | | 500 | | - | 53,401 | | \$ 53,901 |
| Computers | | - | | - | - | | \$ - |
| Software | | 3,048 | | 3,525 | - | | \$ 6,573 |
| Maintenance & Construction | | - | | - | - | | \$ - |
| Non Personnel Total | | \$ 25,375 | | \$ 6,226 | \$ 53,401 | | \$ 85,002 |
| Grand Total | 47.73 | \$ 3,402,197 | 3.68 | \$ 289,104 | \$ 53,401 | 51.41 | \$ 3,744,702 |

Armijo Elementary School

Location Number 215

1440 Gatewood Road, SW **Address:**

Albuquerque, NM 87105 Angelica Portillo (505) 877-0710 Principal: Phone: Web Address: armijo.aps.edu

Enrollment: 242

Home of the Roadrunners



| Fiscal Year 2023 | Operational FTE | perational BUDGET | Grants FTE | Grants BUDGET | Capital BUDGET | Total FTE | Total Budget |
|----------------------------------|--------------------|----------------------|---------------|------------------|-------------------|--------------|-----------------|
| Personnel | | | | | | | |
| Teacher | 19.52 | \$ 1,295,166 | 2.88 | \$ 182,314 | \$ - | 22.40 | \$ 1,477,480 |
| Educational Assistant | 7.50 | 140,622 | 4.50 | 73,324 | - | 12.00 | \$ 213,946 |
| Library | 1.00 | 72,816 | - | - | - | 1.00 | \$ 72,816 |
| Principal / Assistant Principal | 1.00 | 108,520 | - | - | - | 1.00 | \$ 108,520 |
| Secretarial / Clerical / Technic | 2.00 | 56,574 | - | - | - | 2.00 | \$ 56,574 |
| Custodian | 3.50 | 110,747 | - | - | - | 3.50 | \$ 110,747 |
| Other | 3.25 | 143,989 | 0.25 | 25,006 | - | 3.50 | \$ 168,995 |
| Benefits | | 741,294 | | 102,108 | - | | \$ 843,402 |
| Personnel Total | 37.77 | \$ 2,669,728 | 7.63 | \$ 382,752 | \$ - | 45.40 | \$ 3,052,480 |
| Non-Personnel | | | | | | | |
| Supplies & Materials | | \$ 10,152 | | \$ 38,711 | \$ - | | \$ 48,863 |
| Other | | - | | 3,317 | - | | \$ 3,317 |
| Professional Development | | 5,208 | | 5,000 | - | | \$ 10,208 |
| Purchased Services | | - | | 25,206 | - | | \$ 25,206 |
| Textbooks | | - | | 3,000 | - | | \$ 3,000 |
| Equipment/Furniture/Vehicles | | 6,256 | | - | 7,592 | | \$ 13,848 |
| Computers | | - | | - | - | | \$ - |
| Software | | 691 | | 5,838 | - | | \$ 6,529 |
| Maintenance & Construction | | | | | 0 | | \$ 0 |
| Non Personnel Total | | \$ 22,307 | | \$ 81,072 | \$ 7,592 | | \$ 110,971 |
| Grand Total | 37.77 | \$ 2,692,035 | 7.63 | \$ 463,824 | \$ 7,592 | 45.40 | \$ 3,163,451 |

Atrisco Elementary School

Location Number 216

Address: 1201 Atrisco Road, SW

Albuquerque, NM 87105 Yvonne Salazar

Principal: Yvonne Salazar Phone: (505) 877-2772 Web Address: atrisco.aps.edu

Enrollment: 217

Home of the Panthers - "Preparing students today to meet their dreams tomorrow."



| Fiscal Year 2023 | Operational FTE | C | Operational BUDGET | Grants FTE | Grants BUDGET | Capital BUDGET | Total FTE | Total Budget |
|----------------------------------|--------------------|----|-----------------------|---------------|------------------|-------------------|--------------|-----------------|
| Personnel | | | | | | | | |
| Teacher | 23.85 | \$ | 1,503,138 | 3.10 | \$ 237,443 | \$ - | 26.95 | \$ 1,740,581 |
| Educational Assistant | 20.00 | | 327,773 | 2.50 | 59,729 | - | 22.50 | \$ 387,502 |
| Library | 0.50 | | 36,408 | 0.50 | 36,707 | - | 1.00 | \$ 73,115 |
| Principal / Assistant Principal | 1.00 | | 108,520 | - | - | - | 1.00 | \$ 108,520 |
| Secretarial / Clerical / Technic | 2.00 | | 56,574 | - | 1,000 | - | 2.00 | \$ 57,574 |
| Custodian | 3.50 | | 110,747 | - | - | - | 3.50 | \$ 110,747 |
| Other | 3.50 | | 179,834 | 1.00 | 70,203 | - | 4.50 | \$ 250,037 |
| Benefits | | | 892,900 | | 131,214 | - | | \$ 1,024,114 |
| Personnel Total | 54.35 | \$ | 3,215,894 | 7.10 | \$ 536,296 | \$ - | 61.45 | \$ 3,752,190 |
| Non-Personnel | | | | | | | | |
| Supplies & Materials | | \$ | 14,000 | | \$ 33,886 | \$ - | | \$ 47,886 |
| Other | | | 1,429 | | 2,580 | - | | \$ 4,009 |
| Professional Development | | | 2,500 | | 25,780 | - | | \$ 28,280 |
| Purchased Services | | | 1,021 | | 25,045 | - | | \$ 26,066 |
| Textbooks | | | - | | - | - | | \$ - |
| Equipment/Furniture/Vehicles | | | 1,420 | | 10,000 | 30,663 | | \$ 42,083 |
| Computers | | | - | | - | - | | \$ - |
| Software | | | - | | 14,500 | - | | \$ 14,500 |
| Maintenance & Construction | | | - | | - | - | | \$ - |
| Non Personnel Total | | \$ | 20,370 | | \$ 111,791 | \$ 30,663 | | \$ 162,824 |
| Grand Total | 54.35 | \$ | 3,236,264 | 7.10 | \$ 648,087 | \$ 30,663 | 61.45 | \$ 3,915,014 |

Barcelona Elementary School

Location Number 225

2311 Barcelona Road, SW **Address:**

Albuquerque, NM 87105 Rae Lynn Dooley (505) 877-0400 Principal: Phone: Web Address: barcelona.aps.edu

Enrollment: *246*

Home of the Bobcats



| Fiscal Year 2023 | Operational FTE | C | perational BUDGET | Grants FTE | Grants BUDGET | Capital UDGET | Total FTE | Total Budget |
|----------------------------------|--------------------|----|----------------------|---------------|------------------|------------------|--------------|-----------------|
| Personnel | | | | | | | | |
| Teacher | 18.10 | \$ | 1,212,917 | 1.00 | \$ 73,409 | \$ - | 19.10 | \$ 1,286,326 |
| Educational Assistant | 4.44 | | 82,170 | 2.06 | 47,760 | - | 6.50 | \$ 129,930 |
| Library | 0.50 | | 36,408 | - | - | - | 0.50 | \$ 36,408 |
| Principal / Assistant Principal | 1.00 | | 108,520 | - | - | - | 1.00 | \$ 108,520 |
| Secretarial / Clerical / Technic | 2.00 | | 56,574 | - | - | - | 2.00 | \$ 56,574 |
| Custodian | 3.00 | | 94,926 | - | - | - | 3.00 | \$ 94,926 |
| Other | 3.25 | | 145,522 | 0.25 | 13,046 | - | 3.50 | \$ 158,568 |
| Benefits | | | 667,642 | | 71,006 | - | | \$ 738,648 |
| Personnel Total | 32.29 | \$ | 2,404,679 | 3.31 | \$ 205,221 | \$ - | 35.60 | \$ 2,609,900 |
| Non-Personnel | | | | | | | | |
| Supplies & Materials | | \$ | 17,900 | | \$ 184 | \$ - | | \$ 18,084 |
| Other | | | - | | 1,555 | - | | \$ 1,555 |
| Professional Development | | | 1,495 | | 27,625 | - | | \$ 29,120 |
| Purchased Services | | | 3,000 | | - | - | | \$ 3,000 |
| Textbooks | | | 5,401 | | - | - | | \$ 5,401 |
| Equipment/Furniture/Vehicles | | | 8,082 | | - | 66,115 | | \$ 74,197 |
| Computers | | | - | | - | - | | \$ - |
| Software | | | 11,462 | | - | - | | \$ 11,462 |
| Maintenance & Construction | | | - | | - | - | | \$ - |
| Non Personnel Total | | \$ | 47,340 | | \$ 29,364 | \$ 66,115 | | \$ 142,819 |
| Grand Total | 32.29 | \$ | 2,452,019 | 3.31 | \$ 234,585 | \$ 66,115 | 35.60 | \$ 2,752,719 |

Carlos Rey Elementary School

Location Number 339

Address: 1215 Cerrillos Road, SW

Albuquerque, NM 87121 Judith Touloumis

Principal: Judith Touloumis
Phone: (505) 836-7738
Web Address: carlosrey.aps.edu

Enrollment: 489

Home of the Coyotes



| Fiscal Year 2023 | Operational | C | perational | Grants | | Grants | Capital | Total | Total |
|----------------------------------|-------------|----|------------|--------|----|---------|------------|-------|-----------------|
| ristai fedi 2025 | FTE | | BUDGET | FTE | E | BUDGET | BUDGET | FTE | Budget |
| Personnel | | | | | | | | | |
| Teacher | 34.60 | \$ | 2,241,734 | 3.00 | \$ | 268,283 | \$ - | 37.60 | \$ 2,510,017 |
| Educational Assistant | 11.00 | | 188,931 | 3.00 | | 54,966 | - | 14.00 | \$ 243,897 |
| Library | 1.00 | | 72,816 | - | | - | - | 1.00 | \$ 72,816 |
| Principal / Assistant Principal | 2.00 | | 198,610 | - | | - | - | 2.00 | \$ 198,610 |
| Secretarial / Clerical / Technic | 2.00 | | 56,574 | - | | - | - | 2.00 | \$ 56,574 |
| Custodian | 4.00 | | 126,568 | - | | - | - | 4.00 | \$ 126,568 |
| Other | 3.50 | | 173,566 | 1.50 | | 70,506 | - | 5.00 | \$ 244,072 |
| Benefits | | | 1,177,083 | | | 144,900 | - | | \$ 1,321,983 |
| Personnel Total | 58.10 | \$ | 4,235,882 | 7.50 | \$ | 538,655 | \$ - | 65.60 | \$ 4,774,537 |
| Non-Personnel | | | | | | | | | |
| Supplies & Materials | | \$ | 37,395 | | \$ | 8,146 | \$ - | | \$ 45,541 |
| Other | | | 31,500 | | | - | - | | \$ 31,500 |
| Professional Development | | | - | | | 2,868 | - | | \$ 2,868 |
| Purchased Services | | | 5,000 | | | - | - | | \$ 5,000 |
| Textbooks | | | - | | | - | - | | \$ - |
| Equipment/Furniture/Vehicles | | | 19,364 | | | - | 131,945 | | \$ 151,309 |
| Computers | | | - | | | - | - | | \$ - |
| Software | | | 12,838 | | | - | - | | \$ 12,838 |
| Maintenance & Construction | | | | | | - | - | | \$ - |
| Non Personnel Total | | \$ | 106,097 | | \$ | 11,014 | \$ 131,945 | | \$ 249,056 |
| Grand Total | 58.10 | \$ | 4,341,979 | 7.50 | \$ | 549,669 | \$ 131,945 | 65.60 | \$ 5,023,593 |

Chaparral Elementary School

Location Number 234

6325 Milne Road, NW **Address:**

Albuquerque, NM 87120 Felicia Mondragon (505) 831-3301 Principal: Phone: Web Address: chaparral.aps.edu

Enrollment: *564*

Home of the Roadrunner - Come and learn with me!



| Fiscal Year 2023 | Operational FTE | C | Operational BUDGET | Grants FTE | Grants BUDGET | Capital UDGET | Total FTE | Total Budget |
|----------------------------------|--------------------|----|-----------------------|---------------|------------------|------------------|--------------|-----------------|
| Personnel | | | | | | | | |
| Teacher | 43.60 | \$ | 2,608,631 | 4.20 | \$ 285,165 | \$ - | 47.80 | \$ 2,893,796 |
| Educational Assistant | 27.50 | | 445,761 | 5.00 | 103,965 | - | 32.50 | \$ 549,726 |
| Library | 1.00 | | 67,050 | - | - | - | 1.00 | \$ 67,050 |
| Principal / Assistant Principal | 2.00 | | 190,122 | - | - | - | 2.00 | \$ 190,122 |
| Secretarial / Clerical / Technic | 2.00 | | 54,927 | - | - | - | 2.00 | \$ 54,927 |
| Custodian | 5.50 | | 168,960 | - | - | - | 5.50 | \$ 168,960 |
| Other | 4.00 | | 209,067 | 1.00 | 64,918 | - | 5.00 | \$ 273,985 |
| Benefits | | | 1,441,369 | | 154,735 | - | | \$ 1,596,104 |
| Personnel Total | 85.60 | \$ | 5,185,887 | 10.20 | \$ 608,783 | \$ - | 95.80 | \$ 5,794,670 |
| Non-Personnel | | | | | | | | |
| Supplies & Materials | | \$ | 20,493 | | \$ 5,000 | \$ - | | \$ 25,493 |
| Other | | | - | | 2,024 | - | | \$ 2,024 |
| Professional Development | | | 9,000 | | 38,641 | - | | \$ 47,641 |
| Purchased Services | | | 5,863 | | 1,500 | - | | \$ 7,363 |
| Textbooks | | | - | | - | - | | \$ - |
| Equipment/Furniture/Vehicles | | | 120 | | - | 56,427 | | \$ 56,547 |
| Computers | | | - | | - | - | | \$ - |
| Software | | | - | | 5,000 | - | | \$ 5,000 |
| Maintenance & Construction | | | - | | - | - | | \$ - |
| Non Personnel Total | | \$ | 35,476 | | \$ 52,165 | \$ 56,427 | | \$ 144,068 |
| Grand Total | 85.60 | \$ | 5,221,363 | 10.20 | \$ 660,948 | \$ 56,427 | 95.80 | \$ 5,938,738 |

Edward Gonzales Elementary School

Location Number 262

Address: 554 90th Street, SW

Albuquerque, NM 87121 Lisa Ludvik

Principal: Lisa Ludvik Phone: (505) 831-6214

Web Address: edwardgonzales.aps.edu

Enrollment: 379

Home of the Pandas



| Fiscal Year 2023 | Operational FTE | perational BUDGET | Grants FTE | Grants BUDGET | Capital UDGET | Total FTE | Total Budget |
|----------------------------------|--------------------|----------------------|---------------|------------------|------------------|--------------|-----------------|
| Personnel | | | | | | | |
| Teacher | 28.60 | \$ 1,827,408 | 1.00 | \$ 73,411 | \$ - | 29.60 | \$ 1,900,819 |
| Educational Assistant | 7.00 | 111,548 | 1.00 | 18,028 | - | 8.00 | \$ 129,576 |
| Library | 0.65 | 47,330 | 0.35 | 25,813 | - | 1.00 | \$ 73,143 |
| Principal / Assistant Principal | 1.00 | 108,520 | - | - | - | 1.00 | \$ 108,520 |
| Secretarial / Clerical / Technic | 2.00 | 56,574 | - | - | - | 2.00 | \$ 56,574 |
| Custodian | 4.00 | 126,568 | - | - | - | 4.00 | \$ 126,568 |
| Other | 2.50 | 110,412 | 1.75 | 70,171 | - | 4.25 | \$ 180,583 |
| Benefits | | 918,443 | | 86,885 | - | | \$ 1,005,328 |
| Personnel Total | 45.75 | \$ 3,306,803 | 4.10 | \$ 274,308 | \$ - | 49.85 | \$ 3,581,111 |
| Non-Personnel | | | | | | | |
| Supplies & Materials | | \$ 22,877 | | \$ - | \$ - | | \$ 22,877 |
| Other | | 7,175 | | 2,074 | - | | \$ 9,249 |
| Professional Development | | 15,000 | | - | - | | \$ 15,000 |
| Purchased Services | | - | | 1,379 | - | | \$ 1,379 |
| Textbooks | | 4,000 | | - | - | | \$ 4,000 |
| Equipment/Furniture/Vehicles | | 55 | | - | 66,500 | | \$ 66,555 |
| Computers | | - | | - | - | | \$ - |
| Software | | 9,500 | | - | - | | \$ 9,500 |
| Maintenance & Construction | | - | | - | - | | \$ - |
| Non Personnel Total | | \$ 58,607 | | \$ 3,453 | \$ 66,500 | | \$ 128,560 |
| Grand Total | 45.75 | \$ 3,365,410 | 4.10 | \$ 277,761 | \$ 66,500 | 49.85 | \$ 3,709,671 |

Helen Cordero Primary School (K-2)

Location Number 395

8800 Eucariz SW 87121 **Address:**

Albuquerque, NM 87110 Alma Sanchez

Principal: Phone: (505) 833-5830 x60710 Web Address: helencordero.aps.edu

Enrollment: 382

Home of the Storyteller Turtle



| Fiscal Year 2023 | Operational FTE | O | perational BUDGET | Grants FTE | Grants BUDGET | Capital UDGET | Total FTE | Total Budget |
|----------------------------------|--------------------|----|----------------------|---------------|------------------|------------------|--------------|-----------------|
| Personnel | | | | | | | | |
| Teacher | 28.60 | \$ | 1,858,635 | 5.00 | \$ 314,000 | \$ - | 33.60 | \$ 2,172,635 |
| Educational Assistant | 11.50 | | 214,695 | 5.50 | 136,577 | - | 17.00 | \$ 351,272 |
| Library | 0.50 | | 36,408 | 0.50 | 30,991 | - | 1.00 | \$ 67,399 |
| Principal / Assistant Principal | 2.00 | | 198,610 | - | - | - | 2.00 | \$ 198,610 |
| Secretarial / Clerical / Technic | 2.00 | | 56,574 | - | - | - | 2.00 | \$ 56,574 |
| Custodian | 5.00 | | 158,210 | - | - | - | 5.00 | \$ 158,210 |
| Other | 3.00 | | 173,654 | 2.25 | 70,513 | - | 5.25 | \$ 244,167 |
| Benefits | | | 1,036,978 | | 210,056 | - | | \$ 1,247,034 |
| Personnel Total | 52.60 | \$ | 3,733,764 | 13.25 | \$ 762,137 | \$ - | 65.85 | \$ 4,495,901 |
| Non-Personnel | | | | | | | | |
| Supplies & Materials | | \$ | 32,302 | | \$ 9,093 | \$ - | | \$ 41,395 |
| Other | | | 9,169 | | 2,190 | - | | \$ 11,359 |
| Professional Development | | | 25,070 | | - | - | | \$ 25,070 |
| Purchased Services | | | 5,000 | | - | - | | \$ 5,000 |
| Textbooks | | | - | | - | - | | \$ - |
| Equipment/Furniture/Vehicles | | | 1,201 | | - | 42,393 | | \$ 43,594 |
| Computers | | | - | | - | - | | \$ - |
| Software | | | 7,817 | | 21,725 | - | | \$ 29,542 |
| Maintenance & Construction | | | - | | - | - | | \$ - |
| Non Personnel Total | | \$ | 80,559 | | \$ 33,008 | \$ 42,393 | | \$ 155,960 |
| Grand Total | 52.60 | \$ | 3,814,323 | 13.25 | \$ 795,145 | \$ 42,393 | 65.85 | \$ 4,651,861 |

Kit Carson Elementary School

Location Number 231

Address: 1921 Byron Avenue, SW

Albuquerque, NM 87105 Cindy Rael

Principal: Cindy Rael
Phone: (505) 877-2724
Web Address: kitcarson.aps.edu

Enrollment: 320

Home of the Eagles - "Academic and Social Excellence"



| Fiscal Year 2023 | Operational FTE | Operational BUDGET | Grants FTE | Grants BUDGET | Capital BUDGET | Total FTE | Total Budget |
|----------------------------------|--------------------|-----------------------|---------------|------------------|-------------------|--------------|-----------------|
| Personnel | | | | | | | |
| Teacher | 27.41 | \$ 1,785,019 | 4.18 | \$ 283,462 | \$ - | 31.59 | \$ 2,068,481 |
| Educational Assistant | 10.00 | 168,258 | 2.00 | 44,802 | - | 12.00 | \$ 213,060 |
| Library | 0.50 | 36,408 | - | - | - | 0.50 | \$ 36,408 |
| Principal / Assistant Principal | 1.50 | 153,565 | - | - | - | 1.50 | \$ 153,565 |
| Secretarial / Clerical / Technic | 2.00 | 56,574 | - | - | - | 2.00 | \$ 56,574 |
| Custodian | 3.50 | 110,747 | - | - | - | 3.50 | \$ 110,747 |
| Other | 3.50 | 133,412 | 0.75 | 37,523 | - | 4.25 | \$ 170,935 |
| Benefits | | 940,002 | | 144,520 | \$ - | | \$ 1,084,522 |
| Personnel Total | 48.41 | \$ 3,383,985 | 6.93 | \$ 510,307 | \$ - | 55.34 | \$ 3,894,292 |
| Non-Personnel | | | | | | | |
| Supplies & Materials | | \$ 6,237 | | \$ - | \$ - | | \$ 6,237 |
| Other | | 1,309 | | 2,074 | - | | \$ 3,383 |
| Professional Development | | 7,000 | | 4,697 | - | | \$ 11,697 |
| Purchased Services | | 1,050 | | 1,405 | - | | \$ 2,455 |
| Textbooks | | 14 | | - | - | | \$ 14 |
| Equipment/Furniture/Vehicles | | 390 | | - | 57,450 | | \$ 57,840 |
| Computers | | - | | - | - | | \$ - |
| Software | | - | | - | - | | \$ - |
| Maintenance & Construction | | - | | - | - | | \$ - |
| Non Personnel Total | | \$ 16,000 | | \$ 8,176 | \$ 57,450 | | \$ 81,626 |
| Grand Total | 48.41 | \$ 3,399,985 | 6.93 | \$ 518,483 | \$ 57,450 | 55.34 | \$ 3,975,918 |

Lavaland Elementary School

Location Number 288

Address: 501 57th Street, NW

Albuquerque, NM 87105

Principal: Paula Nunez
Phone: (505) 836-4911
Web Address: lavaland.aps.edu

Enrollment: 362

Home of the Volcanoes - A Technology Magnet School with Reading First



| Fiscal Year 2023 | Operational FTE | 0 | perational BUDGET | Grants FTE | Grants BUDGET | Capital BUDGET | Total FTE | Total Budget |
|----------------------------------|--------------------|----|----------------------|---------------|------------------|-------------------|--------------|-----------------|
| Personnel | | | | | | | | |
| Teacher | 24.41 | \$ | 1,618,362 | 3.44 | \$ 231,946 | \$ - | 27.85 | \$ 1,850,308 |
| Educational Assistant | 7.00 | | 126,972 | 4.00 | 92,110 | - | 11.00 | \$ 219,082 |
| Library | 1.00 | | 72,816 | - | - | - | 1.00 | \$ 72,816 |
| Principal / Assistant Principal | 1.00 | | 108,520 | 1.00 | 78,938 | - | 2.00 | \$ 187,458 |
| Secretarial / Clerical / Technic | 2.00 | | 56,874 | - | 5,000 | - | 2.00 | \$ 61,874 |
| Custodian | 2.50 | | 79,105 | - | - | - | 2.50 | \$ 79,105 |
| Other | 2.50 | | 152,864 | 1.00 | 50,200 | - | 3.50 | \$ 203,064 |
| Benefits | | | 851,394 | | 170,132 | - | | \$ 1,021,526 |
| Personnel Total | 40.41 | \$ | 3,066,907 | 9.44 | \$ 628,326 | \$ - | 49.85 | \$ 3,695,233 |
| Non-Personnel | | | | | | | | |
| Supplies & Materials | | \$ | 19,164 | | \$ 80,634 | \$ - | | \$ 99,798 |
| Other | | | 2,000 | | 3,272 | - | | \$ 5,272 |
| Professional Development | | | 29,500 | | 19,497 | - | | \$ 48,997 |
| Purchased Services | | | 3,000 | | 45,000 | - | | \$ 48,000 |
| Textbooks | | | 2,500 | | - | - | | \$ 2,500 |
| Equipment/Furniture/Vehicles | | | 6,138 | | 10,000 | 18,913 | | \$ 35,051 |
| Computers | | | - | | - | - | | \$ - |
| Software | | | 9,909 | | 20,000 | - | | \$ 29,909 |
| Maintenance & Construction | | | - | | - | - | | \$ - |
| Non Personnel Total | | \$ | 72,211 | | \$ 178,403 | \$ 18,913 | | \$ 269,527 |
| Grand Total | 40.41 | \$ | 3,139,118 | 9.44 | \$ 806,729 | \$ 18,913 | 49.85 | \$ 3,964,760 |

Los Padillas Elementary School

Location Number 297

2525 Los Padillas Road, SW **Address:**

Albuquerque, NM 87105 Cristina Benitez de Luna **Principal:**

Phone: (505) 877-0108 Web Address: lospadillas.aps.edu

Enrollment: 216

Home of the Roadrunners



| Fiscal Year 2023 | Operational FTE | C | Operational BUDGET | Grants FTE | Grants BUDGET | Capital BUDGET | | Total FTE | Total Budget |
|----------------------------------|--------------------|----|-----------------------|---------------|------------------|-------------------|----|--------------|-----------------|
| Personnel | | | | | | | | | |
| Teacher | 17.10 | \$ | 1,132,726 | 5.65 | \$ 477,224 | \$ | - | 22.75 | \$ 1,609,950 |
| Educational Assistant | 4.50 | | 84,412 | 3.15 | 84,002 | | - | 7.65 | \$ 168,414 |
| Library | 0.50 | | 36,408 | - | - | | - | 0.50 | \$ 36,408 |
| Principal / Assistant Principal | 1.00 | | 108,520 | - | - | | - | 1.00 | \$ 108,520 |
| Secretarial / Clerical / Technic | 2.00 | | 57,574 | - | - | | - | 2.00 | \$ 57,574 |
| Custodian | 2.50 | | 79,105 | - | - | | - | 2.50 | \$ 79,105 |
| Other | 3.25 | | 170,047 | 1.24 | 48,222 | | - | 4.49 | \$ 218,269 |
| Benefits | | | 640,884 | | 174,782 | | - | | \$ 815,666 |
| Personnel Total | 30.85 | \$ | 2,309,676 | 10.04 | \$ 784,230 | \$ | - | 40.89 | \$ 3,093,906 |
| Non-Personnel | | | | | | | | | |
| Supplies & Materials | | \$ | 11,507 | | \$ 8,193 | \$ | - | | \$ 19,700 |
| Other | | | - | | 270 | | - | | \$ 270 |
| Professional Development | | | 20,246 | | - | | - | | \$ 20,246 |
| Purchased Services | | | 2,500 | | - | | - | | \$ 2,500 |
| Textbooks | | | 1,057 | | 2,450 | | - | | \$ 3,507 |
| Equipment/Furniture/Vehicles | | | 6,102 | | 12,161 | 6,22 | 23 | | \$ 24,486 |
| Computers | | | - | | - | | - | | \$ - |
| Software | | | 10,200 | | - | | - | | \$ 10,200 |
| Maintenance & Construction | | | - | | - | | - | | \$ - |
| Non Personnel Total | | \$ | 51,612 | | \$ 23,074 | \$ 6,22 | 23 | | \$ 80,909 |
| Grand Total | 30.85 | \$ | 2,361,288 | 10.04 | \$ 807,304 | \$ 6,22 | 23 | 40.89 | \$ 3,174,815 |
| | | | | | | | | | |

Mary Ann Binford Elementary School

250 **Location Number** 1400 Corriz, SW **Address:**

Albuquerque, NM 87121 Natalie Martinez Principal: Phone: (505) 836-0623

Web Address: maryannbinford.aps.edu

Enrollment: 493

Home of the Bears - "Where The Learning Never Ends"



| | | | | 0 1 | | | _ | | |
|----------------------------------|--------------------|----|-----------------------|---------------|------------------|------------------|---|------------|-----------------|
| Fiscal Year 2023 | Operational FTE | • | Operational BUDGET | Grants FTE | Grants BUDGET | Capital UDGET | | otal TE | Total Budget |
| Personnel | | | | | | | | | |
| Teacher | 31.69 | \$ | 1,955,539 | 3.91 | \$ 221,861 | \$ - | | 35.60 | \$ 2,177,400 |
| Educational Assistant | 12.00 | | 209,370 | 2.00 | 38,585 | - | | 14.00 | \$ 247,955 |
| Library | 0.68 | | 45,593 | 0.32 | 22,347 | - | | 1.00 | \$ 67,940 |
| Principal / Assistant Principal | 2.00 | | 190,122 | - | - | - | | 2.00 | \$ 190,122 |
| Secretarial / Clerical / Technic | 2.00 | | 54,927 | - | - | - | | 2.00 | \$ 54,927 |
| Custodian | 3.00 | | 92,160 | - | - | - | | 3.00 | \$ 92,160 |
| Other | 3.00 | | 110,258 | 0.50 | 30,527 | - | | 3.50 | \$ 140,785 |
| Benefits | | | 1,022,112 | | 137,039 | - | | | \$ 1,159,151 |
| Personnel Total | 54.37 | \$ | 3,680,081 | 6.73 | \$ 450,359 | \$ - | | 61.10 | \$ 4,130,440 |
| Non-Personnel | | | | | | | | | |
| Supplies & Materials | | \$ | 32,587 | | \$ 5,291 | \$ - | | | \$ 37,878 |
| Other | | | 4,000 | | 2,715 | - | | | \$ 6,715 |
| Professional Development | | | 8,428 | | - | - | | | \$ 8,428 |
| Purchased Services | | | - | | - | - | | | \$ - |
| Textbooks | | | - | | - | - | | | \$ - |
| Equipment/Furniture/Vehicles | | | 1,000 | | - | 13,974 | | | \$ 14,974 |
| Computers | | | - | | - | - | | | \$ - |
| Software | | | 315 | | - | - | | | \$ 315 |
| Maintenance & Construction | | | - | | - | - | | | \$ - |
| Non Personnel Total | | \$ | 46,330 | | \$ 8,006 | \$ 13,974 | | | \$ 68,310 |
| Grand Total | 54.37 | \$ | 3,726,411 | 6.73 | \$ 458,365 | \$ 13,974 | | 61.10 | \$ 4,198,750 |

Mountain View Elementary School

Location Number 324

Address: 5317 Second Street, SW

Albuquerque, NM 87105

Principal: Chris Finan
Phone: (505) 877-3800
Web Address: mountainview.aps.edu

Enrollment: 248

Home of the Mountain Lions



| Fiscal Year 2023 | Operational FTE | (| Operational BUDGET | Grants FTE | Grants BUDGET | Capital BUDGET | Total FTE | Total Budget |
|----------------------------------|--------------------|----|--------------------|---------------|------------------|-------------------|--------------|-----------------|
| Personnel | | | | | | | | |
| Teacher | 18.10 | \$ | 1,191,927 | 2.50 | \$ 183,887 | \$ - | 20.60 | \$ 1,375,814 |
| Educational Assistant | 5.00 | | 88,938 | 1.50 | 27,301 | - | 6.50 | \$ 116,239 |
| Library | 0.50 | | 36,408 | - | - | - | 0.50 | \$ 36,408 |
| Principal / Assistant Principal | 2.00 | | 198,610 | - | - | - | 2.00 | \$ 198,610 |
| Secretarial / Clerical / Technic | 2.00 | | 56,574 | - | - | - | 2.00 | \$ 56,574 |
| Custodian | 3.00 | | 94,926 | - | - | - | 3.00 | \$ 94,926 |
| Other | 3.25 | | 138,881 | 0.25 | 13,046 | - | 3.50 | \$ 151,927 |
| Benefits | | | 694,207 | | 77,063 | - | | \$ 771,270 |
| Personnel Total | 33.85 | \$ | 2,500,471 | 4.25 | \$ 301,297 | \$ - | 38.10 | \$ 2,801,768 |
| Non-Personnel | | | | | | | | |
| Supplies & Materials | | \$ | 10,666 | | \$ - | \$ - | | \$ 10,666 |
| Other | | | - | | 1,542 | - | | \$ 1,542 |
| Professional Development | | | 3,624 | | 9,569 | - | | \$ 13,193 |
| Purchased Services | | | - | | - | - | | \$ - |
| Textbooks | | | - | | - | - | | \$ - |
| Equipment/Furniture/Vehicles | | | - | | - | 34,470 | | \$ 34,470 |
| Computers | | | 5,500 | | - | - | | \$ 5,500 |
| Software | | | 5,162 | | 6,838 | - | | \$ 12,000 |
| Maintenance & Construction | | | _ | | | _ | | \$ - |
| Non Personnel Total | | \$ | 24,952 | | \$ 17,949 | \$ 34,470 | | \$ 77,371 |
| Grand Total | 33.85 | \$ | 2,525,423 | 4.25 | \$ 319,246 | \$ 34,470 | 38.10 | \$ 2,879,139 |

Navajo Elementary School

Location Number 327

2936 Hughes Road, SW **Address:**

Albuquerque, NM 87105 Carmen Trujillo (505) 873-8512 Principal: Phone: Web Address: navajo.aps.edu

Enrollment: *358*

Home of the Osos



| Fiscal Year 2023 | Operational FTE | O | perational BUDGET | Grants FTE | Grants BUDGET | Capital BUDGET | otal TE | Total Budget |
|----------------------------------|--------------------|----|----------------------|---------------|------------------|-------------------|------------|-----------------|
| Personnel | | | | | | | | |
| Teacher | 27.10 | \$ | 1,773,507 | 2.50 | \$ 163,308 | \$ - | 29.60 | \$ 1,936,815 |
| Educational Assistant | 8.00 | | 141,340 | 1.50 | 30,567 | - | 9.50 | \$ 171,907 |
| Library | 1.00 | | 72,815 | - | - | - | 1.00 | \$ 72,815 |
| Principal / Assistant Principal | 1.00 | | 108,520 | - | - | - | 1.00 | \$ 108,520 |
| Secretarial / Clerical / Technic | 2.00 | | 59,574 | - | - | - | 2.00 | \$ 59,574 |
| Custodian | 3.00 | | 94,926 | - | - | - | 3.00 | \$ 94,926 |
| Other | 2.75 | | 120,039 | 0.75 | 44,154 | - | 3.50 | \$ 164,193 |
| Benefits | | | 911,091 | | 100,097 | - | | \$ 1,011,188 |
| Personnel Total | 44.85 | \$ | 3,281,812 | 4.75 | \$ 338,126 | \$ - | 49.60 | \$ 3,619,938 |
| Non-Personnel | | | | | | | | |
| Supplies & Materials | | \$ | 18,597 | | \$ 5,980 | \$ - | | \$ 24,577 |
| Other | | | 3,000 | | - | - | | \$ 3,000 |
| Professional Development | | | 10,000 | | 9,031 | - | | \$ 19,031 |
| Purchased Services | | | 10,554 | | - | - | | \$ 10,554 |
| Textbooks | | | 3,944 | | - | - | | \$ 3,944 |
| Equipment/Furniture/Vehicles | | | 1,500 | | - | 21,337 | | \$ 22,837 |
| Computers | | | - | | - | - | | \$ - |
| Software | | | 7,500 | | 13,500 | - | | \$ 21,000 |
| Maintenance & Construction | | | - | | - | - | | \$ - |
| Non Personnel Total | | \$ | 55,095 | | \$ 28,511 | \$ 21,337 | | \$ 104,943 |
| Grand Total | 44.85 | \$ | 3,336,907 | 4.75 | \$ 366,637 | \$ 21,337 | 49.60 | \$ 3,724,881 |

Painted Sky Elementary School

Location Number 275

Address: 8101 Gavin Dr., NW

Albuquerque, NM 87121 Sallie Oden

Principal: Sallie Oden
Phone: (505) 836-7763
Web Address: paintedsky.aps.edu

Enrollment: 585

Home of the Coyotes - Creating a Community of Success



| Fiscal Year 2023 | Operational FTE | C | Operational BUDGET | Grants FTE | Grants BUDGET | Capital BUDGET | Total FTE | Total Budget |
|----------------------------------|--------------------|----|-----------------------|---------------|------------------|-------------------|--------------|-----------------|
| Personnel | | | | | | | | |
| Teacher | 40.86 | \$ | 2,540,854 | 2.24 | \$ 161,981 | \$ - | 43.10 | \$ 2,702,835 |
| Educational Assistant | 11.33 | | 196,619 | 4.67 | 104,640 | - | 16.00 | \$ 301,259 |
| Library | 1.00 | | 67,050 | - | - | - | 1.00 | \$ 67,050 |
| Principal / Assistant Principal | 2.00 | | 190,122 | - | - | - | 2.00 | \$ 190,122 |
| Secretarial / Clerical / Technic | 2.00 | | 54,927 | - | - | - | 2.00 | \$ 54,927 |
| Custodian | 4.50 | | 138,240 | - | - | - | 4.50 | \$ 138,240 |
| Other | 3.50 | | 179,954 | 0.50 | 25,005 | - | 4.00 | \$ 204,959 |
| Benefits | | | 1,295,928 | | 167,824 | - | | \$ 1,463,752 |
| Personnel Total | 65.19 | \$ | 4,663,694 | 7.41 | \$ 459,450 | \$ - | 72.60 | \$ 5,123,144 |
| Non-Personnel | | | | | | | | |
| Supplies & Materials | | \$ | 14,817 | | \$ 10,066 | \$ - | | \$ 24,883 |
| Other | | | 2,200 | | 4,673 | - | | \$ 6,873 |
| Professional Development | | | 5,000 | | 5,000 | - | | \$ 10,000 |
| Purchased Services | | | 3,500 | | - | - | | \$ 3,500 |
| Textbooks | | | 1,594 | | - | - | | \$ 1,594 |
| Equipment/Furniture/Vehicles | | | 1,000 | | - | 33,485 | | \$ 34,485 |
| Computers | | | 4,000 | | - | - | | \$ 4,000 |
| Software | | | 5,000 | | 7,800 | - | | \$ 12,800 |
| Maintenance & Construction | | | - | | - | - | | \$ - |
| Non Personnel Total | | \$ | 37,111 | | \$ 27,539 | \$ 33,485 | | \$ 98,135 |
| Grand Total | 65.19 | \$ | 4,700,805 | 7.41 | \$ 486,989 | \$ 33,485 | 72.60 | \$ 5,221,279 |

Pajarito Elementary School

333 **Location Number**

2701 Don Felipe, SW Albuquerque, NM 87105 Debra Larribas **Address:**

Principal: Phone: (505) 877-9718 pajarito.aps.edu Web Address:

Enrollment: *300*

Home of the Eagles - "Where Character Counts and Eagles Soar!"



| Fiscal Year 2023 | Operational FTE | Operati BUDG | | Grants FTE | | rants IDGET | | pital DGET | Tot FT | | Total Budget |
|----------------------------------|--------------------|-----------------|-------|---------------|------|----------------|------|---------------|-----------|-------|-----------------|
| Personnel | | | | | | | | | | | |
| Teacher | 33.00 | \$ 2,06 | 2,012 | 2.10 | \$ 1 | 81,852 | \$ | - | 3 | 35.10 | \$ 2,243,864 |
| Educational Assistant | 22.50 | 36 | 8,963 | 1.50 | | 30,652 | | - | 2 | 24.00 | \$ 399,615 |
| Library | 0.50 | 3 | 6,408 | - | | - | | - | | 0.50 | \$ 36,408 |
| Principal / Assistant Principal | 1.00 | 10 | 8,520 | - | | - | | - | | 1.00 | \$ 108,520 |
| Secretarial / Clerical / Technic | 2.00 | 5 | 6,574 | - | | - | | - | | 2.00 | \$ 56,574 |
| Custodian | 3.00 | 9 | 4,926 | - | | - | | - | | 3.00 | \$ 94,926 |
| Other | 4.03 | 17 | 8,067 | 1.25 | | 60,421 | | - | | 5.28 | \$ 238,488 |
| Benefits | | 1,11 | 7,659 | | | 92,461 | | - | | | \$ 1,210,120 |
| Personnel Total | 66.03 | \$ 4,02 | 3,129 | 4.85 | \$ 3 | 65,386 | \$ | - | 7 | 70.88 | \$ 4,388,515 |
| Non-Personnel | | | | | | | | | | | |
| Supplies & Materials | | \$ 1 | 2,147 | | \$ | 52,272 | \$ | - | | | \$ 64,419 |
| Other | | | 2,329 | | | 1,516 | | - | | | \$ 3,845 |
| Professional Development | | | - | | | 49,800 | | - | | | \$ 49,800 |
| Purchased Services | | | 500 | | | 1,000 | | - | | | \$ 1,500 |
| Textbooks | | | - | | | - | | - | | | \$ - |
| Equipment/Furniture/Vehicles | | | 1,120 | | | - | 2 | 29,681 | | | \$ 30,801 |
| Computers | | | - | | | - | | - | | | \$ - |
| Software | | | 4,000 | | | - | | - | | | \$ 4,000 |
| Maintenance & Construction | | | - | | | - | | - | | | \$ - |
| Non Personnel Total | | \$ 2 | 0,096 | | \$ 1 | 04,588 | \$ 2 | 29,681 | | | \$ 154,365 |
| Grand Total | 66.03 | \$ 4,04 | 3,225 | 4.85 | \$ 4 | 69,974 | \$ 2 | 29,681 | 7 | 70.88 | \$ 4,542,880 |

Rudolfo Anaya Elementary School

Location Number 392

Address:

2800 Vermejo Park Dr SW Albuquerque, NM 87121 Rebecca Maestas Principal: Phone: (505) 452-3137 Web Address: rudolfoanaya.aps.edu

Enrollment: *610*

Home of the Jackalopes



| Fiscal Year 2023 | Operational FTE | Operational BUDGET | Grants FTE | Grants BUDGET | Capital BUDGET | Total FTE | Total Budget |
|----------------------------------|--------------------|-----------------------|---------------|------------------|-------------------|--------------|-----------------|
| Personnel | | | | | | | |
| Teacher | 42.10 | \$ 2,587,335 | 5.75 | \$ 368,409 | \$ - | 47.85 | \$ 2,955,744 |
| Educational Assistant | 14.00 | 238,331 | 5.00 | 108,697 | - | 19.00 | \$ 347,028 |
| Library | 1.00 | 67,050 | - | - | - | 1.00 | \$ 67,050 |
| Principal / Assistant Principal | 2.00 | 190,122 | - | - | - | 2.00 | \$ 190,122 |
| Secretarial / Clerical / Technic | 4.50 | 115,246 | - | - | - | 4.50 | \$ 115,246 |
| Custodian | 4.00 | 122,880 | - | - | - | 4.00 | \$ 122,880 |
| Other | 3.00 | 136,578 | 3.50 | 134,706 | - | 6.50 | \$ 271,284 |
| Benefits | | 1,329,913 | | 241,846 | - | | \$ 1,571,759 |
| Personnel Total | 70.60 | \$ 4,787,455 | 14.25 | \$ 853,658 | \$ - | 84.85 | \$ 5,641,113 |
| Non-Personnel | | | | | | | |
| Supplies & Materials | | \$ 19,878 | | \$ 54,628 | \$ - | | \$ 74,506 |
| Other | | 40,745 | | - | - | | \$ 40,745 |
| Professional Development | | 17,500 | | 109,323 | - | | \$ 126,823 |
| Purchased Services | | 5,021 | | 16,227 | - | | \$ 21,248 |
| Textbooks | | 111 | | - | - | | \$ 111 |
| Equipment/Furniture/Vehicles | | - | | - | 32,616 | | \$ 32,616 |
| Computers | | - | | - | - | | \$ - |
| Software | | 20,000 | | 14,260 | - | | \$ 34,260 |
| Maintenance & Construction | | - | | - | - | | \$ - |
| Non Personnel Total | | \$ 103,255 | | \$ 194,438 | \$ 32,616 | | \$ 330,309 |
| Grand Total | 70.60 | \$ 4,890,710 | 14.25 | \$ 1,048,096 | \$ 32,616 | 84.85 | \$ 5,971,422 |

Susie Rayos Marmon Elementary School

Location Number 280

Address: 1800 72nd St. NW

Albuquerque, NM 87120 Maria Cordero

Principal: Maria Cordero
Phone: (505) 831-5400
Web Address: srmarmon.aps.edu

Enrollment: 527

Home of the Lobos



| Fiscal Year 2023 | Operational FTE | C | Operational BUDGET | Grants FTE | Grants BUDGET | apital JDGET | otal TE | Total Budget |
|----------------------------------|--------------------|----|-----------------------|---------------|------------------|-----------------|------------|-----------------|
| Personnel | | | | | | | | |
| Teacher | 35.60 | \$ | 2,193,550 | 3.50 | \$ 225,293 | \$ - | 39.10 | \$ 2,418,843 |
| Educational Assistant | 19.00 | | 325,585 | 3.00 | 57,092 | - | 22.00 | \$ 382,677 |
| Library | 1.00 | | 67,050 | - | - | - | 1.00 | \$ 67,050 |
| Principal / Assistant Principal | 2.00 | | 190,122 | - | - | - | 2.00 | \$ 190,122 |
| Secretarial / Clerical / Technic | 3.00 | | 86,699 | - | - | - | 3.00 | \$ 86,699 |
| Custodian | 3.50 | | 107,520 | - | - | - | 3.50 | \$ 107,520 |
| Other | 3.50 | | 129,393 | 0.50 | 20,638 | - | 4.00 | \$ 150,031 |
| Benefits | | | 1,191,196 | | 118,999 | - | | \$ 1,310,195 |
| Personnel Total | 67.60 | \$ | 4,291,115 | 7.00 | \$ 422,022 | \$ - | 74.60 | \$ 4,713,137 |
| Non-Personnel | | | | | | | | |
| Supplies & Materials | | \$ | 34,152 | | \$ 3,305 | \$ - | | \$ 37,457 |
| Other | | | - | | 9,900 | - | | \$ 9,900 |
| Professional Development | | | 5,000 | | 28,875 | - | | \$ 33,875 |
| Purchased Services | | | - | | 5,168 | - | | \$ 5,168 |
| Textbooks | | | 1,000 | | - | - | | \$ 1,000 |
| Equipment/Furniture/Vehicles | | | 2,028 | | - | 19,387 | | \$ 21,415 |
| Computers | | | - | | - | - | | \$ - |
| Software | | | 8,508 | | - | - | | \$ 8,508 |
| Maintenance & Construction | | | - | | - | - | | \$ - |
| Non Personnel Total | | \$ | 50,688 | | \$ 47,248 | \$ 19,387 | | \$ 117,323 |
| Grand Total | 67.60 | \$ | 4,341,803 | 7.00 | \$ 469,270 | \$ 19,387 | 74.60 | \$ 4,830,460 |

Valle Vista Elementary School

Location Number 370

Address: 1700 Mae Avenue, SW

Albuquerque, NM 87105 Jasmin Maestas

Principal: Jasmin Maestas
Phone: (505) 836-7739
Web Address: vallevista.aps.edu

Enrollment: 320

Juntos y con ganas, we succeed!



| Fiscal Year 2023 | Operational FTE | Operatio BUDGE | | Grants FTE | | Grants UDGET | apital IDGET | Tota FTI | | Total Budget |
|----------------------------------|--------------------|-------------------|------|---------------|------|-----------------|-----------------|-------------|------|-----------------|
| Personnel | | | | | | | | | | |
| Teacher | 26.10 | \$ 1,576 | ,987 | 3.00 | \$ | 178,854 | \$ - | 2 | 9.10 | \$ 1,755,841 |
| Educational Assistant | 14.50 | 237 | ,946 | 3.00 | | 72,540 | - | 1 | 7.50 | \$ 310,486 |
| Library | 0.50 | 33 | ,525 | - | | - | - | | 0.50 | \$ 33,525 |
| Principal / Assistant Principal | 2.00 | 190 | ,122 | - | | - | - | | 2.00 | \$ 190,122 |
| Secretarial / Clerical / Technic | 2.00 | 54 | ,927 | - | | - | - | | 2.00 | \$ 54,927 |
| Custodian | 3.00 | 92 | ,160 | - | | - | - | | 3.00 | \$ 92,160 |
| Other | 3.26 | 141 | ,429 | 1.75 | | 67,641 | - | | 5.01 | \$ 209,070 |
| Benefits | | 894 | ,601 | | | 133,027 | - | | | \$ 1,027,628 |
| Personnel Total | 51.36 | \$ 3,221 | ,697 | 7.75 | \$ 4 | 452,062 | \$ - | 5 | 9.11 | \$ 3,673,759 |
| Non-Personnel | | | | | | | | | | |
| Supplies & Materials | | \$ 17 | ,618 | | \$ | 5,200 | \$ - | | | \$ 22,818 |
| Other | | | - | | | 1,575 | - | | | \$ 1,575 |
| Professional Development | | 10 | ,000 | | | 12,811 | - | | | \$ 22,811 |
| Purchased Services | | | - | | | - | - | | | \$ - |
| Textbooks | | 5 | ,000 | | | - | - | | | \$ 5,000 |
| Equipment/Furniture/Vehicles | | 2 | ,855 | | | - | 47,070 | | | \$ 49,925 |
| Computers | | | - | | | - | - | | | \$ - |
| Software | | 18 | ,144 | | | 6,445 | - | | | \$ 24,589 |
| Maintenance & Construction | | | - | | | - | - | | | \$ - |
| Non Personnel Total | | \$ 53 | ,617 | | \$ | 26,031 | \$ 47,070 | | | \$ 126,718 |
| Grand Total | 51.36 | \$ 3,275 | ,314 | 7.75 | \$ 4 | 478,093 | \$ 47,070 | 5 | 9.11 | \$ 3,800,477 |

K-8

George I. Sanchez Collaborative Community K-8

Location Number

r 496 10800 Dennis Chavez Blvd SW **Address:**

Albuquerque, NM 87121 Sara Carrillo

Principal: Phone: (505) 253-0300 Web Address: gisccs.aps.edu

Enrollment: 1,141

Home of the Griffins



| Fiscal Year 2023 | Operational FTE | Operational BUDGET | Grants FTE | Grants BUDGET | Capital BUDGET | Total FTE | Total Budget |
|----------------------------------|--------------------|-----------------------|---------------|------------------|-------------------|--------------|-----------------|
| Personnel | | | | | | | |
| Teacher | 80.70 | \$ 4,901,150 | 4.00 | \$ 232,006 | \$ - | 84.70 | \$ 5,133,156 |
| Educational Assistant | 22.50 | 371,174 | 1.00 | 20,313 | - | 23.50 | \$ 391,487 |
| Library | 2.00 | 134,100 | - | - | - | 2.00 | \$ 134,100 |
| Principal / Assistant Principal | 4.00 | 425,290 | - | - | - | 4.00 | \$ 425,290 |
| Secretarial / Clerical / Technic | 4.00 | 107,487 | - | - | - | 4.00 | \$ 107,487 |
| Custodian | 9.00 | 276,480 | - | - | - | 9.00 | \$ 276,480 |
| Other | 7.00 | 322,183 | 1.99 | 74,899 | - | 8.99 | \$ 397,082 |
| Benefits | | 2,514,177 | | 126,299 | | | \$ 2,640,476 |
| Personnel Total | 129.20 | \$ 9,052,041 | 6.99 | \$ 453,517 | \$ - | 136.19 | \$ 9,505,558 |
| Non-Personnel | | | | | | | |
| Supplies & Materials | | \$ 54,111 | | \$ 4,212 | \$ - | | \$ 58,323 |
| Other | | 9,107 | | 100 | - | | \$ 9,207 |
| Professional Development | | 4,000 | | - | - | | \$ 4,000 |
| Purchased Services | | 3,000 | | - | - | | \$ 3,000 |
| Textbooks | | 10 | | - | - | | \$ 10 |
| Equipment/Furniture/Vehicles | | 9,050 | | 4,500 | 107,144 | | \$ 120,694 |
| Computers | | - | | - | - | | \$ - |
| Software | | 15,000 | | - | - | | \$ 15,000 |
| Maintenance & Construction | | - | | - | - | | \$ - |
| Non Personnel Total | | \$ 94,278 | | \$ 8,812 | \$ 107,144 | | \$ 210,234 |
| Grand Total | 129.20 | \$ 9,146,319 | 6.99 | \$ 462,329 | \$ 107,144 | 136.19 | \$ 9,715,792 |

Tres Volcanes Collaborative Community School

Location Number 497

Address: 9601 Tierra Pintada Blvd. NW

Albuquerque, NM 87120

Principal: Monica Garciasalas
Phone: (505) 253-0200
Web Address: tvcc.aps.edu
Enrollment: 936

Home of the Magmas - "Feel The Heat!"



| Fiscal Year 2023 | Operational FTE | Operational BUDGET | Grants FTE | Grants BUDGET | Capital BUDGET | Total FTE | Total Budget |
|----------------------------------|--------------------|-----------------------|---------------|------------------|-------------------|--------------|-----------------|
| Personnel | | | | | | | |
| Teacher | 60.70 | \$ 3,733,691 | 1.50 | \$ 104,753 | \$ - | 62.20 | \$ 3,838,444 |
| Educational Assistant | 14.00 | 237,922 | 1.00 | 16,171 | - | 15.00 | \$ 254,093 |
| Library | 2.00 | 134,100 | - | - | - | 2.00 | \$ 134,100 |
| Principal / Assistant Principal | 3.00 | 338,856 | - | - | - | 3.00 | \$ 338,856 |
| Secretarial / Clerical / Technic | 3.00 | 81,207 | - | - | - | 3.00 | \$ 81,207 |
| Custodian | 8.00 | 245,760 | - | - | - | 8.00 | \$ 245,760 |
| Other | 6.00 | 343,285 | 0.50 | 25,068 | - | 6.50 | \$ 368,353 |
| Benefits | | 1,966,405 | | 45,372 | | | \$ 2,011,777 |
| Personnel Total | 96.70 | \$ 7,081,226 | 3.00 | \$ 191,364 | \$ - | 99.70 | \$ 7,272,590 |
| Non-Personnel | | | | | | | |
| Supplies & Materials | | \$ 49,973 | | \$ - | \$ - | | \$ 49,973 |
| Other | | - | | 15,454 | - | | \$ 15,454 |
| Professional Development | | 6,468 | | 3,800 | - | | \$ 10,268 |
| Purchased Services | | 10,000 | | - | - | | \$ 10,000 |
| Textbooks | | - | | - | - | | \$ - |
| Equipment/Furniture/Vehicles | | 1,000 | | - | 73,006 | | \$ 74,006 |
| Computers | | - | | - | - | | \$ - |
| Software | | 5,872 | | 9,694 | - | | \$ 15,566 |
| Maintenance & Construction | | - | | - | 1,953 | | \$ 1,953 |
| Non Personnel Total | | \$ 73,313 | | \$ 28,948 | \$ 74,959 | | \$ 177,220 |
| Grand Total | 96.70 | \$ 7,154,539 | 3.00 | \$ 220,312 | \$ 74,959 | 99.70 | \$ 7,449,810 |

Middle Schools

Ernie Pyle Middle School

Location Number 450

Address: 1820 Valdora Drive, SW

Albuquerque, NM 87105 Stacia Duarte

Principal: Stacia Duarte
Phone: (505) 877-3770
Web Address: erniepyle.aps.edu

Enrollment: 489

Home of the Warriors - EPMS: Excellence Pride for Student Success



| Fiscal Year 2023 | Operational FTE | C | Operational BUDGET | Grants FTE | Grants BUDGET | Capital BUDGET | Total FTE | Total Budget |
|----------------------------------|--------------------|----|-----------------------|---------------|------------------|-------------------|--------------|-----------------|
| Personnel | | | | | | | | |
| Teacher | 37.40 | \$ | 2,205,536 | 1.90 | \$ 126,969 | \$ - | 39.30 | \$ 2,332,505 |
| Educational Assistant | 6.00 | | 95,184 | - | - | - | 6.00 | \$ 95,184 |
| Library | 0.50 | | 33,525 | - | - | - | 0.50 | \$ 33,525 |
| Principal / Assistant Principal | 2.00 | | 219,912 | - | - | - | 2.00 | \$ 219,912 |
| Secretarial / Clerical / Technic | 2.00 | | 54,927 | - | - | - | 2.00 | \$ 54,927 |
| Custodian | 5.50 | | 168,960 | - | - | - | 5.50 | \$ 168,960 |
| Other | 3.50 | | 201,300 | 2.25 | 99,353 | - | 5.75 | \$ 300,653 |
| Benefits | | | 1,114,612 | | 90,939 | | | \$ 1,205,551 |
| Personnel Total | 56.90 | \$ | 4,093,956 | 4.15 | \$ 317,261 | \$ - | 61.05 | \$ 4,411,217 |
| Non-Personnel | | | | | | | | |
| Supplies & Materials | | \$ | 27,604 | | \$ 3,395 | \$ - | | \$ 30,999 |
| Other | | | - | | - | - | | \$ - |
| Professional Development | | | 4,000 | | - | - | | \$ 4,000 |
| Purchased Services | | | 2,000 | | 5,399 | - | | \$ 7,399 |
| Textbooks | | | 2,955 | | 5,575 | - | | \$ 8,530 |
| Equipment/Furniture/Vehicles | | | 65 | | - | 44,006 | | \$ 44,071 |
| Computers | | | - | | - | - | | \$ - |
| Software | | | 6,000 | | - | - | | \$ 6,000 |
| Maintenance & Construction | | | - | | - | - | | \$ - |
| Non Personnel Total | | \$ | 42,624 | | \$ 14,369 | \$ 44,006 | | \$ 100,999 |
| Grand Total | 56.90 | \$ | 4,136,580 | 4.15 | \$ 331,630 | \$ 44,006 | 61.05 | \$ 4,512,216 |

Harrison Middle School

Location Number 415

3912 Isleta Blvd., SW **Address:**

Albuquerque, NM 87105 Kevin Cummings (505) 877-1279 Principal: Phone: Web Address: harrison.aps.edu

Enrollment: *391*

Home of the Roadrunners



| Fiscal Year 2023 | Operational FTE | (| Operational BUDGET | Grants FTE | Grants BUDGET | Capital BUDGET | Total FTE | Total Budget |
|----------------------------------|--------------------|----|-----------------------|---------------|------------------|-------------------|--------------|-----------------|
| Personnel | | | | | | | | |
| Teacher | 34.30 | \$ | 2,062,834 | 1.50 | \$ 193,757 | \$ - | 35.80 | \$ 2,256,591 |
| Educational Assistant | 12.00 | | 190,368 | - | - | - | 12.00 | \$ 190,368 |
| Library | 0.50 | | 33,525 | 0.50 | 29,609 | - | 1.00 | \$ 63,134 |
| Principal / Assistant Principal | 2.00 | | 219,912 | - | 3,640 | - | 2.00 | \$ 223,552 |
| Secretarial / Clerical / Technic | 2.00 | | 54,927 | - | - | - | 2.00 | \$ 54,927 |
| Custodian | 4.50 | | 138,240 | - | - | - | 4.50 | \$ 138,240 |
| Other | 3.50 | | 174,579 | 1.75 | 94,492 | - | 5.25 | \$ 269,071 |
| Benefits | | | 1,103,629 | | 108,485 | | | \$ 1,212,114 |
| Personnel Total | 58.80 | \$ | 3,978,014 | 3.75 | \$ 429,983 | \$ - | 62.55 | \$ 4,407,997 |
| Non-Personnel | | | | | | | | |
| Supplies & Materials | | \$ | 25,311 | | \$ 14,132 | \$ - | | \$ 39,443 |
| Other | | | 4,881 | | 37,988 | - | | \$ 42,869 |
| Professional Development | | | 13,200 | | 51,880 | - | | \$ 65,080 |
| Purchased Services | | | 5,611 | | 15,837 | - | | \$ 21,448 |
| Textbooks | | | 1,023 | | 10,000 | - | | \$ 11,023 |
| Equipment/Furniture/Vehicles | | | 332 | | - | 76,386 | | \$ 76,718 |
| Computers | | | - | | - | - | | \$ - |
| Software | | | - | | 12,865 | - | | \$ 12,865 |
| Maintenance & Construction | | | - | | | - | | \$ |
| Non Personnel Total | | \$ | 50,358 | | \$ 142,702 | \$ 76,386 | | \$ 269,446 |
| Grand Total | 58.80 | \$ | 4,028,372 | 3.75 | \$ 572,685 | \$ 76,386 | 62.55 | \$ 4,677,443 |

Jimmy Carter Middle School

Location Number 445

Address: 8901 Bluewater, NW

Albuquerque, NM 87121 Margaret Lucero (505) 833-7540 Principal: Phone: Web Address: jimmycarter.aps.edu

600 Enrollment:

Home of the Carter Cavaliers



| Fiscal Year 2023 | Operational FTE | C | Operational BUDGET | Grants FTE | Grants BUDGET | Capital SUDGET | Total FTE | Total Budget |
|----------------------------------|--------------------|----|-----------------------|---------------|------------------|-------------------|--------------|-----------------|
| Personnel | | | | | | | | |
| Teacher | 48.30 | \$ | 2,894,478 | 2.15 | \$ 144,938 | \$ - | 50.45 | \$ 3,039,416 |
| Educational Assistant | 13.00 | | 206,232 | - | - | - | 13.00 | \$ 206,232 |
| Library | 1.00 | | 67,050 | - | - | - | 1.00 | \$ 67,050 |
| Principal / Assistant Principal | 3.00 | | 319,088 | - | - | - | 3.00 | \$ 319,088 |
| Secretarial / Clerical / Technic | 3.00 | | 81,207 | - | - | - | 3.00 | \$ 81,207 |
| Custodian | 7.00 | | 215,040 | - | - | - | 7.00 | \$ 215,040 |
| Other | 7.00 | | 294,591 | 2.25 | 88,514 | - | 9.25 | \$ 383,105 |
| Benefits | | | 1,567,246 | | 67,041 | | | \$ 1,634,287 |
| Personnel Total | 82.30 | \$ | 5,644,932 | 4.40 | \$ 300,493 | \$ - | 86.70 | \$ 5,945,425 |
| Non-Personnel | | | | | | | | |
| Supplies & Materials | | \$ | 37,773 | | \$ 7,263 | \$ - | | \$ 45,036 |
| Other | | | 2,200 | | - | - | | \$ 2,200 |
| Professional Development | | | 4,800 | | 3,266 | - | | \$ 8,066 |
| Purchased Services | | | - | | - | - | | \$ - |
| Textbooks | | | 43 | | - | - | | \$ 43 |
| Equipment/Furniture/Vehicles | | | 30 | | - | 16,393 | | \$ 16,423 |
| Computers | | | - | | - | - | | \$ - |
| Software | | | 2,800 | | - | - | | \$ 2,800 |
| Maintenance & Construction | | | - | | - | - | | \$ - |
| Non Personnel Total | | \$ | 47,646 | | \$ 10,529 | \$ 16,393 | | \$ 74,568 |
| Grand Total | 82.30 | \$ | 5,692,578 | 4.40 | \$ 311,022 | \$ 16,393 | 86.70 | \$ 6,019,993 |

John Adams Middle School

Location Number 405

5401 Glenrio Road, NW **Address:**

Albuquerque, NM 87105 Kenneth Merhege (505) 831-0400 Principal: Phone: Web Address: johnadams.aps.edu

Enrollment:

Home of the Panthers - "Be Respectful, Be Safe, Be a Learner, Be a Panther"



| Fiscal Year 2023 | Operational FTE | perational BUDGET | Grants FTE | Grants BUDGET | Capital UDGET | Tot FT | | Total Budget |
|----------------------------------|--------------------|----------------------|---------------|------------------|------------------|-----------|-------|-----------------|
| Personnel | | | | | | | | |
| Teacher | 38.52 | \$ 2,247,169 | 2.28 | \$ 132,535 | \$ - | 2 | 08.04 | \$ 2,379,704 |
| Educational Assistant | 23.00 | 364,872 | - | - | - | 2 | 23.00 | \$ 364,872 |
| Library | 0.50 | 33,525 | 0.50 | 29,428 | - | | 1.00 | \$ 62,953 |
| Principal / Assistant Principal | 2.00 | 219,912 | - | - | - | | 2.00 | \$ 219,912 |
| Secretarial / Clerical / Technic | 2.00 | 54,927 | - | - | - | | 2.00 | \$ 54,927 |
| Custodian | 5.00 | 153,600 | - | - | - | | 5.00 | \$ 153,600 |
| Other | 4.22 | 221,946 | 1.48 | 83,974 | - | | 5.70 | \$ 305,920 |
| Benefits | | 1,266,301 | | 93,522 | | | | \$ 1,359,823 |
| Personnel Total | 75.24 | \$ 4,562,252 | 4.26 | \$ 339,459 | \$ - | 7 | 79.50 | \$ 4,901,711 |
| Non-Personnel | | | | | | | | |
| Supplies & Materials | | \$ 9,406 | | \$ 452 | \$ - | | | \$ 9,858 |
| Other | | 2,000 | | 2,922 | - | | | \$ 4,922 |
| Professional Development | | 1,976 | | - | - | | | \$ 1,976 |
| Purchased Services | | 19,200 | | - | - | | | \$ 19,200 |
| Textbooks | | 943 | | 3,950 | - | | | \$ 4,893 |
| Equipment/Furniture/Vehicles | | 75 | | - | 24,356 | | | \$ 24,431 |
| Computers | | - | | - | - | | | \$ - |
| Software | | - | | - | - | | | \$ - |
| Maintenance & Construction | | - | | - | - | | | \$ - |
| Non Personnel Total | | \$ 33,600 | | \$ 7,324 | \$ 24,356 | | | \$ 65,280 |
| Grand Total | 75.24 | \$ 4,595,852 | 4.26 | \$ 346,783 | \$ 24,356 | 7 | 9.50 | \$ 4,966,991 |

Polk Middle School

Location Number 448

Address: 2220 Raymac Road, SW

Albuquerque, NM 87105 Ben Bustos

Principal: Ben Bustos
Phone: (505) 877-6444
Web Address: polk.aps.edu

Enrollment: 280

Home of the Mighty Patriots



| Fiscal Year 2023 | Operational FTE | perational BUDGET | Grants FTE | Grants BUDGET | Capital BUDGET | Total FTE | Total Budget |
|----------------------------------|--------------------|----------------------|---------------|------------------|-------------------|--------------|-----------------|
| Personnel | | | | | | | |
| Teacher | 21.90 | \$ 1,336,888 | 1.85 | \$ 118,205 | \$ - | 23.75 | \$ 1,455,093 |
| Educational Assistant | 5.00 | 79,320 | - | - | - | 5.00 | \$ 79,320 |
| Library | 0.50 | 33,525 | - | - | - | 0.50 | \$ 33,525 |
| Principal / Assistant Principal | 2.00 | 219,912 | - | - | - | 2.00 | \$ 219,912 |
| Secretarial / Clerical / Technic | 2.00 | 54,927 | - | - | - | 2.00 | \$ 54,927 |
| Custodian | 4.00 | 122,880 | - | - | - | 4.00 | \$ 122,880 |
| Other | 2.50 | 145,312 | 1.25 | 58,923 | - | 3.75 | \$ 204,235 |
| Benefits | | 763,903 | | 51,897 | | | \$ 815,800 |
| Personnel Total | 37.90 | \$ 2,756,667 | 3.10 | \$ 229,025 | \$ - | 41.00 | \$ 2,985,692 |
| Non-Personnel | | | | | | | |
| Supplies & Materials | | \$ 10,000 | | \$2,525 | \$0 | | \$ 12,525 |
| Other | | 3,000 | | 1,083 | - | | \$ 4,083 |
| Professional Development | | 3,138 | | - | - | | \$ 3,138 |
| Purchased Services | | - | | 3,064 | - | | \$ 3,064 |
| Textbooks | | - | | - | - | | \$ - |
| Equipment/Furniture/Vehicles | | 4,995 | | - | 24,528 | | \$ 29,523 |
| Computers | | 2,500 | | - | - | | \$ 2,500 |
| Software | | 5,000 | | - | - | | \$ 5,000 |
| Maintenance & Construction | | - | | - | - | | \$ - |
| Non Personnel Total | | \$ 28,633 | | \$ 6,672 | \$ 24,528 | | \$ 59,833 |
| Grand Total | 37.90 | \$ 2,785,300 | 3.10 | \$ 235,697 | \$ 24,528 | 41.00 | \$ 3,045,525 |

Truman Middle School

Location Number 475

Address: 9400 Benavides Road, SW

Albuquerque, NM 87121 Michele Torres

Principal: Michele Torres
Phone: (505) 836-3030
Web Address: truman.aps.edu

Enrollment: 812

Home of the Tigers - A Magnet School for Technology & Contemporary Arts



| Fiscal Year 2023 | Operational FTE | C | Operational BUDGET | Grants FTE | Grants BUDGET | apital JDGET | | otal TE | Total Budget |
|----------------------------------|--------------------|----|-----------------------|---------------|------------------|-----------------|---|------------|-----------------|
| Personnel | | | | | | | | | |
| Teacher | 66.10 | \$ | 3,949,090 | 3.50 | \$ 199,323 | \$ - | | 69.60 | \$ 4,148,413 |
| Educational Assistant | 14.00 | | 232,086 | - | - | - | | 14.00 | \$ 232,086 |
| Library | 1.00 | | 67,050 | - | - | - | | 1.00 | \$ 67,050 |
| Principal / Assistant Principal | 2.00 | | 219,912 | - | - | - | | 2.00 | \$ 219,912 |
| Secretarial / Clerical / Technic | 3.00 | | 81,207 | - | - | - | | 3.00 | \$ 81,207 |
| Custodian | 7.00 | | 215,040 | - | - | - | | 7.00 | \$ 215,040 |
| Other | 7.50 | | 337,409 | 1.00 | 55,244 | - | | 8.50 | \$ 392,653 |
| Benefits | | | 1,961,411 | | 99,051 | | | | \$ 2,060,462 |
| Personnel Total | 100.60 | \$ | 7,063,205 | 4.50 | \$ 353,618 | \$ - | 1 | 05.10 | \$ 7,416,823 |
| Non-Personnel | | | | | | | | | |
| Supplies & Materials | | \$ | 22,726 | | \$ 3,150 | \$ - | | | \$ 25,876 |
| Other | | | 3,000 | | 5,283 | - | | | \$ 8,283 |
| Professional Development | | | 17,200 | | 6,000 | - | | | \$ 23,200 |
| Purchased Services | | | 7,500 | | 3,500 | - | | | \$ 11,000 |
| Textbooks | | | 5,000 | | 1,000 | - | | | \$ 6,000 |
| Equipment/Furniture/Vehicles | | | 3,000 | | - | 18,050 | | | \$ 21,050 |
| Computers | | | - | | - | - | | | \$ - |
| Software | | | 7,000 | | - | - | | | \$ 7,000 |
| Maintenance & Construction | | | - | | - | - | | | \$ - |
| Non Personnel Total | | \$ | 65,426 | | \$ 18,933 | \$ 18,050 | | | \$ 102,409 |
| Grand Total | 100.60 | \$ | 7,128,631 | 4.50 | \$ 372,551 | \$ 18,050 | 1 | 05.10 | \$ 7,519,232 |

High Schools

Atrisco Heritage Academy Hs

Location Number 576

Address: 10800 Dennis Chavez Blvd SW

Albuquerque, NM 87121 Irene Cisneros

Principal: Irene Cisneros
Phone: (505) 243-1458
Web Address: atriscoheritage.aps.edu

Enrollment: 2,113

Home of the Jaguars



| Fiscal Year 2023 | Operational FTE | Operational BUDGET | Grants FTE | Grants BUDGET | Capital BUDGET | Total FTE | Total Budget |
|----------------------------------|--------------------|-----------------------|---------------|------------------|-------------------|--------------|-----------------|
| Personnel | | | | | | | |
| Teacher | 135.10 | \$ 8,347,546 | 1.00 | \$ 77,499 | \$ - | 136.10 | \$ 8,425,045 |
| Educational Assistant | 24.00 | 397,841 | - | - | - | 24.00 | \$ 397,841 |
| Library | 2.00 | 86,081 | - | - | - | 2.00 | \$ 86,081 |
| Principal / Assistant Principal | 5.00 | 558,802 | - | - | - | 5.00 | \$ 558,802 |
| Secretarial / Clerical / Technic | 9.50 | 261,961 | - | - | - | 9.50 | \$ 261,961 |
| Custodian | 13.00 | 402,860 | - | - | - | 13.00 | \$ 402,860 |
| Other | 17.40 | 1,033,833 | 7.00 | 284,376 | - | 24.40 | \$ 1,318,209 |
| Benefits | | 4,221,098 | | 116,457 | | | \$ 4,337,555 |
| Personnel Total | 206.00 | \$ 15,310,022 | 8.00 | \$ 478,332 | \$ - | 214.00 | \$15,788,354 |
| Non-Personnel | | | | | | | |
| Supplies & Materials | | \$ 88,870 | | \$ 1,600 | \$ - | | \$ 90,470 |
| Other | | 25,000 | | 6,273 | - | | \$ 31,273 |
| Professional Development | | 51,423 | | 12,310 | - | | \$ 63,733 |
| Purchased Services | | 47,750 | | - | - | | \$ 47,750 |
| Textbooks | | 38,098 | | 7,000 | - | | \$ 45,098 |
| Equipment/Furniture/Vehicles | | 3,923 | | - | 61,588 | | \$ 65,511 |
| Computers | | 10,000 | | 67,823 | - | | \$ 77,823 |
| Software | | 5,000 | | 5,000 | - | | \$ 10,000 |
| Maintenance & Construction | | - | | - | 42,141 | | \$ 42,141 |
| Non Personnel Total | | \$ 270,064 | | \$ 100,006 | \$ 103,729 | | \$ 473,799 |
| Grand Total | 206.00 | \$ 15,580,086 | 8.00 | \$ 578,338 | \$ 103,729 | 214.00 | \$16,262,153 |

Rio Grande High School

Location Number 540

2300 Arenal Road, SW **Address:**

Albuquerque, NM 87105 Antoinette Valenzuela Principal: Phone: (505) 873-0220 riogrande.aps.edu 1,599 Web Address:

Enrollment:

Home of the Ravens



| Fiscal Year 2023 | Operational FTE | Operational BUDGET | Grants FTE | Grants BUDGET | Capital BUDGET | Total FTE | Total Budget |
|----------------------------------|--------------------|-----------------------|---------------|------------------|-------------------|--------------|-----------------|
| Personnel | | | | | | | |
| Teacher | 106.80 | \$ 6,536,643 | 3.50 | \$ 207,559 | \$ - | 110.30 | \$ 6,744,202 |
| Educational Assistant | 29.00 | 460,027 | 1.00 | 23,901 | - | 30.00 | \$ 483,928 |
| Library | 2.00 | 86,081 | - | - | - | 2.00 | \$ 86,081 |
| Principal / Assistant Principal | 4.00 | 451,002 | - | - | - | 4.00 | \$ 451,002 |
| Secretarial / Clerical / Technic | 7.00 | 191,061 | - | - | - | 7.00 | \$ 191,061 |
| Custodian | 11.00 | 337,920 | - | - | - | 11.00 | \$ 337,920 |
| Other | 16.70 | 1,019,817 | 2.85 | 120,371 | - | 19.55 | \$ 1,140,188 |
| Benefits | | 3,474,287 | | 146,830 | | | \$ 3,621,117 |
| Personnel Total | 176.50 | \$ 12,556,838 | 7.35 | \$ 498,661 | \$ - | 183.85 | \$13,055,499 |
| Non-Personnel | | | | | | | |
| Supplies & Materials | | \$ 113,000 | | \$ 14,397 | \$ - | | \$ 127,397 |
| Other | | 2,000 | | 5,485 | - | | \$ 7,485 |
| Professional Development | | 15,094 | | 10,169 | - | | \$ 25,263 |
| Purchased Services | | 46,000 | | 9,300 | - | | \$ 55,300 |
| Textbooks | | 21,168 | | - | - | | \$ 21,168 |
| Equipment/Furniture/Vehicles | | 20,830 | | - | 137,801 | | \$ 158,631 |
| Computers | | - | | - | - | | \$ - |
| Software | | 62,500 | | - | - | | \$ 62,500 |
| Maintenance & Construction | | - | | - | 0 | | \$ 0 |
| Non Personnel Total | | \$ 280,592 | | \$ 39,351 | \$ 137,801 | | \$ 457,744 |
| Grand Total | 176.50 | \$ 12,837,430 | 7.35 | \$ 538,012 | \$ 137,801 | 183.85 | \$13,513,243 |

West Mesa High School

Location Number 570

Address: 6701 Fortuna Rd., NW

Albuquerque, NM 87121 Michelle torres

Principal: Michelle torres
Phone: (505) 831-6993
Web Address: westmesa.aps.edu

Enrollment: 1,951

Home of the Mustangs



| Fiscal Year 2023 | Operational FTE | Operational BUDGET | Grants FTE | Grants BUDGET | Capital BUDGET | Total FTE | Total Budget |
|----------------------------------|--------------------|-----------------------|---------------|------------------|-------------------|--------------|-----------------|
| Personnel | | | | | | | |
| Teacher | 130.10 | \$ 7,936,031 | 4.60 | \$ 252,796 | \$ - | 134.70 | \$ 8,188,827 |
| Educational Assistant | 30.00 | 482,526 | - | - | - | 30.00 | \$ 482,526 |
| Library | 2.00 | 86,081 | - | - | - | 2.00 | \$ 86,081 |
| Principal / Assistant Principal | 4.00 | 451,002 | - | - | - | 4.00 | \$ 451,002 |
| Secretarial / Clerical / Technic | 9.00 | 243,621 | - | - | - | 9.00 | \$ 243,621 |
| Custodian | 12.00 | 368,640 | - | - | - | 12.00 | \$ 368,640 |
| Other | 18.90 | 1,071,987 | 1.50 | 56,334 | - | 20.40 | \$ 1,128,321 |
| Benefits | | 4,075,859 | | 113,692 | | | \$ 4,189,551 |
| Personnel Total | 206.00 | \$ 14,715,747 | 6.10 | \$ 422,822 | \$ - | 212.10 | \$15,138,569 |
| Non-Personnel | | | | | | | |
| Supplies & Materials | | \$ 94,439 | | \$ 4,650 | \$ - | | \$ 99,089 |
| Other | | 5,856 | | 11,847 | - | | \$ 17,703 |
| Professional Development | | 4,000 | | 13,264 | - | | \$ 17,264 |
| Purchased Services | | 44,000 | | 6,000 | - | | \$ 50,000 |
| Textbooks | | 14,180 | | 4,000 | - | | \$ 18,180 |
| Equipment/Furniture/Vehicles | | 29,977 | | - | 79,945 | | \$ 109,922 |
| Computers | | - | | - | - | | \$ - |
| Software | | - | | 25,000 | - | | \$ 25,000 |
| Maintenance & Construction | | - | | - | 497 | | \$ 497 |
| Non Personnel Total | | \$ 192,452 | | \$ 64,761 | \$ 80,442 | | \$ 337,655 |
| Grand Total | 206.00 | \$ 14,908,199 | 6.10 | \$ 487,583 | \$ 80,442 | 212.10 | \$15,476,224 |

Schools of Choice

College & Career High School (APS @ CNM)

Location Number

s**r 591** 525 Buena Vista S.E. Building S Albuquerque, NM 87106 Leigh Cavazos Galvan Address:

Principal: Phone: (505) 247-3658 aps.edu/aps-cnm **250** Web Address:

Enrollment:

Home of the Nightwolf



| Fiscal Year 2023 | Operational FTE | c | perational BUDGET | | | Capital UDGET | Total FTE | Total Budget | |
|----------------------------------|--------------------|----|----------------------|---|----|------------------|--------------|-----------------|-----------------|
| Personnel | | | | | | | | | |
| Teacher | 15.70 | \$ | 983,762 | - | \$ | - | \$ - | 15.70 | \$ 983,762 |
| Educational Assistant | - | | - | - | | - | - | - | \$ - |
| Library | - | | - | - | | - | - | - | \$ - |
| Principal / Assistant Principal | 2.00 | | 222,919 | - | | - | - | 2.00 | \$ 222,919 |
| Secretarial / Clerical / Technic | 2.00 | | 58,794 | - | | - | - | 2.00 | \$ 58,794 |
| Custodian | - | | - | - | | - | - | - | \$ - |
| Other | 3.60 | | 189,305 | - | | - | - | 3.60 | \$ 189,305 |
| Benefits | | | 558,743 | | | - | | | \$ 558,743 |
| Personnel Total | 23.30 | \$ | 2,013,523 | - | \$ | - | \$ - | 23.30 | \$ 2,013,523 |
| Non-Personnel | | | | | | | | | |
| Supplies & Materials | | \$ | 21,000 | | \$ | 750 | \$ - | | \$ 21,750 |
| Other | | | 3,000 | | | - | - | | \$ 3,000 |
| Professional Development | | | 6,000 | | | - | - | | \$ 6,000 |
| Purchased Services | | | 22,500 | | | - | - | | \$ 22,500 |
| Textbooks | | | 6,000 | | | - | - | | \$ 6,000 |
| Equipment/Furniture/Vehicles | | | 17,500 | | | - | 20,510 | | \$ 38,010 |
| Computers | | | 19,911 | | | - | - | | \$ 19,911 |
| Software | | | 5,000 | | | - | - | | \$ 5,000 |
| Maintenance & Construction | | | - | | | - | - | | \$ |
| Non Personnel Total | | \$ | 100,911 | | \$ | 750 | \$ 20,510 | | \$ 122,171 |
| Grand Total | 23.30 | \$ | 2,114,434 | - | \$ | 750 | \$ 20,510 | 23.30 | \$ 2,135,694 |

New Futures School

Location Number 549 Address: 5400 Cutler, NE

Albuquerque, NM 87110 Michelle Martinez

Principal: Michelle Martinez
Phone: (505) 883-5680
Web Address: newfutures.aps.edu

Enrollment: 68

"Offering New Parents, New Futures!"



| Fiscal Year 2023 | Operational FTE | Operational BUDGET | Grants FTE | Grants BUDGET | Capital BUDGET | Total FTE | Total Budget |
|----------------------------------|--------------------|-----------------------|---------------|------------------|-------------------|--------------|-----------------|
| Personnel | | | | | | | |
| Teacher | 17.70 | \$ 1,095,031 | 1.00 | \$ 77,388 | \$ - | 18.70 | \$ 1,172,419 |
| Educational Assistant | 4.00 | 72,956 | 20.00 | 386,220 | - | 24.00 | \$ 459,176 |
| Library | 0.40 | 26,820 | - | 500 | - | 0.40 | \$ 27,320 |
| Principal / Assistant Principal | 1.00 | 119,889 | - | - | - | 1.00 | \$ 119,889 |
| Secretarial / Clerical / Technic | 4.00 | 105,972 | - | - | - | 4.00 | \$ 105,972 |
| Custodian | 3.00 | 93,660 | - | - | - | 3.00 | \$ 93,660 |
| Other | 7.75 | 317,057 | 0.25 | 51,516 | - | 8.00 | \$ 368,573 |
| Benefits | | 703,992 | | 199,355 | | | \$ 903,347 |
| Personnel Total | 37.85 | \$ 2,535,377 | 21.25 | \$ 714,979 | \$ - | 59.10 | \$ 3,250,356 |
| Non-Personnel | | | | | | | |
| Supplies & Materials | | \$ 56,434 | | \$ 34,693 | \$ - | | \$ 91,127 |
| Other | | 20,000 | | 4,441 | - | | \$ 24,441 |
| Professional Development | | 7,000 | | 4,000 | - | | \$ 11,000 |
| Purchased Services | | 14,000 | | 5,000 | - | | \$ 19,000 |
| Textbooks | | 10,000 | | 500 | - | | \$ 10,500 |
| Equipment/Furniture/Vehicles | | 54,296 | | 33,552 | 18,448 | | \$ 106,296 |
| Computers | | 25,000 | | 3,000 | - | | \$ 28,000 |
| Software | _ | 13,000 | | - | - | | \$ 13,000 |
| Maintenance & Construction | | - | | - | - | | \$ - |
| Non Personnel Total | | \$ 199,730 | | \$ 85,186 | \$ 18,448 | | \$ 303,364 |
| Grand Total | 37.85 | \$2,735,107 | 21.25 | \$ 800,165 | \$ 18,448 | 59.10 | \$ 3,553,720 |

School On Wheels

Location Number 597 Address: 129 Hartline, SW

Albuquerque, NM 87105 Lori West-Romero Principal: Phone: (505) 243-2395

Web Address: schoolonwheels.aps.edu

Enrollment:

Home of the Gray Fox - "Nothing we do changes the past. Everything we do changes the future."



| Fiscal Year 2023 | Operational FTE | C | perational BUDGET | Grants FTE | Grants BUDGET | | Capital BUDGET | Total FTE | | Total Budget | |
|----------------------------------|--------------------|----|----------------------|---------------|------------------|---------|-------------------|--------------|-------|-----------------|--|
| Personnel | | | | | | | | | | | |
| Teacher | 8.70 | \$ | 546,808 | 1.20 | \$ | 81,969 | \$ - | | 9.90 | \$ 628,777 | |
| Educational Assistant | - | | - | - | | - | - | | - | \$ - | |
| Library | - | | - | - | | - | - | | - | \$ - | |
| Principal / Assistant Principal | 1.00 | | 119,889 | - | | - | - | | 1.00 | \$ 119,889 | |
| Secretarial / Clerical / Technic | 2.00 | | 57,294 | - | | - | - | | 2.00 | \$ 57,294 | |
| Custodian | 1.00 | | 30,720 | - | | - | - | | 1.00 | \$ 30,720 | |
| Other | 1.50 | | 87,494 | 0.25 | | 12,682 | - | | 1.75 | \$ 100,176 | |
| Benefits | | | 323,459 | | | 30,031 | | | | \$ 353,490 | |
| Personnel Total | 14.20 | \$ | 1,165,664 | 1.45 | \$ | 124,682 | \$ - | | 15.65 | \$ 1,290,346 | |
| Non-Personnel | | | | | | | | | | | |
| Supplies & Materials | | \$ | 3,500 | | \$ | 7,439 | \$ - | | | \$ 10,939 | |
| Other | | | - | | | - | - | | | \$ - | |
| Professional Development | | | 2,000 | | | - | - | | | \$ 2,000 | |
| Purchased Services | | | 1,000 | | | - | - | | | \$ 1,000 | |
| Textbooks | | | - | | | - | - | | | \$ - | |
| Equipment/Furniture/Vehicles | | | 12,000 | | | - | 30,721 | | | \$ 42,721 | |
| Computers | | | - | | | - | - | | | \$ - | |
| Software | | | 2,500 | | | 6,000 | - | | | \$ 8,500 | |
| Maintenance & Construction | | | - | | | - | - | | | \$ - | |
| Non Personnel Total | | \$ | 21,000 | | \$ | 13,439 | \$ 30,721 | | | \$ 65,160 | |
| Grand Total | 14.20 | \$ | 1,186,664 | 1.45 | \$ | 138,121 | \$ 30,721 | | 15.65 | \$ 1,355,506 | |

Learning Zone: 3

Associate Superintendent . - Learning Zone 3

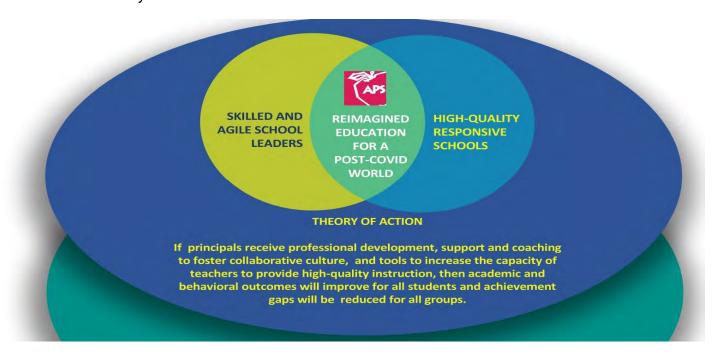


6400 Uptown Blvd NE, Suite 600 East Albuquerque, NM 87110

Leadership: Amanda DeBell **Phone:** (505) 880-2589

A vertical approach to education. Learning Zone #3 includes Cibola, Valley and Volcano Vista high schools and their feeder schools.

Zone 2022/2023 Theory of Action



The Zone 3 Mission: Reimagining our schools for all students to be champions of their future

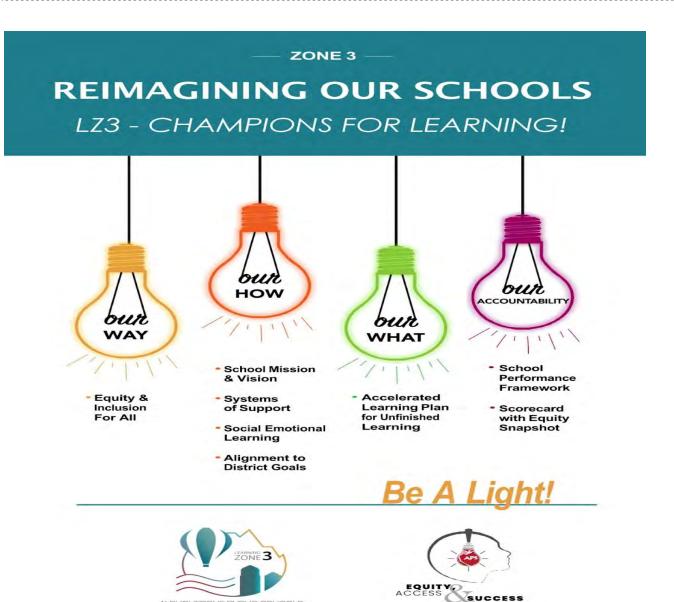
Zone 3 is working off of our Theory of Action for the 22/23 school year as we work to speed up the leadership capacity of our school leaders so that they can respond to our post-COVID learners and support classroom teachers.

This year we will measure the effectiveness of our principals by improved state testing NMASSA score proficiency but we will also use the school performance framework and the Data review (Scorecard) to monitor progress and growth over the course of the school year. Each principal will receive individualized coaching throughout the course of the year that will also summarize growth over the year.

Zone 3 Budget: Salaries \$427,755

Non-Salary Accounts \$19,491

These non-salary accounts are used to support work in the zone including *additional* principal professional development, my own professional development that includes subscriptions to stay current with learning/education research as well as general supplies and materials. We support our principals with our Theory of Action and our Zone focus of being a light for all students in Zone 3 to become Champions of their own learning.



ALBUQUERQUE PUBLIC SCHOOLS



BLEWESA

Elementary Schools

Alameda Elementary School

Location Number 207

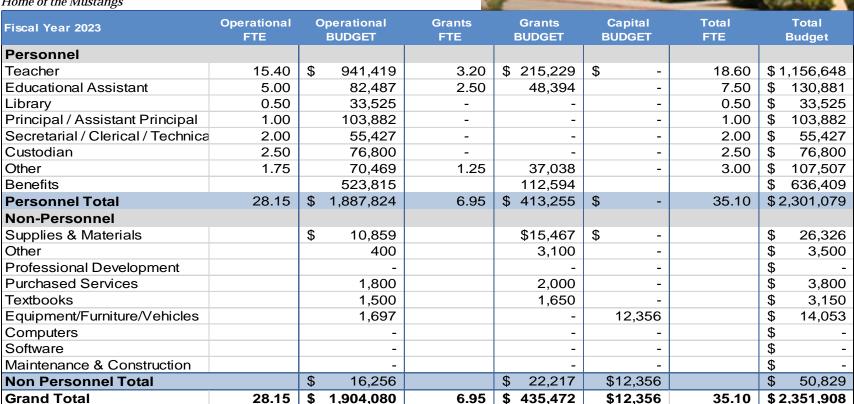
412 Alameda Road, NW Address:

Albuquerque, NM 87114

Anna Chavez Principal: Phone: (505) 898-0070 Web Address: alameda.aps.edu

Enrollment: 184

Home of the Mustangs



Alvarado Elementary School

Location Number 213

1100 Solar Road, NW **Address:**

Albuquerque, NM 87107 Joseph Berglund (505) 344-4412 Principal: Phone: Web Address: alvarado.aps.edu

Enrollment: *262*

Home of the Allstars



| Fiscal Year 2023 | Operational FTE | C | Operational BUDGET | | | Grants SUDGET | Capital BUDGET | Total FTE | Total Budget | |
|-----------------------------------|--------------------|----|-----------------------|------|----|------------------|-------------------|--------------|-----------------|-----------|
| Personnel | | | | | | | | | | |
| Teacher | 23.00 | \$ | 1,460,556 | 0.10 | \$ | 5,743 | \$ - | 23.10 | \$ | 1,466,299 |
| Educational Assistant | 5.00 | | 85,654 | 0.50 | | 9,066 | - | 5.50 | \$ | 94,720 |
| Library | 0.50 | | 33,525 | - | | - | - | 0.50 | \$ | 33,525 |
| Principal / Assistant Principal | 1.00 | | 103,882 | - | | - | - | 1.00 | \$ | 103,882 |
| Secretarial / Clerical / Technica | 2.00 | | 54,927 | - | | - | - | 2.00 | \$ | 54,927 |
| Custodian | 2.50 | | 76,800 | - | | - | - | 2.50 | \$ | 76,800 |
| Other | 1.75 | | 62,084 | 0.71 | | 35,654 | - | 2.46 | \$ | 97,738 |
| Benefits | | | 721,746 | | | 23,967 | | | \$ | 745,713 |
| Personnel Total | 35.75 | \$ | 2,599,174 | 1.31 | \$ | 74,430 | \$ - | 37.06 | \$: | 2,673,604 |
| Non-Personnel | | | | | | | | | | |
| Supplies & Materials | | \$ | 8,506 | | \$ | 5 | \$ - | | \$ | 8,511 |
| Other | | | - | | | 868 | - | | \$ | 868 |
| Professional Development | | | - | | | - | - | | \$ | - |
| Purchased Services | | | 7,000 | | | 1,200 | - | | \$ | 8,200 |
| Textbooks | | | - | | | - | - | | \$ | - |
| Equipment/Furniture/Vehicles | | | 292 | | | - | 18,096 | | \$ | 18,388 |
| Computers | | | - | | | - | - | | \$ | - |
| Software | | | 1,000 | | | - | - | | \$ | 1,000 |
| Maintenance & Construction | | | - | | | - | - | | \$ | - |
| Non Personnel Total | | \$ | 16,798 | | \$ | 2,073 | \$18,096 | | \$ | 36,967 |
| Grand Total | 35.75 | \$ | 2,615,972 | 1.31 | \$ | 76,503 | \$18,096 | 37.06 | \$: | 2,710,571 |

Chamiza Elementary School

Location Number 295

5401 Homestead Circle, NW **Address:**

Albuquerque, NM 87120 Heidi Dudley (505) 897-5174 Principal: Phone: Web Address: chamiza.aps.edu

Enrollment: *310*

Home of the "Conejos"



| Fiscal Year 2023 | Operational FTE | C | Operational BUDGET | Grants FTE | Grants BUDGET | | Capital BUDGET | Total FTE | | Total Budget |
|-----------------------------------|--------------------|----|-----------------------|---------------|------------------|--------|-------------------|--------------|-----|-----------------|
| Personnel | | | | | | | | | | |
| Teacher | 24.50 | \$ | 1,506,018 | - | \$ | 1,500 | \$ - | 24.50 | \$ | 1,507,518 |
| Educational Assistant | 13.00 | | 212,566 | 0.50 | | 10,730 | - | 13.50 | \$ | 223,296 |
| Library | 0.50 | | 33,525 | 0.50 | | 29,827 | - | 1.00 | \$ | 63,352 |
| Principal / Assistant Principal | 1.00 | | 103,882 | - | | - | - | 1.00 | \$ | 103,882 |
| Secretarial / Clerical / Technica | 2.00 | | 54,927 | - | | - | - | 2.00 | \$ | 54,927 |
| Custodian | 3.00 | | 92,160 | - | | - | - | 3.00 | \$ | 92,160 |
| Other | 2.50 | | 125,991 | 0.50 | | 25,067 | - | 3.00 | \$ | 151,058 |
| Benefits | | | 818,743 | | | 25,827 | - | | \$ | 844,570 |
| Personnel Total | 46.50 | \$ | 2,947,812 | 1.50 | \$ | 92,951 | \$ - | 48.00 | \$: | 3,040,763 |
| Non-Personnel | | | | | | | | | | |
| Supplies & Materials | | \$ | 18,330 | | \$ | 525 | \$ - | | \$ | 18,855 |
| Other | | | 4,599 | | | 478 | - | | \$ | 5,077 |
| Professional Development | | | - | | | - | - | | \$ | - |
| Purchased Services | | | 1,200 | | | - | - | | \$ | 1,200 |
| Textbooks | | | - | | | - | - | | \$ | - |
| Equipment/Furniture/Vehicles | | | 340 | | | - | 37,351 | | \$ | 37,691 |
| Computers | | | - | | | - | - | | \$ | - |
| Software | | | - | | | 4,500 | - | | \$ | 4,500 |
| Maintenance & Construction | | | - | | | - | - | | \$ | - |
| Non Personnel Total | | \$ | 24,469 | | \$ | 5,503 | \$ 37,351 | | \$ | 67,323 |
| Grand Total | 46.50 | \$ | 2,972,281 | 1.50 | \$ | 98,454 | \$ 37,351 | 48.00 | \$: | 3,108,086 |

Cochiti Elementary School

Location Number 237

Address: 3100 San Isidro Road, NW

Albuquerque, NM 87107 Erin Northern

Principal: Erin Northern (505) 345-1432 Web Address: cochiti.aps.edu

Enrollment: 193

Home of the Cougars



| Fiscal Year 2023 | Operational FTE | Operational BUDGET | Grants Grants FTE BUDGET I | | Capital BUDGET | Total FTE | Total Budget |
|-----------------------------------|--------------------|-----------------------|-------------------------------|------------|-------------------|--------------|-----------------|
| Personnel | | | | | | | |
| Teacher | 15.60 | \$ 971,075 | 1.00 | \$ 58,997 | \$0 | 16.60 | \$1,030,072 |
| Educational Assistant | 3.90 | 67,887 | 0.60 | 11,802 | - | 4.50 | \$ 79,689 |
| Library | 0.50 | 33,525 | 0.30 | 14,693 | - | 0.80 | \$ 48,218 |
| Principal / Assistant Principal | 1.00 | 103,882 | - | - | - | 1.00 | \$ 103,882 |
| Secretarial / Clerical / Technica | 2.00 | 54,927 | - | - | - | 2.00 | \$ 54,927 |
| Custodian | 2.50 | 76,800 | - | - | - | 2.50 | \$ 76,800 |
| Other | 1.75 | 72,948 | 0.75 | 42,257 | - | 2.50 | \$ 115,205 |
| Benefits | | 530,435 | | 50,388 | | | \$ 580,823 |
| Personnel Total | 27.25 | \$ 1,911,479 | 2.65 | \$ 178,137 | \$0 | 29.90 | \$2,089,616 |
| Non-Personnel | | | | | | | |
| Supplies & Materials | | 13,513.00 | | 2,532 | \$0 | | \$ 16,045 |
| Other | | 1,000 | | - | - | | \$ 1,000 |
| Professional Development | | - | | - | - | | \$ - |
| Purchased Services | | 8,081 | | 2,730 | - | | \$ 10,811 |
| Textbooks | | - | | - | - | | \$ - |
| Equipment/Furniture/Vehicles | | 110 | | - | 25,109 | | \$ 25,219 |
| Computers | | - | | - | - | | \$ - |
| Software | | - | | 270 | - | | \$ 270 |
| Maintenance & Construction | | - | | - | - | | \$ - |
| Non Personnel Total | | 22,704.00 | | 5,532.00 | \$25,109 | | \$ 53,345 |
| Grand Total | 27.25 | 1,934,183.00 | 2.65 | 183,669.00 | \$25,109 | 29.90 | \$ 2,142,961 |

Corrales Elementary School

Location Number 351

Address:

200 Target Road Corrales, NM 87048 Liv Baca Hochhausler Principal: Phone: (505) 792-7400 Web Address: corrales.aps.edu

Enrollment: 314

Home of the Cubs - "You can't say you can't play



| Fiscal Year 2023 | Operational | Operational | Grants | Grants | Capital | Total | Total |
|-----------------------------------|-------------|--------------|--------|-----------|-----------|-------|--------------|
| | FTE | BUDGET | FTE | BUDGET | BUDGET | FTE | Budget |
| Personnel | | | | | | | |
| Teacher | 21.90 | 1,353,854 | - | \$ - | \$ - | 21.90 | \$1,353,854 |
| Educational Assistant | 5.00 | 85,654 | 0.50 | 4,644 | - | 5.50 | \$ 90,298 |
| Library | 0.50 | 33,525 | - | - | - | 0.50 | \$ 33,525 |
| Principal / Assistant Principal | 1.00 | 103,882 | - | - | - | 1.00 | \$ 103,882 |
| Secretarial / Clerical / Technica | 2.00 | 54,927 | - | - | - | 2.00 | \$ 54,927 |
| Custodian | 3.50 | 107,520 | - | - | - | 3.50 | \$ 107,520 |
| Other | 2.25 | 111,906 | 0.25 | 12,502 | - | 2.50 | \$ 124,408 |
| Benefits | | 711,413 | | 4,107 | | | \$ 715,520 |
| Personnel Total | 36.15 | \$ 2,562,681 | 0.75 | 21,253.00 | \$0 | 36.90 | \$2,583,934 |
| Non-Personnel | | | | | | | |
| Supplies & Materials | | \$ 16,282 | | \$ - | \$ - | | \$ 16,282 |
| Other | | 4,500 | | - | - | | \$ 4,500 |
| Professional Development | | - | | - | - | | \$ - |
| Purchased Services | | 7,000 | | - | - | | \$ 7,000 |
| Textbooks | | 1,000 | | - | - | | \$ 1,000 |
| Equipment/Furniture/Vehicles | | 11,211 | | - | 27,187 | | \$ 38,398 |
| Computers | | - | | - | - | | \$ - |
| Software | | 500 | | 375 | - | | \$ 875 |
| Maintenance & Construction | | - | | - | - | | \$ - |
| Non Personnel Total | | \$ 40,493 | | \$ 375 | \$ 27,187 | | \$ 68,055 |
| Grand Total | 36.15 | \$ 2,603,174 | 0.75 | \$ 21,628 | \$ 27,187 | 36.90 | \$ 2,651,989 |

Duranes Elementary School

Location Number 249

2436 Zickert Road, NW **Address:**

Albuquerque, NM 87104 Stephanie Trujillo-Weathers (505) 764-2017 Principal: Phone:

Web Address: duranes.aps.edu

Enrollment: *103*

Home of the Unicorns



| Fiscal Year 2023 | Operational FTE | C | perational BUDGET | Grants FTE | Grants BUDGET | Capital UDGET | Total FTE | | Total Budget |
|-----------------------------------|--------------------|----|----------------------|---------------|------------------|------------------|--------------|------|-----------------|
| Personnel | | | | | | | | | |
| Teacher | 12.20 | \$ | 756,401 | 3.40 | \$ 219,781 | \$ - | 15.60 | \$ | 976,182 |
| Educational Assistant | 5.50 | | 92,002 | 2.50 | 44,481 | - | 8.00 | \$ | 136,483 |
| Library | 0.50 | | 33,525 | - | - | - | 0.50 | \$ | 33,525 |
| Principal / Assistant Principal | 1.00 | | 103,882 | - | - | - | 1.00 | \$ | 103,882 |
| Secretarial / Clerical / Technica | 2.00 | | 54,927 | - | - | - | 2.00 | \$ | 54,927 |
| Custodian | 3.00 | | 92,160 | - | - | - | 3.00 | \$ | 92,160 |
| Other | 2.25 | | 103,937 | 1.25 | 59,917 | - | 3.50 | \$ | 163,854 |
| Benefits | - | | 474,743 | - | 123,184 | - | - | \$ | 597,927 |
| Personnel Total | 26.45 | \$ | 1,711,577 | 7.15 | \$ 447,363 | \$ - | 33.60 | \$2 | 2,158,940 |
| Non-Personnel | | | | | | | | | |
| Supplies & Materials | | \$ | 12,296 | | \$ 13,186 | \$ - | | \$ | 25,482 |
| Other | | | - | | 642 | - | | \$ | 642 |
| Professional Development | | | - | | 13,000 | - | | \$ | 13,000 |
| Purchased Services | | | - | | - | - | | \$ | - |
| Textbooks | | | - | | - | - | | \$ | - |
| Equipment/Furniture/Vehicles | | | 45 | | 13,050 | 26,558 | | \$ | 39,653 |
| Computers | | | - | | - | - | | \$ | - |
| Software | | | - | | 12,000 | - | | \$ | 12,000 |
| Maintenance & Construction | | | - | | - | - | | \$ | - |
| Non Personnel Total | | \$ | 12,341 | | \$ 51,878 | \$ 26,558 | | \$ | 90,777 |
| Grand Total | 26.45 | \$ | 1,723,918 | 7.15 | \$ 499,241 | \$ 26,558 | 33.60 | \$ 2 | 2,249,717 |

Griegos Elementary School

Location Number 267

Address: 4040 San Isidro, NW

Albuquerque, NM 87107 Rita Martinez

Principal: Rita Martinez
Phone: (505) 345-3661
Web Address: griegos.aps.edu

Enrollment: 243

Home of the Mustangs



| Fiscal Year 2023 | Operational | (| Operational | Grants | Grants | Capital | Total | | Total |
|-----------------------------------|-------------|----|-------------|--------|--------------|-----------|-------|------|-----------|
| | FTE | | BUDGET | FTE | BUDGET | BUDGET | FTE | | Budget |
| Personnel | | | | | | | | | |
| Teacher | 17.40 | \$ | 1,082,850 | 0.49 | \$ 39,089 | \$ - | 17.89 | \$ | 1,121,939 |
| Educational Assistant | 4.00 | | 66,623 | 0.50 | 9,255 | - | 4.50 | \$ | 75,878 |
| Library | 0.50 | | 33,525 | - | - | - | 0.50 | \$ | 33,525 |
| Principal / Assistant Principal | 1.00 | | 103,882 | - | - | - | 1.00 | \$ | 103,882 |
| Secretarial / Clerical / Technica | 2.00 | | 54,927 | - | - | - | 2.00 | \$ | 54,927 |
| Custodian | 2.50 | | 76,800 | - | - | - | 2.50 | \$ | 76,800 |
| Other | 2.25 | | 96,790 | 0.25 | 10,251 | - | 2.50 | \$ | 107,041 |
| Benefits | | | 582,046 | | 24,195 | | | \$ | 606,241 |
| Personnel Total | 29.65 | \$ | 2,097,443 | 1.24 | \$ 82,790 | \$ - | 30.89 | \$ 2 | 2,180,233 |
| Non-Personnel | | | | | | | | | |
| Supplies & Materials | | \$ | 13,467 | | \$ 725 | \$ - | | \$ | 14,192 |
| Other | | | - | | 1,069 | - | | \$ | 1,069 |
| Professional Development | | | - | | - | _ | | \$ | _ |
| Purchased Services | | | - | | - | - | | \$ | _ |
| Textbooks | | | 2,000 | | - | - | | \$ | 2,000 |
| Equipment/Furniture/Vehicles | | | 140 | | - | 50,583 | | \$ | 50,723 |
| Computers | | | - | | - | - | | \$ | - |
| Software | | | 1,000 | | - | - | | \$ | 1,000 |
| Maintenance & Construction | | | - | | - | - | | \$ | _ |
| Non Personnel Total | | \$ | 16,607 | | \$ 1,794 | \$ 50,583 | | \$ | 68,984 |
| Grand Total | 29.65 | \$ | 2,114,050 | 1.24 | \$ 84,584 | \$ 50,583 | 30.89 | \$ 2 | 2,249,217 |

La Luz Elementary School

Location Number 282

225 Griegos Road, NW Albuquerque, NM 87107 Aura Acabal Address:

Principal: Phone: (505) 761-8415 Web Address: laluz.aps.edu

Enrollment: 125



Home of the La Luz Leopards

| Fiscal Year 2023 | Operational FTE | C | Operational BUDGET | Grants FTE | Grants BUDGET | ipital DGET | Total FTE | | Total Budget |
|-----------------------------------|--------------------|----|-----------------------|---------------|------------------|----------------|--------------|------|-----------------|
| Personnel | | | BODOLI | | DODOLI | JOET | | | Budget |
| Teacher | 14.10 | \$ | 870,215 | 4.00 | \$ 283,794 | \$ - | 18.10 | \$ | 1,154,009 |
| Educational Assistant | 4.00 | | 66,623 | 4.50 | 87,742 | - | 8.50 | \$ | 154,365 |
| Library | 0.50 | | 33,525 | - | - | - | 0.50 | \$ | 33,525 |
| Principal / Assistant Principal | 1.00 | | 103,882 | - | - | - | 1.00 | \$ | 103,882 |
| Secretarial / Clerical / Technica | 2.50 | | 70,813 | - | - | - | 2.50 | \$ | 70,813 |
| Custodian | 2.50 | | 76,800 | - | - | - | 2.50 | \$ | 76,800 |
| Other | 1.75 | | 67,550 | 0.75 | 40,006 | - | 2.50 | \$ | 107,556 |
| Benefits | | | 495,112 | | 146,037 | - | | \$ | 641,149 |
| Personnel Total | 26.35 | \$ | 1,784,520 | 9.25 | \$ 557,579 | \$ - | 35.60 | \$: | 2,342,099 |
| Non-Personnel | | | | | | | | | |
| Supplies & Materials | | \$ | 6,875 | | \$ 6,304 | \$ - | | \$ | 13,179 |
| Other | | | - | | 3,791 | - | | \$ | 3,791 |
| Professional Development | | | - | | - | - | | \$ | - |
| Purchased Services | | | 1,000 | | - | - | | \$ | 1,000 |
| Textbooks | | | - | | - | - | | \$ | - |
| Equipment/Furniture/Vehicles | | | 1,189 | | - | 8,364 | | \$ | 9,553 |
| Computers | | | - | | - | - | | \$ | - |
| Software | | | - | | - | - | | \$ | - |
| Maintenance & Construction | | | - | | - | - | | \$ | - |
| Non Personnel Total | | \$ | 9,064 | | \$ 10,095 | \$ 8,364 | | \$ | 27,523 |
| Grand Total | 26.35 | \$ | 1,793,584 | 9.25 | \$ 567,674 | \$ 8,364 | 35.60 | \$ | 2,369,622 |

Los Ranchos Elementary School

Location Number 336

7609 Fourth Street, NW **Address:**

Albuquerque, NM 87107 Craig Robinson (505) 898-0794 Principal: Phone: Web Address: losranchos.aps.edu

Enrollment: 216

Home of the Roadrunners



| Fiscal Year 2023 | Operational FTE | perational BUDGET | Grants FTE | Grants BUDGET | Capital SUDGET | otal TE | | Total Budget |
|-----------------------------------|--------------------|----------------------|---------------|------------------|-------------------|------------|------|-----------------|
| Personnel | | | | | | | | |
| Teacher | 17.10 | \$ 1,043,056 | 2.50 | \$ 175,495 | \$ - | 19.60 | \$ 1 | ,218,551 |
| Educational Assistant | 10.50 | 174,490 | 1.50 | 27,483 | - | 12.00 | \$ | 201,973 |
| Library | 0.50 | 33,525 | - | - | - | 0.50 | \$ | 33,525 |
| Principal / Assistant Principal | 1.00 | 103,882 | - | - | - | 1.00 | \$ | 103,882 |
| Secretarial / Clerical / Technica | 2.00 | 54,927 | - | - | - | 2.00 | \$ | 54,927 |
| Custodian | 2.50 | 76,800 | - | - | - | 2.50 | \$ | 76,800 |
| Other | 2.25 | 78,804 | 0.25 | 15,103 | - | 2.50 | \$ | 93,907 |
| Benefits | - | 601,235 | - | 71,665 | - | - | \$ | 672,900 |
| Personnel Total | 35.85 | \$ 2,166,719 | 4.25 | \$ 289,746 | \$ - | 40.10 | \$2 | 2,456,465 |
| Non-Personnel | | | | | | | | |
| Supplies & Materials | | \$ 9,898 | | \$ 3,481 | \$ - | | \$ | 13,379 |
| Other | | 500 | | - | - | | \$ | 500 |
| Professional Development | | 3,000 | | - | - | | \$ | 3,000 |
| Purchased Services | | 4,950 | | - | - | | \$ | 4,950 |
| Textbooks | | 750 | | 905 | - | | \$ | 1,655 |
| Equipment/Furniture/Vehicles | | 620 | | - | 18,937 | | \$ | 19,557 |
| Computers | | - | | - | - | | \$ | - |
| Software | | 100 | | 4,000 | - | | \$ | 4,100 |
| Maintenance & Construction | | - | | - | - | | \$ | - |
| Non Personnel Total | | \$ 19,818 | | \$ 8,386 | \$ 18,937 | | \$ | 47,141 |
| Grand Total | 35.85 | \$ 2,186,537 | 4.25 | \$ 298,132 | \$ 18,937 | 40.10 | \$ 2 | 2,503,606 |

<u>Douglas MacArthur Elementary School</u>

Location Number 303

Address: 1100 MacArthur Rd., NW

Albuquerque, NM 87107

Principal: Fred March
Phone: (505) 344-1482
Web Address: macarthur.aps.edu

Enrollment: 179

Home of the Lions - "Where excellence begins."



| Fiscal Year 2023 | Operational FTE | perational BUDGET | Grants FTE | E | Grants BUDGET | Capital BUDGET | Total FTE | | Total Budget |
|-----------------------------------|--------------------|----------------------|---------------|----|------------------|-------------------|--------------|------|-----------------|
| Personnel | | | | | | | | | |
| Teacher | 15.35 | \$ 933,325 | 1.25 | \$ | 93,742 | \$ - | 16.60 | \$ | 1,027,067 |
| Educational Assistant | 7.00 | 114,215 | 0.50 | | 9,652 | - | 7.50 | \$ | 123,867 |
| Library | 0.50 | 33,525 | - | | - | - | 0.50 | \$ | 33,525 |
| Principal / Assistant Principal | 1.00 | 103,882 | - | | - | - | 1.00 | \$ | 103,882 |
| Secretarial / Clerical / Technica | 2.00 | 54,927 | - | | - | - | 2.00 | \$ | 54,927 |
| Custodian | 2.50 | 76,800 | - | | - | - | 2.50 | \$ | 76,800 |
| Other | 1.75 | 75,621 | 0.50 | | 30,529 | - | 2.25 | \$ | 106,150 |
| Benefits | | 534,776 | | | 49,821 | | | \$ | 584,597 |
| Personnel Total | 30.10 | \$ 1,927,071 | 2.25 | \$ | 183,744 | \$ - | 32.35 | \$ 2 | 2,110,815 |
| Non-Personnel | | | | | | | | | |
| Supplies & Materials | | \$ 7,991 | | \$ | 4,135 | \$ - | | \$ | 12,126 |
| Other | | 5,210 | | | 5,779 | - | | \$ | 10,989 |
| Professional Development | | - | | | - | - | | \$ | - |
| Purchased Services | | - | | | - | - | | \$ | - |
| Textbooks | | - | | | - | - | | \$ | - |
| Equipment/Furniture/Vehicles | | - | | | - | 35,832 | | \$ | 35,832 |
| Computers | | - | | | - | - | | \$ | - |
| Software | | 3,000 | | | 3,200 | - | | \$ | 6,200 |
| Maintenance & Construction | | - | | | - | - | | \$ | - |
| Non Personnel Total | | \$ 16,201 | | \$ | 13,114 | \$ 35,832 | | \$ | 65,147 |
| Grand Total | 30.10 | \$ 1,943,272 | 2.25 | \$ | 196,858 | \$ 35,832 | 32.35 | \$ 2 | 2,175,962 |

Marie M. Hughes Elementary School

Location Number 365

Address: 5701 Mojave, NW

Albuquerque, NM 87120 Jenna Bludworth

Principal: Jenna Bludworth
Phone: (505) 897-3080
Web Address: mariehughes.aps.edu

Enrollment: 392

Home of Husky Pride



| Fiscal Year 2023 | Operational FTE | C | perational BUDGET | Grants FTE | Grants BUDGET | Capital SUDGET | Total FTE | | Total Budget |
|-----------------------------------|--------------------|----|----------------------|---------------|------------------|-------------------|--------------|------|-----------------|
| Personnel | | | | | | | | | |
| Teacher | 30.60 | \$ | 1,851,229 | - | \$ 500 | \$ - | 30.60 | \$ | 1,851,729 |
| Educational Assistant | 16.00 | | 260,158 | 1.00 | 27,721 | - | 17.00 | \$ | 287,879 |
| Library | 1.00 | | 67,050 | - | - | - | 1.00 | \$ | 67,050 |
| Principal / Assistant Principal | 1.00 | | 103,882 | - | - | - | 1.00 | \$ | 103,882 |
| Secretarial / Clerical / Technica | 2.00 | | 54,927 | - | - | - | 2.00 | \$ | 54,927 |
| Custodian | 3.50 | | 107,520 | - | - | - | 3.50 | \$ | 107,520 |
| Other | 2.50 | | 119,649 | 0.50 | 30,009 | - | 3.00 | \$ | 149,658 |
| Benefits | - | | 986,538 | - | 24,025 | - | - | \$ | 1,010,563 |
| Personnel Total | 56.60 | \$ | 3,550,953 | 1.50 | \$ 82,255 | \$ - | 58.10 | \$: | 3,633,208 |
| Non-Personnel | | | | | | | | | |
| Supplies & Materials | | \$ | 20,000 | | \$ 1,238 | \$ - | | \$ | 21,238 |
| Other | | | 1,000 | | 400 | - | | \$ | 1,400 |
| Professional Development | | | 6,034 | | 36,134 | - | | \$ | 42,168 |
| Purchased Services | | | 200 | | 1,500 | - | | \$ | 1,700 |
| Textbooks | | | 1,492 | | - | - | | \$ | 1,492 |
| Equipment/Furniture/Vehicles | | | 1,862 | | - | 70,812 | | \$ | 72,674 |
| Computers | | | - | | - | - | | \$ | - |
| Software | | | 500 | | 25,650 | - | | \$ | 26,150 |
| Maintenance & Construction | | | - | | - | - | | \$ | - |
| Non Personnel Total | | \$ | 31,088 | | \$ 64,922 | \$ 70,812 | | \$ | 166,822 |
| Grand Total | 56.60 | \$ | 3,582,041 | 1.50 | \$ 147,177 | \$ 70,812 | 58.10 | \$ | 3,800,030 |

<u>Mission Avenue Elementary School</u>

Location Number 309

725 Mission Avenue, NE **Address:**

Albuquerque, NM 87107 Frances Garcia Principal: Phone: (505) 344-5269 Web Address: missionavenue.aps.edu

Enrollment: *326*

Excellence In Education



| Fiscal Year 2023 | Operational | C | Operational | Grants | Grants | | Capital | Total | Total |
|-----------------------------------|-------------|----|-------------|--------|---------------|----|---------|-------|-----------------|
| 113641 1641 2023 | FTE | | BUDGET | FTE | BUDGET | = | BUDGET | FTE | Budget |
| Personnel | | | | | | | | | |
| Teacher | 25.10 | \$ | 1,530,589 | 2.00 | \$ 171,942 | \$ | - | 27.10 | \$ 1,702,531 |
| Educational Assistant | 10.00 | | 168,141 | 0.50 | 12,004 | | - | 10.50 | \$ 180,145 |
| Library | 0.50 | | 33,525 | - | - | | - | 0.50 | \$ 33,525 |
| Principal / Assistant Principal | 1.00 | | 103,882 | - | - | | - | 1.00 | \$ 103,882 |
| Secretarial / Clerical / Technica | 2.00 | | 54,927 | - | - | | - | 2.00 | \$ 54,927 |
| Custodian | 3.00 | | 92,160 | - | - | | - | 3.00 | \$ 92,160 |
| Other | 2.50 | | 126,831 | 1.00 | 40,371 | | - | 3.50 | \$ 167,202 |
| Benefits | | | 811,410 | | 65,446 | | - | - | \$ 876,856 |
| Personnel Total | 44.10 | \$ | 2,921,465 | 3.50 | \$ 289,763 | \$ | - | 47.60 | \$ 3,211,228 |
| Non-Personnel | | | | | | | | | |
| Supplies & Materials | | \$ | 19,513 | | \$ 21,198 | \$ | - | | \$ 40,711 |
| Other | | | 5,000 | | 35,000 | | - | | \$ 40,000 |
| Professional Development | | | - | | 65,800 | | - | | \$ 65,800 |
| Purchased Services | | | 1,000 | | 45,700 | | - | | \$ 46,700 |
| Textbooks | | | - | | - | | - | | \$ - |
| Equipment/Furniture/Vehicles | | | 3,120 | | 10,000 | | 67,614 | | \$ 80,734 |
| Computers | | | - | | 15,000 | | - | | \$ 15,000 |
| Software | | | - | | 460 | | - | | \$ 460 |
| Maintenance & Construction | | | - | | - | | - | | \$ - |
| Non Personnel Total | | \$ | 28,633 | | \$ 193,158 | \$ | 67,614 | | \$ 289,405 |
| Grand Total | 44.10 | \$ | 2,950,098 | 3.50 | \$ 482,921 | \$ | 67,614 | 47.60 | \$ 3,500,633 |

Petroglyph Elementary School

317 **Location Number**

5100 Marna Lynn Ave., NW Albuquerque, NM 87114 Kristina Perea Salazar **Address:**

Principal: Phone: (505) 898-0923 Web Address: petroglyph.aps.edu

Enrollment: 497

Home of the Macaws



| Fiscal Year 2023 | Operational FTE | | erational SUDGET | Grants FTE | Grants BUDGET | Cap BUD(| | Total FTE | | Total Budget |
|-----------------------------------|--------------------|------|---------------------|---------------|------------------|-------------|------|--------------|------|-----------------|
| Personnel | | | | | | | | | | |
| Teacher | 31.60 | \$ 1 | 1,933,920 | 1.10 | \$ 128,099 | \$ | - | 32.70 | \$2 | 2,062,019 |
| Educational Assistant | 15.00 | | 250,628 | 2.00 | 43,370 | | - | 17.00 | \$ | 293,998 |
| Library | 1.00 | | 67,050 | - | - | | - | 1.00 | \$ | 67,050 |
| Principal / Assistant Principal | 2.00 | | 190,122 | - | - | | - | 2.00 | \$ | 190,122 |
| Secretarial / Clerical / Technica | 2.00 | | 54,927 | - | - | | - | 2.00 | \$ | 54,927 |
| Custodian | 4.00 | | 122,880 | - | - | | - | 4.00 | \$ | 122,880 |
| Other | 2.50 | | 123,356 | 0.50 | 25,066 | | - | 3.00 | \$ | 148,422 |
| Benefits | | 1 | 1,055,311 | | 68,390 | | | | \$ 1 | 1,123,701 |
| Personnel Total | 58.10 | \$ 3 | 3,798,194 | 3.60 | \$ 264,925 | \$ | - | 61.70 | \$ 4 | 4,063,119 |
| Non-Personnel | | | | | | | | | | |
| Supplies & Materials | | \$ | 19,500 | | \$ 3,716 | \$ | - | | \$ | 23,216 |
| Other | | | 12,000 | | - | | - | | \$ | 12,000 |
| Professional Development | | | 7,000 | | - | | - | | \$ | 7,000 |
| Purchased Services | | | 2,500 | | - | | - | | \$ | 2,500 |
| Textbooks | | | 2,000 | | - | | - | | \$ | 2,000 |
| Equipment/Furniture/Vehicles | | | 4,318 | | - | 80 | ,594 | | \$ | 84,912 |
| Computers | | | - | | - | | - | | \$ | - |
| Software | | | 7,799 | | 4,499 | | - | | \$ | 12,298 |
| Maintenance & Construction | | | - | | - | | - | | \$ | - |
| Non Personnel Total | | \$ | 55,117 | | \$ 8,215 | \$ 80 | ,594 | | \$ | 143,926 |
| Grand Total | 58.10 | \$ 3 | 3,853,311 | 3.60 | \$ 273,140 | \$ 80 | ,594 | 61.70 | \$ 4 | 1,207,045 |

Seven Bar Elementary School

Location Number 265

Address:

4501 Seven Bar Loop, NW Albuquerque, NM 87114 Roberta Montoya (505) 899-2797 Principal: Phone: Web Address: 7-bar.aps.edu

Enrollment: 486

Home of the Wranglers



| Fiscal Year 2023 | Operational FTE | C | perational BUDGET | Grants FTE | Grants BUDGET | Capital BUDGET | Total FTE | | Total Budget |
|-----------------------------------|--------------------|----|----------------------|---------------|------------------|-------------------|--------------|------|-----------------|
| Personnel | | | | | | | | | |
| Teacher | 38.40 | \$ | 2,333,565 | 0.20 | \$ 9,796 | \$ - | 38.60 | \$2 | 2,343,361 |
| Educational Assistant | 24.00 | | 393,404 | 1.00 | 17,667 | - | 25.00 | \$ | 411,071 |
| Library | 0.50 | | 33,525 | 0.75 | 35,649 | - | 1.25 | \$ | 69,174 |
| Principal / Assistant Principal | 1.00 | | 103,882 | - | - | - | 1.00 | \$ | 103,882 |
| Secretarial / Clerical / Technica | 2.00 | | 54,927 | - | - | - | 2.00 | \$ | 54,927 |
| Custodian | 5.00 | | 153,600 | - | - | - | 5.00 | \$ | 153,600 |
| Other | 3.00 | | 159,551 | 0.50 | 25,066 | - | 3.50 | \$ | 184,617 |
| Benefits | | | 1,244,007 | | 42,799 | | | \$ ' | 1,286,806 |
| Personnel Total | 73.90 | \$ | 4,476,461 | 2.45 | \$ 130,977 | \$0 | 76.35 | \$ 4 | 4,607,438 |
| Non-Personnel | | | | | | | | | |
| Supplies & Materials | | \$ | 23,000 | | \$ 1,050 | \$0 | | \$ | 24,050 |
| Other | | | 5,506 | | 1,698 | - | | \$ | 7,204 |
| Professional Development | | | - | | 5,418 | - | | \$ | 5,418 |
| Purchased Services | | | 3,000 | | - | - | | \$ | 3,000 |
| Textbooks | | | - | | - | - | | \$ | - |
| Equipment/Furniture/Vehicles | | | 1,716 | | - | 116,340 | | \$ | 118,056 |
| Computers | | | - | | - | - | | \$ | - |
| Software | | | - | | - | - | | \$ | - |
| Maintenance & Construction | | | - | | - | - | | \$ | - |
| Non Personnel Total | | \$ | 33,222 | | \$ 8,166 | \$ 116,340 | | \$ | 157,728 |
| Grand Total | 73.90 | \$ | 4,509,683 | 2.45 | \$ 139,143 | \$ 116,340 | 76.35 | \$ 4 | 1,765,166 |

Sierra Vista Elementary School

Location Number 356

Address: 10220 Paseo del Norte, NW

Albuquerque, NM 87114

Principal: Jaclyn Bogue
Phone: (505) 898-0272
Web Address: sierravista.aps.edu

Enrollment: 442

Home of the Scorpions - "Where Children Come First"



| Fiscal Year 2023 | Operational | C | perational | Grants | Grants | Capital | Total | | Total |
|-----------------------------------|-------------|----|------------|--------|---------------|-----------|-------|-----|----------|
| 110001 1001 2020 | FTE | | BUDGET | FTE | BUDGET | BUDGET | FTE | | Budget |
| Personnel | | | | | | | | | |
| Teacher | 31.63 | \$ | 1,931,740 | 2.47 | \$ 147,725 | \$ - | 34.10 | \$2 | ,079,465 |
| Educational Assistant | 13.00 | | 222,067 | 3.00 | 60,354 | - | 16.00 | \$ | 282,421 |
| Library | 0.50 | | 33,525 | 0.50 | 35,330 | - | 1.00 | \$ | 68,855 |
| Principal / Assistant Principal | 1.00 | | 103,882 | - | - | - | 1.00 | \$ | 103,882 |
| Secretarial / Clerical / Technica | 2.00 | | 54,927 | - | - | - | 2.00 | \$ | 54,927 |
| Custodian | 3.00 | | 92,160 | _ | - | - | 3.00 | \$ | 92,160 |
| Other | 2.50 | | 118,632 | 0.50 | 30,528 | - | 3.00 | \$ | 149,160 |
| Benefits | | | 983,644 | | 119,791 | | | \$1 | ,103,435 |
| Personnel Total | 53.63 | \$ | 3,540,577 | 6.47 | \$ 393,728 | \$ - | 60.10 | \$3 | ,934,305 |
| Non-Personnel | | | | | | | | | |
| Supplies & Materials | | \$ | 23,355 | | \$ 3,958 | \$ - | | \$ | 27,313 |
| Other | | | 1,000 | | 1,025 | - | | \$ | 2,025 |
| Professional Development | | | 4,000 | | - | - | | \$ | 4,000 |
| Purchased Services | | | 600 | | - | - | | \$ | 600 |
| Textbooks | | | 500 | | - | - | | \$ | 500 |
| Equipment/Furniture/Vehicles | | | - | | - | 57,564 | | \$ | 57,564 |
| Computers | | | - | | - | - | | \$ | - |
| Software | | | - | | - | - | | \$ | - |
| Maintenance & Construction | | | - | | - | - | | \$ | - |
| Non Personnel Total | | \$ | 29,455 | | \$ 4,983 | \$ 57,564 | | \$ | 92,002 |
| Grand Total | 53.63 | \$ | 3,570,032 | 6.47 | \$ 398,711 | \$ 57,564 | 60.10 | \$4 | ,026,307 |

Sunset View Elementary School

Location Number 393

6121 Paradise Blvd., NW Address:

Albuquerque, NM 87114 Linda Townsend-Johnson Principal:

Phone: (505) 792-3254 Web Address: sunsetview.aps.edu

490 **Enrollment**:

Home of the Mountain Lions



| Fiscal Year 2023 | Operational FTE | C | Operational BUDGET | Grants FTE | E | Grants BUDGET | Capital BUDGET | Total FTE | | Total Budget |
|-----------------------------------|--------------------|----|-----------------------|---------------|----|------------------|-------------------|--------------|------|-----------------|
| Personnel | | | | | | | | | | |
| Teacher | 27.60 | \$ | 1,732,289 | - | \$ | - | \$ - | 27.60 | \$ 1 | ,732,289 |
| Educational Assistant | 6.00 | | 104,685 | 1.00 | | 18,829 | - | 7.00 | \$ | 123,514 |
| Library | 0.50 | | 33,525 | - | | - | - | 0.50 | \$ | 33,525 |
| Principal / Assistant Principal | 2.00 | | 190,122 | - | | - | - | 2.00 | \$ | 190,122 |
| Secretarial / Clerical / Technica | 2.00 | | 54,927 | - | | - | - | 2.00 | \$ | 54,927 |
| Custodian | 3.00 | | 92,160 | - | | - | - | 3.00 | \$ | 92,160 |
| Other | 2.50 | | 123,835 | 0.50 | | 25,066 | - | 3.00 | \$ | 148,901 |
| Benefits | | | 895,396 | | | 12,278 | | | \$ | 907,674 |
| Personnel Total | 43.60 | \$ | 3,226,939 | 1.50 | \$ | 56,173 | \$ - | 45.10 | \$3 | 3,283,112 |
| Non-Personnel | | | | | | | | | | |
| Supplies & Materials | | \$ | 15,922 | | \$ | - | \$ - | | \$ | 15,922 |
| Other | | | 6,000 | | | - | - | | \$ | 6,000 |
| Professional Development | | | 6,500 | | | - | - | | \$ | 6,500 |
| Purchased Services | | | 1,600 | | | - | - | | \$ | 1,600 |
| Textbooks | | | 6,928 | | | 1,125 | - | | \$ | 8,053 |
| Equipment/Furniture/Vehicles | | | - | | | - | 39,512 | | \$ | 39,512 |
| Computers | | | - | | | - | - | | \$ | - |
| Software | | | - | | | - | - | | \$ | - |
| Maintenance & Construction | | | - | | | - | - | | \$ | - |
| Non Personnel Total | | \$ | 36,950 | | \$ | 1,125 | \$ 39,512 | | \$ | 77,587 |
| Grand Total | 43.60 | \$ | 3,263,889 | 1.50 | \$ | 57,298 | \$ 39,512 | 45.10 | \$ 3 | 3,360,699 |

Tierra Antigua Elementary School

Location Number 389

Address: 8121 Rainbow Blvd., NW

Albuquerque, NM 87114 Shelby Sanchez

Principal: Shelby Sanchez
Phone: (505) 792-3262
Web Address: tierraantigua.aps.edu

Enrollment: 824

Home of the Firebirds - "EXPECT IT! LEARN IT! LIVE IT!"



| Fiscal Year 2023 | Operational FTE | C | Operational BUDGET | Grants FTE | Grants BUDGET | Capital BUDGET | | Total FTE | | Total Budget |
|-----------------------------------|--------------------|----|-----------------------|---------------|------------------|-------------------|---|--------------|------|-----------------|
| Personnel | | | | | | | | | | |
| Teacher | 50.10 | \$ | 3,117,955 | - | \$ - | \$ | - | 50.10 | \$3 | 3,117,955 |
| Educational Assistant | 14.00 | | 241,098 | 1.00 | 18,132 | | - | 15.00 | \$ | 259,230 |
| Library | 2.00 | | 86,081 | - | - | | - | 2.00 | \$ | 86,081 |
| Principal / Assistant Principal | 2.00 | | 190,122 | - | - | | - | 2.00 | \$ | 190,122 |
| Secretarial / Clerical / Technica | 3.00 | | 81,207 | - | - | | - | 3.00 | \$ | 81,207 |
| Custodian | 4.00 | | 122,880 | - | - | | - | 4.00 | \$ | 122,880 |
| Other | 3.50 | | 187,532 | 0.50 | 25,731 | | - | 4.00 | \$ | 213,263 |
| Benefits | | | 1,549,846 | | 24,793 | | | | \$ 1 | ,574,639 |
| Personnel Total | 78.60 | \$ | 5,576,721 | 1.50 | \$ 68,656 | \$ | - | 80.10 | \$ 5 | 5,645,377 |
| Non-Personnel | | | | | | | | | | |
| Supplies & Materials | | \$ | 35,206 | | \$ - | \$ | - | | \$ | 35,206 |
| Other | | | 26,462 | | 1,850 | | - | | \$ | 28,312 |
| Professional Development | | | 10,200 | | - | | - | | \$ | 10,200 |
| Purchased Services | | | 2,000 | | - | | - | | \$ | 2,000 |
| Textbooks | | | - | | - | | - | | \$ | - |
| Equipment/Furniture/Vehicles | | | 10,630 | | - | 65,21 | 0 | | \$ | 75,840 |
| Computers | | | - | | - | | 0 | | \$ | 0 |
| Software | | | 16,700 | | - | | - | | \$ | 16,700 |
| Maintenance & Construction | | | - | | - | | - | | \$ | _ |
| Non Personnel Total | | \$ | 101,198 | | \$ 1,850 | \$ 65,21 | 0 | | \$ | 168,258 |
| Grand Total | 78.60 | \$ | 5,677,919 | 1.50 | \$ 70,506 | \$ 65,21 | 0 | 80.10 | \$ 5 | ,813,635 |

Ventana Ranch Elementary School

Location Number 264

Address:

6801 Ventana Village Rd. Albuquerque, NM 87114 Vernadette Chavez Principal: Phone: (505) 890-7375 Web Address: ventanaranch.aps.edu

Enrollment: *590*

Home of the Roadrunners



| Fiscal Year 2023 | Operational FTE | C | perational BUDGET | Grants FTE | Grants BUDGET | Capital UDGET | Total FTE | | Total Budget |
|-----------------------------------|--------------------|----|----------------------|---------------|------------------|------------------|--------------|------|-----------------|
| Personnel | | | | | | | | | |
| Teacher | 37.77 | \$ | 2,355,155 | 2.00 | \$ 141,000 | \$ - | 39.77 | \$ 2 | 2,496,155 |
| Educational Assistant | 9.00 | | 157,254 | 3.00 | 57,285 | - | 12.00 | \$ | 214,539 |
| Library | 1.00 | | 67,050 | - | - | - | 1.00 | \$ | 67,050 |
| Principal / Assistant Principal | 2.00 | | 190,122 | - | - | - | 2.00 | \$ | 190,122 |
| Secretarial / Clerical / Technica | 2.00 | | 54,927 | - | - | - | 2.00 | \$ | 54,927 |
| Custodian | 4.50 | | 138,240 | - | - | - | 4.50 | \$ | 138,240 |
| Other | 2.50 | | 125,350 | 0.50 | 25,005 | - | 3.00 | \$ | 150,355 |
| Benefits | | | 1,187,898 | | 81,124 | | | \$ 1 | ,269,022 |
| Personnel Total | 58.77 | \$ | 4,275,996 | 5.50 | \$ 304,414 | \$ - | 64.27 | \$ 4 | 1,580,410 |
| Non-Personnel | | | | | | | | | |
| Supplies & Materials | | \$ | 20,650 | | \$ 550 | \$ - | | \$ | 21,200 |
| Other | | | - | | - | - | | \$ | - |
| Professional Development | | | 260 | | - | - | | \$ | 260 |
| Purchased Services | | | 1,100 | | - | - | | \$ | 1,100 |
| Textbooks | | | 17,000 | | 550 | - | | \$ | 17,550 |
| Equipment/Furniture/Vehicles | | | 942 | | - | 92,932 | | \$ | 93,874 |
| Computers | | | - | | - | - | | \$ | - |
| Software | | | 700 | | - | - | | \$ | 700 |
| Maintenance & Construction | | | - | | - | - | | \$ | - |
| Non Personnel Total | | \$ | 40,652 | | \$ 1,100 | \$ 92,932 | | \$ | 134,684 |
| Grand Total | 58.77 | \$ | 4,316,648 | 5.50 | \$ 305,514 | \$ 92,932 | 64.27 | \$ 4 | 1,715,094 |

Middle Schools

Garfield Middle School

Location Number 410

Address: 3501 Sixth Street, NW

Albuquerque, NM 87107 Joshua McLair

Principal: Phone: (505) 344-1647 garfield.aps.edu **334** Web Address:

Enrollment:



| | | | | | | - | | | | |
|-----------------------------------|-------------|-------|----------|--------|-----------|---------|---------|-------|------|-----------|
| Fiscal Year 2023 | Operational | | rational | Grants | Grants | | Capital | Total | | Total |
| | FTE | BL | JDGET | FTE | BUDGET | | BUDGET | FTE | | Budget |
| Personnel | | | | | | | | | | |
| Teacher | 27.90 | \$ 1, | 652,266 | 2.00 | \$ 165,79 | 97 \ | - \$ | 29.90 | \$ 1 | ,818,063 |
| Educational Assistant | 5.00 | | 79,320 | - | | - | - | 5.00 | \$ | 79,320 |
| Library | 1.00 | | 19,031 | - | | - | - | 1.00 | \$ | 19,031 |
| Principal / Assistant Principal | 2.00 | | 219,912 | - | | - | - | 2.00 | \$ | 219,912 |
| Secretarial / Clerical / Technica | 2.00 | | 54,927 | - | | - | - | 2.00 | \$ | 54,927 |
| Custodian | 4.50 | | 138,240 | - | | - | - | 4.50 | \$ | 138,240 |
| Other | 3.65 | | 160,794 | 0.85 | 38,52 | 22 | - | 4.50 | \$ | 199,316 |
| Benefits | | | 891,875 | | 89,1 | 14 | | | \$ | 980,989 |
| Personnel Total | 46.05 | \$ 3, | 216,365 | 2.85 | \$ 293,43 | 33 \$ | - 8 | 48.90 | \$3 | 3,509,798 |
| Non-Personnel | | | | | | | | | | |
| Supplies & Materials | | \$ | 17,394 | | \$ 25,60 |)6 \$ | 5 - | | \$ | 43,000 |
| Other | | | 2,074 | | 28,11 | 14 | - | | \$ | 30,188 |
| Professional Development | | | 1,200 | | 51,20 | 00 | - | | \$ | 52,400 |
| Purchased Services | | | 2,450 | | 55,00 | 00 | - | | \$ | 57,450 |
| Textbooks | | | - | | 3,00 | 00 | - | | \$ | 3,000 |
| Equipment/Furniture/Vehicles | | | 313 | | 11,00 | 00 | 24,854 | | \$ | 36,167 |
| Computers | | | - | | 15,00 | 00 | - | | \$ | 15,000 |
| Software | | | 4,500 | | 15,00 | 00 | - | | \$ | 19,500 |
| Maintenance & Construction | | | - | | | - | - | | \$ | - |
| Non Personnel Total | | \$ | 27,931 | | \$ 203,92 | 20 \$ | 24,854 | | \$ | 256,705 |
| Grand Total | 46.05 | \$ 3, | 244,296 | 2.85 | \$ 497,35 | 53 \$ | 24,854 | 48.90 | \$3 | 3,766,503 |

James Monroe Middle School

Location Number 490

6100 Paradise Blvd., NW **Address:**

Albuquerque, NM 87114 Michelle Vela

Principal: Phone: (505) 897-0101 Web Address: jamesmonroe.aps.edu

Enrollment: 804

Home of the Raptors



| Fiscal Year 2023 | Operational FTE | Operational BUDGET | Grants FTE | Grants BUDGET | Capital BUDGET | Total FTE | Total Budget |
|-----------------------------------|--------------------|-----------------------|---------------|------------------|-------------------|--------------|-----------------|
| Personnel | | | | | | | |
| Teacher | 52.25 | \$ 3,171,699 | - | \$ 39,903 | \$ - | 52.25 | \$3,211,602 |
| Educational Assistant | 10.50 | 174,482 | - | - | - | 10.50 | \$ 174,482 |
| Library | 0.50 | 33,525 | - | - | - | 0.50 | \$ 33,525 |
| Principal / Assistant Principal | 2.00 | 219,912 | - | - | - | 2.00 | \$ 219,912 |
| Secretarial / Clerical / Technica | 4.00 | 112,979 | - | - | - | 4.00 | \$ 112,979 |
| Custodian | 5.50 | 168,960 | - | - | - | 5.50 | \$ 168,960 |
| Other | 4.50 | 248,838 | 1.50 | 69,914 | - | 6.00 | \$ 318,752 |
| Benefits | | 1,586,607 | | 31,092 | | | \$1,617,699 |
| Personnel Total | 79.25 | \$ 5,717,002 | 1.50 | \$ 140,909 | - | 80.75 | \$ 5,857,911 |
| Non-Personnel | | | | | | | |
| Supplies & Materials | | \$ 36,134 | | \$ 4,703 | \$ - | | \$ 40,837 |
| Other | | 6,000 | | - | - | | \$ 6,000 |
| Professional Development | | - | | 10,800 | - | | \$ 10,800 |
| Purchased Services | | - | | - | - | | \$ - |
| Textbooks | | 216 | | - | - | | \$ 216 |
| Equipment/Furniture/Vehicles | | 4 | | - | 197,064 | | \$ 197,068 |
| Computers | | - | | - | - | | \$ - |
| Software | | 14,000 | | - | - | | \$ 14,000 |
| Maintenance & Construction | | - | | - | - | | \$ - |
| Non Personnel Total | | \$ 56,354 | | \$ 15,503 | \$ 197,064 | | \$ 268,921 |
| Grand Total | 79.25 | \$ 5,773,356 | 1.50 | \$ 156,412 | \$ 197,064 | 80.75 | \$6,126,832 |

Lyndon B. Johnson Middle School

Location Number 485

Address: 6811 Taylor Ranch Dr., NW

Albuquerque, NM 87120

Principal: Dana Lee
Phone: (505) 898-1492
Web Address: lbj.aps.edu
Enrollment: 623

Home of the Coyotes - "Believe - Achieve - Succeed"



| Fiscal Year 2023 | Operational FTE | (| Operational BUDGET | Grants FTE | Grants BUDGET | Capital BUDGET | Total FTE | | Total Budget |
|-----------------------------------|--------------------|----|-----------------------|---------------|------------------|-------------------|--------------|------|-----------------|
| Personnel | | | | | | | | | |
| Teacher | 46.30 | \$ | 2,798,880 | 1.20 | \$ 72,815 | \$ - | 47.50 | \$2 | 2,871,695 |
| Educational Assistant | 16.20 | | 263,950 | - | - | - | 16.20 | \$ | 263,950 |
| Library | 1.00 | | 19,031 | - | - | - | 1.00 | \$ | 19,031 |
| Principal / Assistant Principal | 2.00 | | 219,912 | - | - | - | 2.00 | \$ | 219,912 |
| Secretarial / Clerical / Technica | 2.30 | | 64,459 | - | - | - | 2.30 | \$ | 64,459 |
| Custodian | 6.00 | | 184,320 | - | - | - | 6.00 | \$ | 184,320 |
| Other | 4.50 | | 242,406 | 0.50 | 30,527 | - | 5.00 | \$ | 272,933 |
| Benefits | | | 1,457,131 | | 34,334 | | | \$ 1 | 1,491,465 |
| Personnel Total | 78.30 | \$ | 5,250,089 | 1.70 | \$ 137,676 | \$ - | 80.00 | \$ 5 | 5,387,765 |
| Non-Personnel | | | | | | | | | |
| Supplies & Materials | | \$ | 16,600 | | \$ 1,194 | \$ - | | \$ | 17,794 |
| Other | | | 660 | | 2,190 | - | | \$ | 2,850 |
| Professional Development | | | - | | 375 | - | | \$ | 375 |
| Purchased Services | | | 3,700 | | - | - | | \$ | 3,700 |
| Textbooks | | | 5,862 | | 775 | - | | \$ | 6,637 |
| Equipment/Furniture/Vehicles | | | 4,983 | | - | 93,723 | | \$ | 98,706 |
| Computers | | | - | | - | - | | \$ | - |
| Software | | | 8,410 | | 3,020 | - | | \$ | 11,430 |
| Maintenance & Construction | | | | | - | \$ - | | \$ | - |
| Non Personnel Total | | \$ | 40,215 | | \$ 7,554 | \$ 93,723 | | \$ | 141,492 |
| Grand Total | 78.30 | \$ | 5,290,304 | 1.70 | \$ 145,230 | \$ 93,723 | 80.08 | \$! | 5,529,257 |

Taft Middle School

Location Number 455

Address: 620 Schulte Road, NW

Albuquerque, NM 87107 Anthony Lovato (505) 344-4389 Principal: Phone: Web Address: taft.aps.edu **Enrollment**: *303*

Home of the Trojans



| Fiscal Year 2023 | Operational FTE | C | Operational BUDGET | Grants FTE | Grants BUDGET | apital IDGET | Total FTE | | Total Budget |
|-----------------------------------|--------------------|----|-----------------------|---------------|------------------|-----------------|--------------|------|-----------------|
| Personnel | | | | | | | | | |
| Teacher | 23.17 | \$ | 1,411,425 | 0.53 | \$ 37,010 | \$ - | 23.70 | \$ 1 | ,448,435 |
| Educational Assistant | 2.00 | | 31,728 | - | - | - | 2.00 | \$ | 31,728 |
| Library | 1.50 | | 28,547 | - | - | - | 1.50 | \$ | 28,547 |
| Principal / Assistant Principal | 1.50 | | 170,324 | - | - | - | 1.50 | \$ | 170,324 |
| Secretarial / Clerical / Technica | 2.00 | | 54,927 | - | - | - | 2.00 | \$ | 54,927 |
| Custodian | 6.00 | | 184,320 | - | - | - | 6.00 | \$ | 184,320 |
| Other | 2.50 | | 122,482 | 0.50 | 30,527 | - | 3.00 | \$ | 153,009 |
| Benefits | | | 768,256 | | 27,622 | | | \$ | 795,878 |
| Personnel Total | 38.67 | \$ | 2,772,009 | 1.03 | \$ 95,159 | \$ - | 39.70 | \$2 | 2,867,168 |
| Non-Personnel | | | | | | | | | |
| Supplies & Materials | | \$ | 7,267 | | \$ 1,500 | \$ - | | \$ | 8,767 |
| Other | | | - | | - | - | | \$ | - |
| Professional Development | | | - | | 1,452 | - | | \$ | 1,452 |
| Purchased Services | | | - | | - | - | | \$ | - |
| Textbooks | | | 6,810 | | - | - | | \$ | 6,810 |
| Equipment/Furniture/Vehicles | | | 2,075 | | - | 7,724 | | \$ | 9,799 |
| Computers | | | 12,998 | | - | - | | \$ | 12,998 |
| Software | | | - | | 12,271 | - | | \$ | 12,271 |
| Maintenance & Construction | | | - | | - | - | | \$ | - |
| Non Personnel Total | | \$ | 29,150 | | \$ 15,223 | \$ 7,724 | | \$ | 52,097 |
| Grand Total | 38.67 | \$ | 2,801,159 | 1.03 | \$ 110,382 | \$ 7,724 | 39.70 | \$ 2 | 2,919,265 |

Taylor Middle School

457 **Location Number**

8200 Guadalupe Trail, NW **Address:**

Albuquerque, NM 87114 Andrea Carabajal (505) 898-3666 **Principal:** Phone: Web Address: taylor.aps.edu

*3*39 **Enrollment**:

Home of the Thunderbirds - "Believe, Achieve, Succeed"



| Fiscal Year 2023 | Operational FTE | perational BUDGET | Grants FTE | Grants BUDGET | Capital BUDGET | Total FTE | Total Budget |
|-----------------------------------|--------------------|----------------------|---------------|------------------|-------------------|--------------|-----------------|
| Personnel | | | | | | | |
| Teacher | 29.00 | \$ 1,759,842 | 0.60 | \$ 46,258 | \$ - | 29.60 | \$ 1,806,100 |
| Educational Assistant | 12.00 | 190,368 | - | - | - | 12.00 | \$ 190,368 |
| Library | 0.50 | 33,525 | - | - | - | 0.50 | \$ 33,525 |
| Principal / Assistant Principal | 2.00 | 219,912 | - | - | - | 2.00 | \$ 219,912 |
| Secretarial / Clerical / Technica | 2.00 | 54,927 | - | - | - | 2.00 | \$ 54,927 |
| Custodian | 5.00 | 153,600 | - | - | - | 5.00 | \$ 153,600 |
| Other | 3.50 | 168,208 | 0.50 | 30,386 | - | 4.00 | \$ 198,594 |
| Benefits | | 990,501 | | 23,797 | | | \$ 1,014,298 |
| Personnel Total | 54.00 | \$ 3,570,883 | 1.10 | \$ 100,441 | \$ - | 55.10 | \$ 3,671,324 |
| Non-Personnel | | | | | | | |
| Supplies & Materials | | \$ 19,000 | | \$ 1,825 | \$ - | | \$ 20,825 |
| Other | | 1,401 | | 1,555 | - | | \$ 2,956 |
| Professional Development | | 7,374 | | 9,626 | - | | \$ 17,000 |
| Purchased Services | | 1,000 | | - | - | | \$ 1,000 |
| Textbooks | | 3,045 | | - | - | | \$ 3,045 |
| Equipment/Furniture/Vehicles | | 18,157 | | - | 45,207 | | \$ 63,364 |
| Computers | | - | | - | - | | \$ - |
| Software | | 3,000 | | - | - | | \$ 3,000 |
| Maintenance & Construction | | - | | - | - | | \$ - |
| Non Personnel Total | | \$ 52,977 | | \$ 13,006 | \$ 45,207 | | \$ 111,190 |
| Grand Total | 54.00 | \$ 3,623,860 | 1.10 | \$ 113,447 | \$ 45,207 | 55.10 | \$ 3,782,514 |

Tony Hillerman Middle School

Location Number 492

8101 Rainbow Blvd. NW **Address:**

Albuquerque, NM 87114 Michelle Armijo (505) 792-0698 tonyhillerman.aps.edu Principal: Phone: Web Address:

1,068 **Enrollment**:

Home of the Thunder



| Fiscal Year 2023 | Operational FTE | C | perational BUDGET | Grants FTE | Grants BUDGET | Capital BUDGET | Total FTE | | Total Budget |
|-----------------------------------|--------------------|----|----------------------|---------------|------------------|-------------------|--------------|------|-----------------|
| Personnel | | | | | | | | | |
| Teacher | 66.70 | \$ | 4,067,926 | - | \$ 1,000 | \$ - | 66.70 | \$4 | ,068,926 |
| Educational Assistant | 8.00 | | 128,904 | - | - | - | 8.00 | \$ | 128,904 |
| Library | 1.00 | | 67,050 | - | - | - | 1.00 | \$ | 67,050 |
| Principal / Assistant Principal | 3.00 | | 319,088 | - | - | - | 3.00 | \$ | 319,088 |
| Secretarial / Clerical / Technica | 3.00 | | 81,207 | - | - | - | 3.00 | \$ | 81,207 |
| Custodian | 6.50 | | 199,680 | - | - | - | 6.50 | \$ | 199,680 |
| Other | 4.00 | | 247,670 | 0.50 | 25,005 | - | 4.50 | \$ | 272,675 |
| Benefits | | | 1,965,293 | | 6,392 | | | \$ 1 | ,971,685 |
| Personnel Total | 92.20 | \$ | 7,076,818 | 0.50 | \$ 32,397 | \$ - | 92.70 | \$7 | ,109,215 |
| Non-Personnel | | | | | | | | | |
| Supplies & Materials | | \$ | 29,608 | | \$ - | \$ - | | \$ | 29,608 |
| Other | | | - | | 216 | - | | \$ | 216 |
| Professional Development | | | 15,000 | | - | - | | \$ | 15,000 |
| Purchased Services | | | 7,500 | | - | - | | \$ | 7,500 |
| Textbooks | | | 980 | | - | - | | \$ | 980 |
| Equipment/Furniture/Vehicles | | | 1,660 | | - | 171,612 | | \$ | 173,272 |
| Computers | | | - | | - | - | | \$ | - |
| Software | | | 15,000 | | - | - | | \$ | 15,000 |
| Maintenance & Construction | | | - | | - | - | | \$ | - |
| Non Personnel Total | | \$ | 69,748 | | \$ 216 | \$ 171,612 | | \$ | 241,576 |
| Grand Total | 92.20 | \$ | 7,146,566 | 0.50 | \$ 32,613 | \$ 171,612 | 92.70 | \$7 | ,350,791 |

High Schools

Cibola High School

Location Number 580

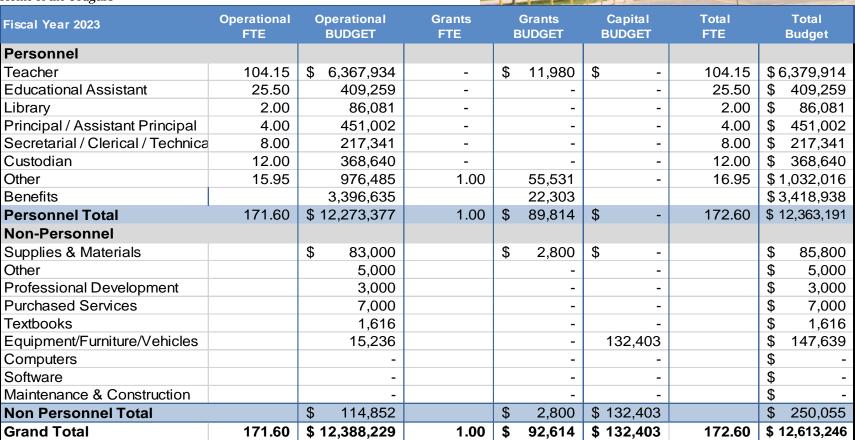
Address: 1510 Ellison Dr., NW

Albuquerque, NM 87114

Principal: Pamela Meyer Phone: (505) 897-0110 Web Address: cibola.aps.edu

Enrollment: 1,729

Home of the Cougars



Valley High School

560 Location Number

Address: 1505 Candelaria Rd., NW

Albuquerque, NM 87107 Anthony Griego (505) 345-9021 Principal: Phone: Web Address: valley.aps.edu

Enrollment: 1,047

Home of the Vikings



| Fiscal Year 2023 | Operational FTE | C | perational BUDGET | Grants FTE | Grants BUDGET | Capital BUDGET | Total FTE | | Total Budget |
|-----------------------------------|--------------------|----|----------------------|---------------|------------------|-------------------|--------------|------|-----------------|
| Personnel | | | | | | | | | |
| Teacher | 72.80 | \$ | 4,454,303 | 1.90 | \$ 163,568 | \$ - | 74.70 | \$ 4 | 4,617,871 |
| Educational Assistant | 25.00 | | 396,575 | - | - | - | 25.00 | \$ | 396,575 |
| Library | 2.00 | | 86,081 | - | - | - | 2.00 | \$ | 86,081 |
| Principal / Assistant Principal | 3.50 | | 397,102 | 0.50 | 45,000 | - | 4.00 | \$ | 442,102 |
| Secretarial / Clerical / Technica | 5.00 | | 138,501 | - | - | - | 5.00 | \$ | 138,501 |
| Custodian | 11.00 | | 337,920 | - | - | - | 11.00 | \$ | 337,920 |
| Other | 15.55 | | 908,034 | 0.65 | 34,008 | - | 16.20 | \$ | 942,042 |
| Benefits | | | 2,565,439 | | 97,126 | | | \$ 2 | 2,662,565 |
| Personnel Total | 134.85 | \$ | 9,283,955 | 3.05 | \$ 339,702 | \$ - | 137.90 | \$ 9 | 9,623,657 |
| Non-Personnel | | | | | | | | | |
| Supplies & Materials | | \$ | 34,349 | | \$ 36,550 | \$ - | | \$ | 70,899 |
| Other | | | 4,000 | | 30,000 | - | | \$ | 34,000 |
| Professional Development | | | 5,000 | | 50,000 | - | | \$ | 55,000 |
| Purchased Services | | | 36,500 | | 55,000 | - | | \$ | 91,500 |
| Textbooks | | | 20,000 | | 5,000 | - | | \$ | 25,000 |
| Equipment/Furniture/Vehicles | | | 1,493 | | 13,853 | 177,511 | | \$ | 192,857 |
| Computers | | | - | | 20,000 | - | | \$ | 20,000 |
| Software | | | - | | 15,000 | - | | \$ | 15,000 |
| Maintenance & Construction | | | - | | - | - | | \$ | - |
| Non Personnel Total | | \$ | 101,342 | | \$ 225,403 | \$ 177,511 | | \$ | 504,256 |
| Grand Total | 134.85 | \$ | 9,385,297 | 3.05 | \$ 565,105 | \$ 177,511 | 137.90 | \$ | 10,127,913 |

Volcano Vista High School

Location Number 575

8100 Rainbow Blvd., NW **Address:**

Albuquerque, NM 87114 Melissa Sedillo Principal: Phone: (505) 880-2595 Web Address: volcanovista.aps.edu

Enrollment: 2,241

Home of the Hawks



| Fiscal Year 2023 | Operational FTE | Operational BUDGET | Grants FTE | Grants BUDGET | Capital BUDGET | Total FTE | Total Budget |
|-----------------------------------|--------------------|-----------------------|---------------|------------------|-------------------|--------------|-----------------|
| Personnel | | | | | | | |
| Teacher | 132.80 | \$ 8,168,524 | - | \$ - | \$ - | 132.80 | \$8,168,524 |
| Educational Assistant | 30.00 | 475,890 | - | - | - | 30.00 | \$ 475,890 |
| Library | 2.00 | 86,081 | - | - | - | 2.00 | \$ 86,081 |
| Principal / Assistant Principal | 5.00 | 558,802 | - | - | - | 5.00 | \$ 558,802 |
| Secretarial / Clerical / Technica | 10.00 | 262,652 | - | - | - | 10.00 | \$ 262,652 |
| Custodian | 13.00 | 399,360 | - | - | - | 13.00 | \$ 399,360 |
| Other | 18.40 | 1,066,917 | 0.50 | 50,207 | - | 18.90 | \$1,117,124 |
| Benefits | | 4,221,908 | | 17,256 | | | \$4,239,164 |
| Personnel Total | 211.20 | \$ 15,240,134 | 0.50 | \$ 67,463 | \$ - | 211.70 | \$ 15,307,597 |
| Non-Personnel | | | | | | | |
| Supplies & Materials | | \$ 73,100 | | \$ - | \$ - | | \$ 73,100 |
| Other | | 10,000 | | 950 | - | | \$ 10,950 |
| Professional Development | | 10,000 | | 2,000 | - | | \$ 12,000 |
| Purchased Services | | 16,200 | | - | - | | \$ 16,200 |
| Textbooks | | 29,554 | | - | - | | \$ 29,554 |
| Equipment/Furniture/Vehicles | | 18,081 | | - | 162,772 | | \$ 180,853 |
| Computers | | 4,999 | | - | - | | \$ 4,999 |
| Software | | 20,000 | | - | - | | \$ 20,000 |
| Maintenance & Construction | | - | | - | 0 | | \$ 0 |
| Non Personnel Total | | \$ 181,934 | | \$ 2,950 | \$ 162,772 | | \$ 347,656 |
| Grand Total | 211.20 | \$ 15,422,068 | 0.50 | \$ 70,413 | \$ 162,772 | 211.70 | \$ 15,655,253 |

Schools of Choice

Career Enrichment Center

Location Number *592*

Address: 807 Mountain Rd., NE

Albuquerque, NM 87102 Patrick Arguelles (505) 247-3658 Principal: Phone: cec.aps.edu 200 Web Address: **Enrollment**:

Home of "The Elements"



| Fiscal Year 2023 | Operational FTE | C | perational BUDGET | Grants FTE | Grants SUDGET | Capital BUDGET | Total FTE | Total Budget |
|-----------------------------------|--------------------|----|----------------------|---------------|------------------|-------------------|--------------|-----------------|
| Personnel | | | | | | | | |
| Teacher | 38.35 | \$ | 2,387,129 | - | \$ - | \$ - | 38.35 | \$2,387,129 |
| Educational Assistant | 2.25 | | 42,820 | - | - | - | 2.25 | \$ 42,820 |
| Library | - | | - | - | - | - | - | \$ - |
| Principal / Assistant Principal | 2.00 | | 222,919 | - | - | - | 2.00 | \$ 222,919 |
| Secretarial / Clerical / Technica | 5.00 | | 144,493 | - | - | - | 5.00 | \$ 144,493 |
| Custodian | 3.00 | | 92,160 | - | - | - | 3.00 | \$ 92,160 |
| Other | 4.15 | | 197,658 | 0.25 | 3,119 | - | 4.40 | \$ 200,777 |
| Benefits | | | 1,187,261 | | 2,088 | | | \$1,189,349 |
| Personnel Total | 54.75 | \$ | 4,274,440 | 0.25 | \$ 5,207 | \$ - | 55.00 | \$4,279,647 |
| Non-Personnel | | | | | | | | |
| Supplies & Materials | | \$ | 37,920 | | \$ - | \$ - | | \$ 37,920 |
| Other | | | 800 | | - | - | | \$ 800 |
| Professional Development | | | 2,000 | | - | - | | \$ 2,000 |
| Purchased Services | | | 83,043 | | - | - | | \$ 83,043 |
| Textbooks | | | 2,310 | | - | - | | \$ 2,310 |
| Equipment/Furniture/Vehicles | | | 1,500 | | - | 71 | | \$ 1,571 |
| Computers | | | - | | - | - | | \$ - |
| Software | | | - | | - | - | | \$ - |
| Maintenance & Construction | | | - | | - | - | | \$ - |
| Non Personnel Total | | \$ | 127,573 | | \$ - | \$ 71 | | \$ 127,644 |
| Grand Total | 54.75 | \$ | 4,402,013 | 0.25 | \$ 5,207 | \$ 71 | 55.00 | \$ 4,407,291 |

Coyote Willow Family School

Location Number 952

Address: 7125 Irving Blvd. NW

Albuquerque, NM 87114 Adrianne Elkins

Principal: Adrianne Elkins
Phone: (505) 253-0050
Web Address: cwfs.aps.edu
Enrollment: 250

Coyote Willow: A School of Choice



| Coyote Willow: A School of Choice | | | | | | | | | | | |
|-----------------------------------|-------------|----|-------------|--------|----|--------|----------|----|-------|------|-----------|
| Fiscal Year 2023 | Operational | C | Operational | Grants | | Grants | Capital | | Total | | Total |
| | FTE | | BUDGET | FTE | E | BUDGET | BUDGET | | FTE | | Budget |
| Personnel | | | | | | | | | | | |
| Teacher | 17.40 | \$ | 1,095,800 | - | \$ | - | \$ | - | 17.40 | \$ 1 | ,095,800 |
| Educational Assistant | 1.50 | | 28,547 | - | | - | | - | 1.50 | \$ | 28,547 |
| Library | - | | - | - | | - | | - | - | \$ | - |
| Principal / Assistant Principal | 1.00 | | 119,889 | - | | - | | - | 1.00 | \$ | 119,889 |
| Secretarial / Clerical / Technica | 1.50 | | 44,533 | - | | - | | - | 1.50 | \$ | 44,533 |
| Custodian | 1.50 | | 46,080 | - | | - | | - | 1.50 | \$ | 46,080 |
| Other | 1.75 | | 69,464 | 0.25 | | 12,503 | | - | 2.00 | \$ | 81,967 |
| Benefits | | | 538,706 | | | 4,807 | | | | \$ | 543,513 |
| Personnel Total | 24.65 | \$ | 1,943,019 | 0.25 | \$ | 17,310 | \$ | - | 24.90 | \$ 1 | ,960,329 |
| Non-Personnel | | | | | | | | | | | |
| Supplies & Materials | | \$ | 21,942 | | \$ | - | \$ | - | | \$ | 21,942 |
| Other | | | 4,474 | | | - | | - | | \$ | 4,474 |
| Professional Development | | | - | | | - | | - | | \$ | - |
| Purchased Services | | | 700 | | | - | | - | | \$ | 700 |
| Textbooks | | | 16,000 | | | - | | - | | \$ | 16,000 |
| Equipment/Furniture/Vehicles | | | 14,300 | | | - | 13,22 | 5 | | \$ | 27,525 |
| Computers | | | - | | | - | | - | | \$ | - |
| Software | | | 200 | | | - | | - | | \$ | 200 |
| Maintenance & Construction | | | - | | | - | | - | | \$ | - |
| Non Personnel Total | | \$ | 57,616 | | \$ | - | \$ 13,22 | 25 | | \$ | 70,841 |
| Grand Total | 24.65 | \$ | 2,000,635 | 0.25 | \$ | 17,310 | \$ 13,22 | 25 | 24.90 | \$ 2 | 2,031,170 |

<u>eCADEMY</u>

Location Number 517 Address: 5300 Cutler NE

Albuquerque, NM 87110 Erin Easley (505) 247-4209 Principal: Phone: Web Address: ecademy.aps.edu

Enrollment: 928

The Home of the Night Owls



| Fiscal Year 2023 | Operational FTE | C | Operational BUDGET | Grants FTE | Grants BUDGET | apital JDGET | Total FTE | Total Budget | |
|------------------------------------|--------------------|----|-----------------------|---------------|------------------|-----------------|--------------|-----------------|--|
| Personnel | | | | | | | | | |
| Teacher | 39.60 | \$ | 2,426,513 | 1.60 | \$ 109,930 | \$ - | 41.20 | \$ 2,536,443 | |
| Educational Assistant | 3.00 | | 57,093 | - | - | - | 3.00 | \$ 57,093 | |
| Library | 0.40 | | 26,820 | - | - | - | 0.40 | \$ 26,820 | |
| Principal / Assistant Principal | 3.00 | | 325,949 | - | - | - | 3.00 | \$ 325,949 | |
| Secretarial / Clerical / Technical | 4.00 | | 118,113 | - | _ | - | 4.00 | \$ 118,113 | |
| Custodian | 1.50 | | 47,080 | - | - | - | 1.50 | \$ 47,080 | |
| Other | 3.40 | | 239,211 | 0.30 | 21,292 | - | 3.70 | \$ 260,503 | |
| Benefits | | | 1,247,743 | | 56,382 | | | \$ 1,304,125 | |
| Personnel Total | 54.90 | \$ | 4,488,522 | 1.90 | \$ 187,604 | \$ - | 56.80 | \$ 4,676,126 | |
| Non-Personnel | | | | | | | | | |
| Supplies & Materials | | \$ | 11,636 | | \$ 5,896 | \$ - | | \$ 17,532 | |
| Other | | | 2,000 | | 4,115 | - | | \$ 6,115 | |
| Professional Development | | | - | | - | - | | \$ - | |
| Purchased Services | | | - | | - | - | | \$ - | |
| Textbooks | | | - | | - | - | | \$ - | |
| Equipment/Furniture/Vehicles | | | 2,000 | | - | 8,737 | | \$ 10,737 | |
| Computers | | | 1,000 | | - | - | | \$ 1,000 | |
| Software | | | - | | - | - | | \$ - | |
| Maintenance & Construction | | | - | | - | - | | \$ - | |
| Non Personnel Total | | \$ | 16,636 | | \$ 10,011 | \$ 8,737 | | \$ 35,384 | |
| Grand Total | 54.90 | \$ | 4,505,158 | 1.90 | \$ 197,615 | \$ 8,737 | 56.80 | \$ 4,711,510 | |

Juvenile Detention Center

548 Location Number

5100 2nd St., SW **Address:**

Albuquerque, NM 87107 Meghan Miller (505) 342-3723 Principal: Phone: Web Address: jdc.aps.edu

Enrollment: 25



Home of the Dust Devils - "Together we make it work"

| Tiome of the Dust Devils - Together we | | _ | marational | Cranto | Cranto | enite! | Total | Total |
|--|--------------------|----|----------------------|---------------|------------------|-----------------|-------|-----------------|
| Fiscal Year 2023 | Operational FTE | U | perational BUDGET | Grants FTE | Grants BUDGET | apital JDGET | FTE | Budget |
| Personnel | | | | | | | | |
| Teacher | 11.70 | \$ | 716,332 | - | \$ - | \$ - | 11.70 | \$ 716,332 |
| Educational Assistant | 1.00 | | 17,863 | 2.00 | 46,695 | - | 3.00 | \$ 64,558 |
| Library | - | | - | - | - | - | - | \$ - |
| Principal / Assistant Principal | 1.00 | | 119,889 | - | - | - | 1.00 | \$ 119,889 |
| Secretarial / Clerical / Technica | 1.60 | | 48,335 | - | - | - | 1.60 | \$ 48,335 |
| Custodian | - | | - | - | - | - | - | \$ - |
| Other | - | | - | - | - | - | - | \$ - |
| Benefits | | | 345,568 | | 20,615 | | | \$ 366,183 |
| Personnel Total | 15.30 | \$ | 1,247,987 | 2.00 | \$ 67,310 | \$ - | 17.30 | \$ 1,315,297 |
| Non-Personnel | | | | | | | | |
| Supplies & Materials | | \$ | 11,500 | | \$ - | \$ - | | \$ 11,500 |
| Other | | | 1,500 | | - | - | | \$ 1,500 |
| Professional Development | | | 4,168 | | - | - | | \$ 4,168 |
| Purchased Services | | | 3,700 | | - | - | | \$ 3,700 |
| Textbooks | | | 1,000 | | - | - | | \$ 1,000 |
| Equipment/Furniture/Vehicles | | | 10,253 | | - | 6,660 | | \$ 16,913 |
| Computers | | | - | | - | - | | \$ - |
| Software | | | 3,179 | | - | - | | \$ 3,179 |
| Maintenance & Construction | | | - | | - | - | | \$ - |
| Non Personnel Total | | \$ | 35,300 | | \$ - | \$ 6,660 | | \$ 41,960 |

Vision Quest Alternative

840 **Location Number**

Address:

Located at McKinley, Harrision and John Adams Middle Schools Albuquerque, NM 87125 Meghan Miller (505) 352-0343 Principal: Phone: Web Address: visionquest.aps.edu

Enrollment:

Vision Quest: A School of Choice



| Fiscal Year 2023 | Operational FTE | perational BUDGET | Grants FTE | Grants UDGET | apital JDGET | Total FTE | Total Budget |
|-----------------------------------|--------------------|----------------------|---------------|-----------------|-----------------|--------------|-----------------|
| Personnel | | | | | | | |
| Teacher | 7.15 | \$ 446,758 | - | \$ - | \$ - | 7.15 | \$ 446,758 |
| Educational Assistant | 1.00 | 21,031 | - | - | - | 1.00 | \$ 21,031 |
| Library | - | - | - | - | - | - | \$ - |
| Principal / Assistant Principal | - | - | - | - | - | - | \$ - |
| Secretarial / Clerical / Technica | 1.00 | 31,647 | - | - | - | 1.00 | \$ 31,647 |
| Custodian | - | - | - | - | - | - | \$ - |
| Other | 1.00 | 72,050 | - | - | - | 1.00 | \$ 72,050 |
| Benefits | | 219,340 | | | | | \$ 219,340 |
| Personnel Total | 10.15 | \$ 790,826 | - | \$ - | \$ - | 10.15 | \$ 790,826 |
| Non-Personnel | | | | | | | |
| Supplies & Materials | | \$ 18,000 | | \$ 1,800 | \$ - | | \$ 19,800 |
| Other | | 1,000 | | 232 | - | | \$ 1,232 |
| Professional Development | | 8,500 | | - | - | | \$ 8,500 |
| Purchased Services | | 5,000 | | - | - | | \$ 5,000 |
| Textbooks | | 2,234 | | - | - | | \$ 2,234 |
| Equipment/Furniture/Vehicles | | 6,000 | | - | 9,254 | | \$ 15,254 |
| Computers | | 5,000 | | - | - | | \$ 5,000 |
| Software | | 5,000 | | - | - | | \$ 5,000 |
| Maintenance & Construction | | - | | - | - | | \$ - |
| Non Personnel Total | | \$ 50,734 | | \$ 2,032 | \$ 9,254 | | \$ 62,020 |

Learning Zone: 4

Associate Superintendent . - Learning Zone 4

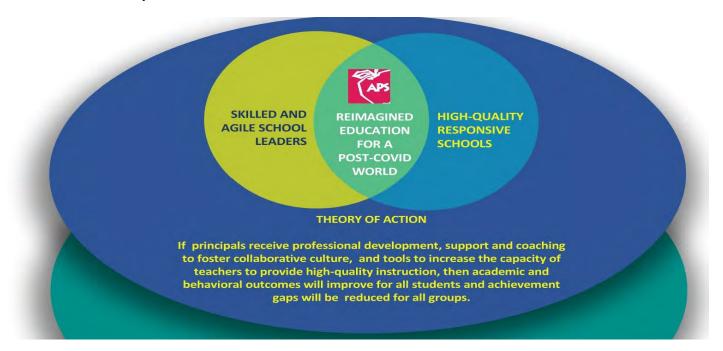


6400 Uptown Blvd NE, Suite 600 East Albuquerque, NM 87110 **Leadership:** Troy Hughes

Phone: (505) 880-2589

A vertical approach to education. Learning Zone #4 includes Del Norte, Eldorado, La Cueva and Sandia high schools and their feeder schools.

Zone 2022/2023 Theory of Action



Zone 4 Budget: Salaries and Non-Salary Accounts \$454,843

The non-salary accounts will be used to support work in the zone including *additional* principal professional development, my own professional development and general supplies and materials. We support our principals with our Theory of Action and our Zone focus making sure each student is meeting their full potential, In Every School Every Day in Every Classroom

Elementary Schools

Arroyo Del Oso Elementary School

Location Number 329

Address: 6504 Harper, NE

Albuquerque, NM 87109

Principal: Deborah Henley
Phone: (505) 821-9393
Web Address: arroyodeloso.aps.edu

Enrollment: 314

Home of the Bears - "ADO is oso responsible, respectful, caring and safe"



| Fiscal Year 2023 | Operational | Operational Control | Grants | Grants | Capital | Total | Total |
|------------------------------------|-------------|---------------------|--------|-----------|-----------|-------|--------------|
| FISCAL TEAT 2023 | FTE | BUDGET | FTE | BUDGET | BUDGET | FTE | Budget |
| Personnel | | | | | | | |
| Teacher | 25.60 | \$ 1,575,358 | - | \$ - | \$ - | 25.60 | \$ 1,575,358 |
| Educational Assistant | 18.00 | 299,886 | 0.50 | 7,301 | - | 18.50 | \$ 307,187 |
| Library | 0.50 | 33,525 | 0.50 | 29,824 | - | 1.00 | \$ 63,349 |
| Principal / Assistant Principal | 1.00 | 103,882 | - | - | - | 1.00 | \$ 103,882 |
| Secretarial / Clerical / Technical | 2.00 | 54,927 | - | - | - | 2.00 | \$ 54,927 |
| Custodian | 3.00 | 92,160 | - | - | - | 3.00 | \$ 92,160 |
| Other | 2.25 | 109,081 | 0.25 | 15,264 | - | 2.50 | \$ 124,345 |
| Benefits | | 869,928 | | 18,184 | | | \$ 888,112 |
| Personnel Total | 52.35 | \$ 3,138,747 | 1.25 | \$ 70,573 | \$ - | 53.60 | \$ 3,209,320 |
| Non-Personnel | | | | | | | |
| Supplies & Materials | | \$ 22,632 | | \$ 11,439 | \$ - | | \$ 34,071 |
| Other | | 5,000 | | - | - | | \$ 5,000 |
| Professional Development | | 200 | | - | - | | \$ 200 |
| Purchased Services | | 2,082 | | - | - | | \$ 2,082 |
| Textbooks | | 8,000 | | 6,175 | - | | \$ 14,175 |
| Equipment/Furniture/Vehicles | | 1,700 | | - | 83,581 | | \$ 85,281 |
| Computers | | - | | - | - | | \$ - |
| Software | | 5,000 | | 7,000 | - | | \$ 12,000 |
| Maintenance & Construction | | - | | - | - | | \$ - |
| Non Personnel Total | | \$ 44,614 | | \$ 24,614 | \$ 83,581 | | \$ 152,809 |
| Grand Total | 52.35 | \$ 3,183,361 | 1.25 | \$ 95,187 | \$ 83,581 | 53.60 | \$ 3,362,129 |

Bel Air Elementary School

Location Number 228

Address: 4725 Candelaria Road, NE

Albuquerque, NM 87110 Hannah Mainolfa

Principal: Hannah Mainolfa
Phone: (505) 888-4033
Web Address: bel-air.aps.edu

Enrollment: 252

Home of the Bengals - "All Bengals at Bel-Air have PAW Power! We are responsible, respectful, caring and safe."



| Fiscal Year 2023 | Operational | Operational | Grants | Grants | Capital | Total | Total |
|------------------------------------|-------------|--------------|--------|------------|-----------|-------|--------------|
| 113001 1001 2023 | FTE | BUDGET | FTE | BUDGET | BUDGET | FTE | Budget |
| Personnel | | | | | | | |
| Teacher | 19.10 | \$ 1,237,712 | 2.00 | \$ 172,022 | \$ - | 21.10 | \$ 1,409,734 |
| Educational Assistant | 9.00 | 162,812 | 2.00 | 43,919 | - | 11.00 | \$ 206,731 |
| Library | 0.50 | 36,408 | - | - | - | 0.50 | \$ 36,408 |
| Principal / Assistant Principal | 1.00 | 108,520 | - | - | - | 1.00 | \$ 108,520 |
| Secretarial / Clerical / Technical | 2.00 | 56,574 | - | - | - | 2.00 | \$ 56,574 |
| Custodian | 3.50 | 110,747 | - | - | - | 3.50 | \$ 110,747 |
| Other | 1.75 | 87,991 | 1.75 | 83,416 | - | 3.50 | \$ 171,407 |
| Benefits | | 691,992 | | 114,755 | | | \$ 806,747 |
| Personnel Total | 36.85 | \$ 2,492,756 | 5.75 | \$ 414,112 | \$ - | 42.60 | \$ 2,906,868 |
| Non-Personnel | | | | | | | |
| Supplies & Materials | | \$ 24,435 | | \$ 26,542 | \$ - | | \$ 50,977 |
| Other | | 20,000 | | - | - | | \$ 20,000 |
| Professional Development | | 3,470 | | 23,533 | - | | \$ 27,003 |
| Purchased Services | | 2,000 | | - | - | | \$ 2,000 |
| Textbooks | | - | | - | - | | \$ - |
| Equipment/Furniture/Vehicles | | 350 | | - | 33,806 | | \$ 34,156 |
| Computers | | - | | - | - | | \$ - |
| Software | | - | | - | - | | \$ - |
| Maintenance & Construction | | - | | - | - | | \$ - |
| Non Personnel Total | | \$ 50,255 | | \$ 50,075 | \$ 33,806 | | \$ 134,136 |
| Grand Total | 36.85 | \$ 2,543,011 | 5.75 | \$ 464,187 | \$ 33,806 | 42.60 | \$3,041,004 |

Bellehaven Elementary School

Location Number 229

Address: 8701 Princess Jeanne St., NE

Albuquerque, NM 87112

Principal: Kimberly Baiamonte
Phone: (505) 298-7489
Web Address: bellehaven.aps.edu

Enrollment: 229

Home of the Bobcats - All of us together are better than any one of us on our best day.



| Fiscal Year 2023 | Operational | Operational | Grants | Grants | Capital | Total | Total |
|------------------------------------|-------------|--------------|--------|------------|-----------|-------|--------------|
| Fiscal Teal 2025 | FTE | BUDGET | FTE | BUDGET | BUDGET | FTE | Budget |
| Personnel | | | | | | | |
| Teacher | 17.05 | \$ 1,121,389 | 2.55 | \$ 178,367 | \$ - | 19.60 | \$ 1,299,756 |
| Educational Assistant | 6.00 | 109,612 | 2.00 | 45,161 | - | 8.00 | \$ 154,773 |
| Library | 0.50 | 36,317 | - | - | - | 0.50 | \$ 36,317 |
| Principal / Assistant Principal | 1.00 | 108,520 | - | - | - | 1.00 | \$ 108,520 |
| Secretarial / Clerical / Technical | 2.00 | 56,574 | - | - | - | 2.00 | \$ 56,574 |
| Custodian | 2.50 | 79,105 | - | - | - | 2.50 | \$ 79,105 |
| Other | 1.75 | 77,130 | 0.50 | 20,085 | - | 2.25 | \$ 97,215 |
| Benefits | | 610,543 | | 92,438 | | | \$ 702,981 |
| Personnel Total | 30.80 | \$ 2,199,190 | 5.05 | \$ 336,051 | \$ - | 35.85 | \$ 2,535,241 |
| Non-Personnel | | | | | | | |
| Supplies & Materials | | \$ 13,039 | | \$ 26,422 | \$ - | | \$ 39,461 |
| Other | | 2,000 | | 1,283 | - | | \$ 3,283 |
| Professional Development | | 8,650 | | 10,000 | - | | \$ 18,650 |
| Purchased Services | | - | | - | - | | \$ - |
| Textbooks | | - | | - | - | | \$ - |
| Equipment/Furniture/Vehicles | | - | | - | 33,015 | | \$ 33,015 |
| Computers | | 2,252 | | - | - | | \$ 2,252 |
| Software | | - | | 1,000 | - | | \$ 1,000 |
| Maintenance & Construction | | - | | - | - | | \$ - |
| Non Personnel Total | | \$ 25,941 | | \$ 38,705 | \$ 33,015 | | \$ 97,661 |
| Grand Total | 30.80 | \$ 2,225,131 | 5.05 | \$ 374,756 | \$ 33,015 | 35.85 | \$ 2,632,902 |

Comanche Elementary School

Location Number 241

3505 Pennsylvania St. ,NE Albuquerque, NM 87110 Cheryl Wheeler **Address:**

Principal: Phone: (505) 884-5275 comanche.aps.edu Web Address:

Enrollment: *317*

Home of the Bears



| Fiscal Year 2023 | Operational | Operational | Grants | Grants | Capital | Total | Total |
|------------------------------------|-------------|--------------|--------|------------|-----------|-------|--------------|
| riscal feat 2025 | FTE | BUDGET | FTE | BUDGET | BUDGET | FTE | Budget |
| Personnel | | | | | | | |
| Teacher | 23.60 | \$ 1,456,689 | 1.00 | \$ 56,000 | \$ - | 24.60 | \$ 1,512,689 |
| Educational Assistant | 7.40 | 128,324 | 2.10 | 43,948 | - | 9.50 | \$ 172,272 |
| Library | 1.00 | 67,050 | - | - | - | 1.00 | \$ 67,050 |
| Principal / Assistant Principal | 1.00 | 103,882 | - | - | - | 1.00 | \$ 103,882 |
| Secretarial / Clerical / Technical | 2.00 | 54,927 | - | - | - | 2.00 | \$ 54,927 |
| Custodian | 3.00 | 92,160 | - | - | - | 3.00 | \$ 92,160 |
| Other | 2.25 | 86,785 | 0.25 | 12,635 | - | 2.50 | \$ 99,420 |
| Substitutes | | | | | | | |
| Benefits | | 764,904 | | 39,850 | | | \$ 804,754 |
| Personnel Total | 40.25 | \$ 2,754,721 | 3.35 | \$ 152,433 | \$ - | 43.60 | \$ 2,907,154 |
| Non-Personnel | | | | | | | |
| Supplies & Materials | | \$ 13,940 | | \$ 6,000 | \$ - | | \$ 19,940 |
| Other | | 5,000 | | 10,287 | - | | \$ 15,287 |
| Professional Development | | - | | 6,000 | - | | \$ 6,000 |
| Purchased Services | | 500 | | 4,500 | - | | \$ 5,000 |
| Textbooks | | - | | 4,763 | - | | \$ 4,763 |
| Equipment/Furniture/Vehicles | | 823 | | 8,000 | 17,251 | | \$ 26,074 |
| Computers | | - | | - | - | | \$ - |
| Software | | - | | 1,000 | - | | \$ 1,000 |
| Maintenance & Construction | | - | | - | - | | \$ - |
| Non Personnel Total | | \$ 20,263 | | \$ 40,550 | \$ 17,251 | | \$ 78,064 |
| Grand Total | 40.25 | \$ 2,774,984 | 3.35 | \$ 192,983 | \$ 17,251 | 43.60 | \$ 2,985,218 |

<u>Dennis Chavez Elementary School</u>

Location Number 203

Address: 7500 Barstow, NE

Albuquerque, NM 87109

Principal: Jessica Chavez
Phone: (505) 821-1810
Web Address: dennischavez.aps.edu

Enrollment: 541

Home of the Panthers - "Where character builds Panther pride!"



| Fiscal Year 2023 | Operational | Operational | Grants | Grants | Capital | Total | Total |
|------------------------------------|-------------|--------------|--------|------------|-----------|-------|--------------|
| Fiscal fedi 2025 | FTE | BUDGET | FTE | BUDGET | BUDGET | FTE | Budget |
| Personnel | | | | | | | |
| Teacher | 41.60 | \$ 2,527,794 | 1.10 | \$ 66,850 | \$ - | 42.70 | \$ 2,594,644 |
| Educational Assistant | 24.50 | 399,853 | 1.50 | 29,066 | - | 26.00 | \$ 428,919 |
| Library | 1.00 | 67,050 | - | - | - | 1.00 | \$ 67,050 |
| Principal / Assistant Principal | 2.00 | 190,122 | - | - | - | 2.00 | \$ 190,122 |
| Secretarial / Clerical / Technical | 2.00 | 54,927 | - | - | - | 2.00 | \$ 54,927 |
| Custodian | 3.50 | 107,520 | - | - | - | 3.50 | \$ 107,520 |
| Other | 2.50 | 129,191 | 0.50 | 30,007 | - | 3.00 | \$ 159,198 |
| Benefits | | 1,337,943 | | 47,072 | | | \$ 1,385,015 |
| Personnel Total | 77.10 | \$ 4,814,400 | 3.10 | \$ 172,995 | \$ - | 80.20 | \$ 4,987,395 |
| Non-Personnel | | | | | | | |
| Supplies & Materials | | \$ 22,000 | | \$ 204 | \$ - | | \$ 22,204 |
| Other | | 6,930 | | - | - | | \$ 6,930 |
| Professional Development | | 200 | | - | - | | \$ 200 |
| Purchased Services | | 4,900 | | - | - | | \$ 4,900 |
| Textbooks | | - | | - | - | | \$ - |
| Equipment/Furniture/Vehicles | | 22,083 | | - | 46,737.00 | | \$ 68,820 |
| Computers | | 1,600 | | - | - | | \$ 1,600 |
| Software | | 5,795 | | - | - | | \$ 5,795 |
| Maintenance & Construction | | - | | - | - | | \$ - |
| Non Personnel Total | | \$ 63,508 | | \$ 204 | \$ 46,737 | | \$ 110,449 |
| Grand Total | 77.10 | \$ 4,877,908 | 3.10 | \$ 173,199 | \$ 46,737 | 80.20 | \$ 5,097,844 |

Double Eagle Elementary School

Location Number 350 8901 Lowell, NE **Address:**

Albuquerque, NM 87122 Crystal Friedman (505) 857-0187 **Principal:** Phone: Web Address: doubleeagle.aps.edu

Enrollment: *521*

Home of the Double Eagles - "Working together to reach and teach every child"



| Fiscal Year 2023 | Operational FTE | Operational BUDGET | Grants FTE | Grants BUDGET | Capital BUDGET | Total FTE | Total Budget |
|------------------------------------|--------------------|-----------------------|---------------|------------------|-------------------|--------------|-----------------|
| Personnel | | | | | | | |
| Teacher | 32.05 | \$ 2,011,664 | - | \$ - | \$ - | 32.05 | \$ 2,011,664 |
| Educational Assistant | 7.50 | 130,065 | 0.50 | 10,495 | - | 8.00 | \$ 140,560 |
| Library | 1.00 | 67,050 | - | - | - | 1.00 | \$ 67,050 |
| Principal / Assistant Principal | 2.00 | 190,122 | - | - | - | 2.00 | \$ 190,122 |
| Secretarial / Clerical / Technical | 2.00 | 54,927 | - | - | - | 2.00 | \$ 54,927 |
| Custodian | 3.00 | 92,160 | - | - | - | 3.00 | \$ 92,160 |
| Other | 2.50 | 114,171 | 0.50 | 25,066 | - | 3.00 | \$ 139,237 |
| Benefits | | 1,023,155 | | 9,574 | | | \$ 1,032,729 |
| Personnel Total | 50.05 | \$ 3,683,314 | 1.00 | \$ 45,135 | \$ - | 51.05 | \$ 3,728,449 |
| Non-Personnel | | | | | | | |
| Supplies & Materials | | \$ 29,168 | | \$ - | \$ - | | \$ 29,168 |
| Other | | 3,000 | | 650 | - | | \$ 3,650 |
| Professional Development | | - | | - | - | | \$ - |
| Purchased Services | | - | | - | - | | \$ - |
| Textbooks | | 1,000 | | - | - | | \$ 1,000 |
| Equipment/Furniture/Vehicles | | 910 | | - | 71,693 | | \$ 72,603 |
| Computers | | - | | - | - | | \$ - |
| Software | | - | | - | - | | \$ - |
| Maintenance & Construction | | - | | - | - | | \$ - |
| Non Personnel Total | | \$ 34,078 | | \$ 650 | \$ 71,693 | | \$ 106,421 |
| Grand Total | 50.05 | \$ 3,717,392 | 1.00 | \$ 45,785 | \$ 71,693 | 51.05 | \$ 3,834,870 |

Edmund G. Ross Elementary School

Location Number 219

6700 Palomas, NE **Address:**

Albuquerque, NM 87109 Bradley Harberts (505) 857-0185 **Principal:** Phone: Web Address: egross.aps.edu

390 **Enrollment**:

Home of the Rams



| Fiscal Year 2023 | Operational | Operational | Grants | Grants | Capital | Total | Total |
|------------------------------------|-------------|--------------|--------|------------|-----------|-------|-------------|
| riscal feat 2025 | FTE | BUDGET | FTE | BUDGET | BUDGET | FTE | Budget |
| Personnel | | | | | | | |
| Teacher | 26.60 | \$ 1,657,353 | 3.00 | \$ 189,659 | \$ - | 29.60 | \$ 1,847,01 |
| Educational Assistant | 8.50 | 145,929 | 1.50 | 28,017 | - | 10.00 | \$ 173,94 |
| Library | 0.50 | 33,525 | - | - | - | 0.50 | \$ 33,52 |
| Principal / Assistant Principal | 1.00 | 103,882 | - | - | - | 1.00 | \$ 103,88 |
| Secretarial / Clerical / Technical | 3.00 | 86,699 | - | - | - | 3.00 | \$ 86,69 |
| Custodian | 3.00 | 92,160 | - | - | - | 3.00 | \$ 92,16 |
| Other | 2.25 | 112,993 | 0.25 | 15,264 | - | 2.50 | \$ 128,25 |
| Benefits | | 855,086 | | 76,798 | | | \$ 931,88 |
| Personnel Total | 44.85 | \$ 3,087,627 | 4.75 | \$ 309,738 | \$ - | 49.60 | \$ 3,397,36 |
| Non-Personnel | | | | | | | |
| Supplies & Materials | | \$ 19,000 | | \$ 5,815 | \$ - | | \$ 24,81 |
| Other | | 1,500 | | 800 | - | | \$ 2,30 |
| Professional Development | | 10,476 | | - | - | | \$ 10,47 |
| Purchased Services | | 2,507 | | 1,500 | - | | \$ 4,00 |
| Textbooks | | 7,000 | | 700 | - | | \$ 7,70 |
| Equipment/Furniture/Vehicles | | 3,119 | | - | 58,049 | | \$ 61,16 |
| Computers | | - | | - | - | | \$ |
| Software | | - | | - | - | | \$ |
| Maintenance & Construction | | - | | - | - | | \$ |
| Non Personnel Total | | \$ 43,602 | | \$ 8,815 | \$ 58,049 | | \$ 110,46 |
| Grand Total | 44.85 | \$ 3,131,229 | 4.75 | \$ 318,553 | \$ 58,049 | 49.60 | \$ 3,507,83 |

Georgia O'Keeffe Elementary School

328 **Location Number**

11701 San Victorio, NE **Address:**

Albuquerque, NM 87111 Cynthia Gaillour **Principal:** (505) 293-4259 Phone: Web Address: georgiaokeeffe.aps.edu

Enrollment: **500**

Home of the Rams - "Learning for Today and Tomorrow"



| Fiscal Year 2023 | Operational FTE | Operational BUDGET | Grants FTE | Grants BUDGET | Capital BUDGET | Total FTE | Total Budget |
|------------------------------------|--------------------|-----------------------|---------------|------------------|-------------------|--------------|-----------------|
| Personnel | | | | | | | |
| Teacher | 31.70 | \$ 1,981,252 | - | \$ - | \$ - | 31.70 | \$ 1,981,252 |
| Educational Assistant | 11.00 | 187,172 | 1.00 | 18,776 | - | 12.00 | \$ 205,948 |
| Library | 1.00 | 67,050 | - | - | - | 1.00 | \$ 67,050 |
| Principal / Assistant Principal | 1.50 | 147,002 | - | - | - | 1.50 | \$ 147,002 |
| Secretarial / Clerical / Technical | 2.00 | 54,927 | - | - | - | 2.00 | \$ 54,927 |
| Custodian | 3.50 | 107,520 | - | - | - | 3.50 | \$ 107,520 |
| Other | 2.50 | 126,349 | 0.50 | 25,067 | - | 3.00 | \$ 151,416 |
| Benefits | | 1,027,671 | | 20,556 | | | \$ 1,048,227 |
| Personnel Total | 53.20 | \$ 3,698,943 | 1.50 | \$ 64,399 | \$ - | 54.70 | \$ 3,763,342 |
| Non-Personnel | | | | | | | |
| Supplies & Materials | | \$ 25,380 | | \$ 1,225 | \$ - | | \$ 26,605 |
| Other | | 2,000 | | - | - | | \$ 2,000 |
| Professional Development | | - | | - | - | | \$ - |
| Purchased Services | | 4,000 | | - | - | | \$ 4,000 |
| Textbooks | | - | | - | - | | \$ - |
| Equipment/Furniture/Vehicles | | 4,000 | | - | 36,011 | | \$ 40,011 |
| Computers | | - | | - | - | | \$ - |
| Software | | - | | - | - | | \$ - |
| Maintenance & Construction | | | | - | - | | \$ - |
| Non Personnel Total | | \$ 35,380 | | \$ 1,225 | \$ 36,011 | | \$ 72,616 |
| Grand Total | 53.20 | \$ 3,734,323 | 1.50 | \$ 65,624 | \$ 36,011 | 54.70 | \$ 3,835,958 |

Governor Bent Elementary School

Location Number 230

Address: 5700 Hendrix Road, NE

Albuquerque, NM 87110 Crystal Avalos

Principal: Crystal Avalos
Phone: (505) 881-9797
Web Address: governorbent.aps.edu

Enrollment: 318

Home of the Cougars - "Growing Hearts ♡ Growing Minds ♡ Together"



| Fiscal Year 2023 | Operational | Operational | Grants | Grants | Capital | Total | Total |
|------------------------------------|-------------|-------------|--------|-----------|---------|-------|-------------|
| riscal feat 2023 | FTE | BUDGET | FTE | BUDGET | BUDGET | FTE | Budget |
| Personnel | | | | | | | |
| Teacher | 24.60 | \$1,509,471 | 3.00 | \$189,658 | \$ - | 27.60 | \$1,699,129 |
| Educational Assistant | 8.00 | 133,246 | 1.50 | 29,443 | - | 9.50 | \$162,689 |
| Library | 0.80 | 53,640 | - | - | - | 0.80 | \$53,640 |
| Principal / Assistant Principal | 1.00 | 103,882 | - | - | - | 1.00 | \$103,882 |
| Secretarial / Clerical / Technical | 2.00 | 54,927 | - | - | - | 2.00 | \$54,927 |
| Custodian | 3.00 | 92,660 | - | - | - | 3.00 | \$92,660 |
| Other | 3.00 | 141,079 | 2.25 | 128,619 | - | 5.25 | \$269,698 |
| Benefits | | 803,186 | | 134,530 | | | \$937,716 |
| Personnel Total | 42.40 | \$2,892,091 | 6.75 | \$482,250 | \$ - | 49.15 | \$3,374,341 |
| Non-Personnel | | | | | | | |
| Supplies & Materials | | \$15,329 | | \$8,379 | \$ - | | \$23,708 |
| Other | | 500 | | 6,957 | - | | \$7,457 |
| Professional Development | | - | | - | - | | \$0 |
| Purchased Services | | 2,000 | | 5,725 | - | | \$7,725 |
| Textbooks | | 1,090 | | - | - | | \$1,090 |
| Equipment/Furniture/Vehicles | | 8,215 | | - | 8,417 | | \$16,632 |
| Computers | | - | | - | - | | \$0 |
| Software | | 2,724 | | - | - | | \$2,724 |
| Maintenance & Construction | | - | | - | - | | \$0 |
| Non Personnel Total | | \$29,858 | | \$21,061 | \$8,417 | | \$59,336 |
| Grand Total | 42.40 | \$2,921,949 | 6.75 | \$503,311 | \$8,417 | 49.15 | \$3,433,677 |

<u>Hodgin Elementary School</u>

Location Number 273

Address:

3801 Morningside Drive, NE Albuquerque, NM 87110 Cory Donley (505) 881-9855 Principal: Phone: hodgin.aps.edu Web Address:

Enrollment: 424

Home of the Hawks - "Growing Seeds of Knowledge"



| Fiscal Year 2023 | Operational | Operational | Grants | Grants | Capital | Total | Total |
|------------------------------------|-------------|--------------|--------|------------|-----------|-------|--------------|
| 113041 1641 2020 | FTE | BUDGET | FTE | BUDGET | BUDGET | FTE | Budget |
| Personnel | | | | | | | |
| Teacher | 37.10 | \$ 2,294,913 | 4.10 | \$ 311,212 | \$ - | 41.20 | \$ 2,606,125 |
| Educational Assistant | 18.50 | 304,569 | 1.50 | 27,541 | - | 20.00 | \$ 332,110 |
| Library | 1.00 | 67,050 | - | - | - | 1.00 | \$ 67,050 |
| Principal / Assistant Principal | 2.00 | 190,122 | - | - | - | 2.00 | \$ 190,122 |
| Secretarial / Clerical / Technical | 2.00 | 54,927 | - | - | - | 2.00 | \$ 54,927 |
| Custodian | 3.50 | 107,520 | - | - | - | 3.50 | \$ 107,520 |
| Other | 2.25 | 106,897 | 1.50 | 55,180 | - | 3.75 | \$ 162,077 |
| Benefits | | 1,202,822 | | 147,409 | | | \$ 1,350,231 |
| Personnel Total | 66.35 | \$ 4,328,820 | 7.10 | \$ 541,342 | \$ - | 73.45 | \$ 4,870,162 |
| Non-Personnel | | | | | | | |
| Supplies & Materials | | \$ 22,431 | | \$ 56,549 | \$ - | | \$ 78,980 |
| Other | | 2,000 | | 4,730 | - | | \$ 6,730 |
| Professional Development | | - | | 18,250 | - | | \$ 18,250 |
| Purchased Services | | 10,281 | | 10,347 | - | | \$ 20,628 |
| Textbooks | | 1,500 | | - | - | | \$ 1,500 |
| Equipment/Furniture/Vehicles | | 2,000 | | - | 23,468 | | \$ 25,468 |
| Computers | | - | | - | - | | \$ - |
| Software | | 4,500 | | 20,000 | - | | \$ 24,500 |
| Maintenance & Construction | | - | | - | - | | \$ - |
| Non Personnel Total | | \$ 42,712 | | \$ 109,876 | \$ 23,468 | | \$ 176,056 |
| Grand Total | 66.35 | \$ 4,371,532 | 7.10 | \$ 651,218 | \$ 23,468 | 73.45 | \$ 5,046,218 |

Hubert H. Humphrey Elementary School

Location Number 221

9801 Academy Hills Dr., NE Albuquerque, NM 87111 Paula Miller **Address:**

Principal: Phone: (505) 821-4981

Web Address: huberthumphrey.aps.edu

Enrollment: 467

Home of the Hawks



| Fiscal Year 2023 | Operational | Operational | Grants | Grants | Capital | Total | Total |
|------------------------------------|-------------|--------------|--------|-----------|-----------|-------|--------------|
| _ | FTE | BUDGET | FTE | BUDGET | BUDGET | FTE | Budget |
| Personnel | | | | | | | |
| Teacher | 28.34 | \$ 1,784,949 | - | \$ - | \$ - | 28.34 | \$ 1,784,949 |
| Educational Assistant | 6.00 | 107,852 | - | - | - | 6.00 | \$ 107,852 |
| Library | 1.00 | 67,050 | - | - | - | 1.00 | \$ 67,050 |
| Principal / Assistant Principal | 1.00 | 103,882 | - | - | - | 1.00 | \$ 103,882 |
| Secretarial / Clerical / Technical | 2.00 | 54,927 | - | - | - | 2.00 | \$ 54,927 |
| Custodian | 3.00 | 92,160 | - | - | - | 3.00 | \$ 92,160 |
| Other | 2.50 | 120,779 | 0.50 | 20,501 | - | 3.00 | \$ 141,280 |
| Benefits | | 895,400 | | 4,905 | | | \$ 900,305 |
| Personnel Total | 43.84 | \$ 3,226,999 | 0.50 | \$ 25,406 | \$ - | 44.34 | \$ 3,252,405 |
| Non-Personnel | | | | | | | |
| Supplies & Materials | | \$ 18,000 | | \$ - | \$ - | | \$ 18,000 |
| Other | | 1,000 | | - | - | | \$ 1,000 |
| Professional Development | | - | | - | - | | \$ - |
| Purchased Services | | 500 | | - | - | | \$ 500 |
| Textbooks | | 1,500 | | - | - | | \$ 1,500 |
| Equipment/Furniture/Vehicles | | 1,274 | | - | 12,462 | | \$ 13,736 |
| Computers | | - | | - | - | | \$ - |
| Software | | 3,000 | | 1,100 | - | | \$ 4,100 |
| Maintenance & Construction | | - | | - | - | | \$ - |
| Non Personnel Total | | \$ 25,274 | | \$ 1,100 | \$ 12,462 | | \$ 38,836 |
| Grand Total | 43.84 | \$ 3,252,273 | 0.50 | \$ 26,506 | \$ 12,462 | 44.34 | \$ 3,291,241 |

Inez Elementary School

Location Number 276

1700 Pennsylvania Street, NE **Address:**

Albuquerque, NM 87110 Casey Reid-Kadlec (505) 299-9010 Principal: Phone: Web Address: inez.aps.edu

Enrollment: *307*

Home of the Rockets



| Fiscal Year 2023 | Operational | Operational | Grants | Grants | Capital | Total | Total |
|------------------------------------|-------------|--------------|--------|------------|-----------|-------|-----------------|
| Fiscal Teal 2023 | FTE | BUDGET | FTE | BUDGET | BUDGET | FTE | Budget |
| Personnel | | | | | | | |
| Teacher | 24.10 | \$ 1,483,515 | 1.50 | \$ 111,740 | \$ - | 25.60 | \$ 1,595,255 |
| Educational Assistant | 6.00 | 101,518 | 1.00 | 20,046 | - | 7.00 | \$ 121,564 |
| Library | 0.50 | 33,525 | - | - | - | 0.50 | \$ 33,525 |
| Principal / Assistant Principal | 1.00 | 103,882 | - | - | - | 1.00 | \$ 103,882 |
| Secretarial / Clerical / Technical | 3.00 | 86,699 | - | - | - | 3.00 | \$ 86,699 |
| Custodian | 2.50 | 76,800 | - | - | - | 2.50 | \$ 76,800 |
| Other | 2.25 | 112,297 | 0.25 | 12,502 | - | 2.50 | \$ 124,799 |
| Benefits | | 768,284 | | 43,908 | | | \$ 812,192 |
| Personnel Total | 39.35 | \$ 2,766,520 | 2.75 | \$ 188,196 | \$ - | 42.10 | \$ 2,954,716 |
| Non-Personnel | | | | | | | |
| Supplies & Materials | | \$ 19,328 | | \$ 8,423 | \$ - | | \$ 27,751 |
| Other | | 5,000 | | - | - | | \$ 5,000 |
| Professional Development | | - | | - | - | | \$ - |
| Purchased Services | | - | | - | - | | \$ - |
| Textbooks | | - | | - | - | | \$ - |
| Equipment/Furniture/Vehicles | | 220 | | - | 32,109 | | \$ 32,329 |
| Computers | | - | | - | - | | \$ - |
| Software | | 2,000 | | - | - | | \$ 2,000 |
| Maintenance & Construction | | - | | - | - | | \$ - |
| Non Personnel Total | | \$ 26,548 | | \$ 8,423 | \$ 32,109 | | \$ 67,080 |
| Grand Total | 39.35 | \$ 2,793,068 | 2.75 | \$ 196,619 | \$ 32,109 | 42.10 | \$ 3,021,796 |

<u>Janet Kahn School of Integrated Arts</u> <u>Elementary School</u>

Location Number 258

Address: 9717 Indian School Road, NE

Albuquerque, NM 87112 Christy Sigmon

Principal: Christy Sigmon
Phone: (505) 299-4483
Web Address: eubank.aps.edu

Enrollment: 320

Home of the Beagles - "Celebrate the art of learning!"



| Fiscal Year 2023 | Operational FTE | Operational BUDGET | Grants FTE | Grants BUDGET | Capital BUDGET | Total FTE | Total Budget |
|------------------------------------|--------------------|-----------------------|---------------|------------------|-------------------|--------------|-----------------|
| Personnel | 112 | BODGET | 112 | BODGET | BODGET | | Budget |
| Teacher | 27.60 | \$ 1,696,275 | 2.00 | \$ 129,965 | \$ - | 29.60 | \$ 1,826,240 |
| Educational Assistant | 10.00 | 171,308 | 0.50 | 8,635 | - | 10.50 | \$ 179,943 |
| Library | 1.00 | 67,050 | - | - | - | 1.00 | \$ 67,050 |
| Principal / Assistant Principal | 1.00 | 103,882 | - | - | - | 1.00 | \$ 103,882 |
| Secretarial / Clerical / Technical | 2.00 | 54,927 | - | - | - | 2.00 | \$ 54,927 |
| Custodian | 3.50 | 107,520 | - | - | - | 3.50 | \$ 107,520 |
| Other | 2.25 | 109,325 | 1.00 | 38,802 | - | 3.25 | \$ 148,127 |
| Benefits | | 888,170 | | 74,902 | | | \$ 963,072 |
| Personnel Total | 47.35 | \$ 3,198,457 | 3.50 | \$ 252,304 | \$ - | 50.85 | \$ 3,450,761 |
| Non-Personnel | | | | | | | |
| Supplies & Materials | | \$ 10,129 | | \$ 5,870 | \$ - | | \$ 15,999 |
| Other | | 2,000 | | 250 | - | | \$ 2,250 |
| Professional Development | | 4,132 | | 1,475 | - | | \$ 5,607 |
| Purchased Services | | 5,000 | | - | - | | \$ 5,000 |
| Textbooks | | 2,750 | | 4,000 | - | | \$ 6,750 |
| Equipment/Furniture/Vehicles | | 294 | | - | 42,378 | | \$ 42,672 |
| Computers | | - | | - | - | | \$ - |
| Software | | - | | 13,290 | - | | \$ 13,290 |
| Maintenance & Construction | | - | | - | - | | \$ - |
| Non Personnel Total | | \$ 24,305 | | \$ 24,885 | \$ 42,378 | | \$ 91,568 |
| Grand Total | 47.35 | \$ 3,222,762 | 3.50 | \$ 277,189 | \$ 42,378 | 50.85 | \$ 3,542,329 |

John Baker Elementary School

Location Number 217

12015 Tivoli Ave, NE, Suite B **Address:**

Albuquerque, NM 87111 Katie Eaton Principal: Phone: (505) 298-7486 Web Address: johnbaker.aps.edu

Enrollment: 404

Home of the Bobcats



| Fiscal Year 2023 | Operational | Operational | Grants | Grants | Capital | Total | Total |
|------------------------------------|-------------|--------------|--------|-----------|-----------|-------|-----------------|
| Fiscal Teal 2025 | FTE | BUDGET | FTE | BUDGET | BUDGET | FTE | Budget |
| Personnel | | | | | | | |
| Teacher | 30.60 | \$ 1,891,911 | - | \$ - | \$ - | 30.60 | \$ 1,891,911 |
| Educational Assistant | 10.00 | 168,141 | 0.50 | 9,960 | - | 10.50 | \$ 178,101 |
| Library | 1.00 | 67,050 | - | - | - | 1.00 | \$ 67,050 |
| Principal / Assistant Principal | 1.00 | 103,882 | - | - | - | 1.00 | \$ 103,882 |
| Secretarial / Clerical / Technical | 2.00 | 54,927 | - | - | - | 2.00 | \$ 54,927 |
| Custodian | 3.00 | 92,160 | - | - | - | 3.00 | \$ 92,160 |
| Other | 2.50 | 100,668 | 0.50 | 30,531 | - | 3.00 | \$ 131,199 |
| Benefits | | 953,336 | | 15,140 | | | \$ 968,476 |
| Personnel Total | 50.10 | \$ 3,432,075 | 1.00 | \$ 55,631 | \$ - | 51.10 | \$ 3,487,706 |
| Non-Personnel | | | | | | | |
| Supplies & Materials | | \$ 24,452 | | \$ 925 | \$ - | | \$ 25,377 |
| Other | | - | | - | - | | \$ - |
| Professional Development | | - | | - | - | | \$ - |
| Purchased Services | | 1,000 | | - | - | | \$ 1,000 |
| Textbooks | | - | | - | - | | \$ - |
| Equipment/Furniture/Vehicles | | 170 | | - | 13,829 | | \$ 13,999 |
| Computers | | - | | - | - | | \$ - |
| Software | | - | | - | - | | \$ - |
| Maintenance & Construction | | - | | - | - | | \$ - |
| Non Personnel Total | | \$ 25,622 | | \$ 925 | \$ 13,829 | | \$ 40,376 |
| Grand Total | 50.10 | \$ 3,457,697 | 1.00 | \$ 56,556 | \$ 13,829 | 51.10 | \$ 3,528,082 |

Matheson Park Elementary School

Location Number 305

Address:

10809 Lexington Street, NE Albuquerque, NM 87112 Jacqueline Lovato (505) 299-5087 Principal: Phone: Web Address: mathesonpark.aps.edu

Enrollment: 182

Home of the Mustangs



| | | | | | - Laboratoria | | |
|---|-------------|--------------|--------|------------|---------------|-------|--------------|
| Fiscal Year 2023 | Operational | Operational | Grants | Grants | Capital | Total | Total |
| 1 | FTE | BUDGET | FTE | BUDGET | BUDGET | FTE | Budget |
| Personnel | | | | | | | |
| Teacher | 14.60 | \$ 900,528 | 2.00 | \$ 121,185 | \$ - | 16.60 | \$ 1,021,713 |
| Educational Assistant | 3.50 | 60,276 | 1.50 | 27,301 | - | 5.00 | \$ 87,577 |
| Library | 0.50 | 33,525 | - | - | - | 0.50 | \$ 33,525 |
| Principal / Assistant Principal | 1.00 | 103,882 | - | - | - | 1.00 | \$ 103,882 |
| Secretarial / Clerical / Technical | 2.00 | 54,927 | - | - | - | 2.00 | \$ 54,927 |
| Custodian | 2.50 | 76,800 | - | - | - | 2.50 | \$ 76,800 |
| Other | 1.75 | 79,027 | 0.25 | 19,533 | - | 2.00 | \$ 98,560 |
| Benefits | | 502,635 | | 64,405 | | | \$ 567,040 |
| Personnel Total | 25.85 | \$ 1,811,600 | 3.75 | \$ 232,424 | \$ - | 29.60 | \$ 2,044,024 |
| Non-Personnel | | | | | | | |
| Supplies & Materials | | \$ 12,335 | | \$ 10,000 | \$ - | | \$ 22,335 |
| Other | | - | | 541 | - | | \$ 541 |
| Professional Development | | - | | 7,000 | - | | \$ 7,000 |
| Purchased Services | | 3,903 | | 7,000 | - | | \$ 10,903 |
| Textbooks | | - | | 12,388 | - | | \$ 12,388 |
| Equipment/Furniture/Vehicles | | 5,000 | | - | 21,879 | | \$ 26,879 |
| Computers | | 2,500 | | - | - | | \$ 2,500 |
| Software | | - | | 12,000 | - | | \$ 12,000 |
| Maintenance & Construction | | - | | - | - | | \$ - |
| Non Personnel Total | | \$ 23,738 | | \$ 48,929 | \$ 21,879 | | \$ 94,546 |
| Grand Total | 25.85 | \$ 1,835,338 | 3.75 | \$ 281,353 | \$ 21,879 | 29.60 | \$ 2,138,570 |

Mitchell Elementary School

Location Number 310

Address: 10121 Comanche Rd,. NE

Albuquerque, NM 87111 Ana Sanchez

Principal: Ana Sanchez
Phone: (505) 299-1937
Web Address: mitchell.aps.edu

Enrollment: 286

Home of the Mighty Good Mustangs



| Fiscal Year 2023 | Operational | Operational | Grants | Grants | Capital | Total | Total |
|------------------------------------|-------------|--------------|--------|------------|-----------|-------|--------------|
| FISCAL TEAL 2025 | FTE | BUDGET | FTE | BUDGET | BUDGET | FTE | Budget |
| Personnel | | | | | | | |
| Teacher | 21.70 | \$ 1,344,375 | 0.50 | \$ 29,819 | \$ - | 22.20 | \$ 1,374,194 |
| Educational Assistant | 10.50 | 174,990 | 0.50 | 9,538 | - | 11.00 | \$ 184,528 |
| Library | 0.80 | 53,640 | 0.10 | 5,951 | - | 0.90 | \$ 59,591 |
| Principal / Assistant Principal | 1.00 | 103,882 | - | - | - | 1.00 | \$ 103,882 |
| Secretarial / Clerical / Technical | 2.00 | 54,927 | - | - | - | 2.00 | \$ 54,927 |
| Custodian | 3.00 | 92,160 | - | - | - | 3.00 | \$ 92,160 |
| Other | 2.25 | 86,411 | 0.25 | 12,635 | - | 2.50 | \$ 99,046 |
| Benefits | | 734,298 | | 23,685 | | | \$ 757,983 |
| Personnel Total | 41.25 | \$ 2,644,683 | 1.35 | \$ 81,628 | \$ - | 42.60 | \$ 2,726,311 |
| Non-Personnel | | | | | | | |
| Supplies & Materials | | \$ 12,998 | | \$ 6,146 | \$ - | | \$ 19,144 |
| Other | | 2,200 | | 5,000 | - | | \$ 7,200 |
| Professional Development | | - | | 5,000 | - | | \$ 5,000 |
| Purchased Services | | 720 | | 1,361 | - | | \$ 2,081 |
| Textbooks | | - | | 1,000 | - | | \$ 1,000 |
| Equipment/Furniture/Vehicles | | 505 | | - | 38,876 | | \$ 39,381 |
| Computers | | - | | - | - | | \$ - |
| Software | | 1,600 | | 1,000 | - | | \$ 2,600 |
| Maintenance & Construction | | - | | - | - | | \$ - |
| Non Personnel Total | | \$ 18,023 | | \$ 19,507 | \$ 38,876 | | \$ 76,406 |
| Grand Total | 41.25 | \$ 2,662,706 | 1.35 | \$ 101,135 | \$ 38,876 | 42.60 | \$ 2,802,717 |

North Star Elementary School

Location Number 268

9301 Ventura, NE **Address:**

Albuquerque, NM 87122 Misty Jaquez-Smith (505) 856-6578 Principal: Phone: Web Address: northstar.aps.edu

Enrollment: *566*

Home of the Wolves



| | Operational | Operational | Grants | Grants | Capital | Total | Total |
|------------------------------------|-------------|--------------|--------|-----------|-----------|-------|--------------|
| Fiscal Year 2023 | FTE | BUDGET | FTE | BUDGET | BUDGET | FTE | Budget |
| Personnel | | | | | | | Daagot |
| Teacher | 35.10 | \$ 2,214,900 | - | \$ - | \$ - | 35.10 | \$ 2,214,900 |
| Educational Assistant | 7.50 | 134,815 | 1.00 | 18,296 | - | 8.50 | \$ 153,111 |
| Library | 1.00 | 67,050 | - | - | - | 1.00 | \$ 67,050 |
| Principal / Assistant Principal | 1.50 | 147,002 | - | - | - | 1.50 | \$ 147,002 |
| Secretarial / Clerical / Technical | 2.00 | 54,927 | - | - | - | 2.00 | \$ 54,927 |
| Custodian | 3.00 | 92,160 | - | - | - | 3.00 | \$ 92,160 |
| Other | 2.50 | 132,900 | 0.50 | 30,527 | - | 3.00 | \$ 163,427 |
| Benefits | | 1,093,920 | | 27,550 | | | \$ 1,121,470 |
| Personnel Total | 52.60 | \$ 3,937,674 | 1.50 | \$ 76,373 | \$ - | 54.10 | \$ 4,014,047 |
| Non-Personnel | | | | | | | |
| Supplies & Materials | | \$ 28,700 | | \$ - | \$ - | | \$ 28,700 |
| Other | | 3,000 | | - | - | | \$ 3,000 |
| Professional Development | | 3,700 | | 1,950 | - | | \$ 5,650 |
| Purchased Services | | 1,000 | | - | - | | \$ 1,000 |
| Textbooks | | - | | - | - | | \$ - |
| Equipment/Furniture/Vehicles | | 1,222 | | - | 84,249 | | \$ 85,471 |
| Computers | | 6,079 | | - | - | | \$ 6,079 |
| Software | | - | | - | - | | \$ - |
| Maintenance & Construction | | - | | - | - | | \$ - |
| Non Personnel Total | | \$ 43,701 | | \$ 1,950 | \$ 84,249 | | \$ 129,900 |
| Grand Total | 52.60 | \$ 3,981,375 | 1.50 | \$ 78,323 | \$ 84,249 | 54.10 | \$ 4,143,947 |

Oñate Elementary School

Location Number 227

Address: 12415 Brentwood Hills, NE

Albuquerque, NM 87112 Theresa Fullerton

Principal: Theresa Fullerto
Phone: (505) 299-2851
Web Address: onate.aps.edu

Enrollment: 274

Home of the Coyotes



| Fiscal Year 2023 | Operational | Operational | Grants | Grants | Capital | Total | Total |
|------------------------------------|-------------|--------------|--------|-----------|-----------|-------|--------------|
| 1136a1 16a1 2023 | FTE | BUDGET | FTE | BUDGET | BUDGET | FTE | Budget |
| Personnel | | | | | | | |
| Teacher | 20.60 | \$ 1,281,240 | - | \$ - | \$ - | 20.60 | \$ 1,281,240 |
| Educational Assistant | 6.50 | 114,201 | 0.50 | 9,559 | - | 7.00 | \$ 123,760 |
| Library | 0.50 | 9,487 | - | - | - | 0.50 | \$ 9,487 |
| Principal / Assistant Principal | 1.00 | 103,882 | - | - | - | 1.00 | \$ 103,882 |
| Secretarial / Clerical / Technical | 2.00 | 54,927 | - | - | - | 2.00 | \$ 54,927 |
| Custodian | 2.00 | 61,440 | - | - | - | 2.00 | \$ 61,440 |
| Other | 1.75 | 73,098 | 0.25 | 12,502 | - | 2.00 | \$ 85,600 |
| Benefits | | 652,683 | | 7,775 | | | \$ 660,458 |
| Personnel Total | 34.35 | \$ 2,350,958 | 0.75 | \$ 29,836 | \$ - | 35.10 | \$ 2,380,794 |
| Non-Personnel | | | | | | | |
| Supplies & Materials | | \$ 10,212 | | \$ 675 | \$ - | | \$ 10,887 |
| Other | | 1,000 | | - | - | | \$ 1,000 |
| Professional Development | | 576 | | - | - | | \$ 576 |
| Purchased Services | | 300 | | - | - | | \$ 300 |
| Textbooks | | 3,000 | | - | - | | \$ 3,000 |
| Equipment/Furniture/Vehicles | | 2,500 | | - | 17,229 | | \$ 19,729 |
| Computers | | - | | - | - | | \$ - |
| Software | | - | | - | - | | \$ - |
| Maintenance & Construction | | - | | - | - | | \$ - |
| Non Personnel Total | | \$ 17,588 | | \$ 675 | \$ 17,229 | | \$ 35,492 |
| Grand Total | 34.35 | \$ 2,368,546 | 0.75 | \$ 30,511 | \$ 17,229 | 35.10 | \$ 2,416,286 |

Osuna Elementary School

Location Number 332

4715 Moon Street, NE **Address:**

Albuquerque, NM 87111 Hanna Myers (505) 296-4811 Principal: Phone: Web Address: osuna.aps.edu

Enrollment: *453*

Home of the Tigers



| Fiscal Year 2023 | Operational FTE | Operational BUDGET | Grants FTE | Grants BUDGET | Capital BUDGET | Total FTE | Total Budget |
|------------------------------------|--------------------|-----------------------|---------------|------------------|-------------------|--------------|-----------------|
| Personnel | | BODGET | | DODGET | BODGET | | Daaget |
| Teacher | 28.60 | \$ 1,772,528 | - | \$ - | \$ - | 28.60 | \$ 1,772,528 |
| Educational Assistant | 8.50 | 149,096 | 0.50 | 7,483 | - | 9.00 | \$ 156,579 |
| Library | 0.50 | 33,525 | - | - | - | 0.50 | \$ 33,525 |
| Principal / Assistant Principal | 1.00 | 103,882 | - | - | - | 1.00 | \$ 103,882 |
| Secretarial / Clerical / Technical | 2.00 | 54,927 | - | - | - | 2.00 | \$ 54,927 |
| Custodian | 3.00 | 92,160 | - | - | - | 3.00 | \$ 92,160 |
| Other | 2.50 | 124,657 | 0.25 | 25,005 | - | 2.75 | \$ 149,662 |
| Benefits | | 896,437 | | 19,550 | | | \$ 915,987 |
| Personnel Total | 46.10 | \$ 3,227,212 | 0.75 | \$ 52,038 | \$ - | 46.85 | \$ 3,279,250 |
| Non-Personnel | | | | | | | |
| Supplies & Materials | | \$ 21,139 | | \$ - | \$ - | | \$ 21,139 |
| Other | | 10,000 | | 800 | - | | \$ 10,800 |
| Professional Development | | - | | - | - | | \$ - |
| Purchased Services | | 2,000 | | - | - | | \$ 2,000 |
| Textbooks | | 4,000 | | - | - | | \$ 4,000 |
| Equipment/Furniture/Vehicles | | 22,089 | | - | 24,357 | | \$ 46,446 |
| Computers | | - | | - | - | | \$ - |
| Software | | 1,400 | | - | - | | \$ 1,400 |
| Maintenance & Construction | | - | | - | - | | \$ - |
| Non Personnel Total | | \$ 60,628 | | \$ 800 | \$ 24,357 | | \$ 85,785 |
| Grand Total | 46.10 | \$ 3,287,840 | 0.75 | \$ 52,838 | \$ 24,357 | 46.85 | \$ 3,365,035 |

Sherwood Young (S.Y.) Jackson Elementary **School**

Location Number 360

Address: 4720 Cairo Drive, NE

Albuquerque, NM 87111 Jack Vermillion

Principal: Phone: (505) 296-9536 Web Address: syjackson.aps.edu **499**

Enrollment:

Home of the Jaguars



| Fiscal Year 2023 | Operational | Operational | Grants | Grants | Capital | Total | Total |
|------------------------------------|-------------|--------------|--------|-----------|-----------|-------|-------------|
| riscai feat 2025 | FTE | BUDGET | FTE | BUDGET | BUDGET | FTE | Budget |
| Personnel | | | | | | | |
| Teacher | 31.10 | \$ 1,951,722 | - | \$ - | \$ - | 31.10 | \$1,951,722 |
| Educational Assistant | 7.00 | 123,716 | 0.50 | 9,572 | - | 7.50 | \$133,288 |
| Library | 1.50 | 100,575 | - | - | - | 1.50 | \$100,575 |
| Principal / Assistant Principal | 1.50 | 147,002 | - | - | - | 1.50 | \$147,002 |
| Secretarial / Clerical / Technical | 2.00 | 54,927 | - | - | - | 2.00 | \$54,927 |
| Custodian | 3.00 | 92,160 | - | - | - | 3.00 | \$92,160 |
| Other | 1.50 | 57,589 | 0.50 | 25,268 | - | 2.00 | \$82,857 |
| Benefits | | 972,333 | | 39,192 | | | \$1,011,525 |
| Personnel Total | 47.60 | \$ 3,500,024 | 1.00 | \$ 74,032 | \$ - | 48.60 | \$3,574,056 |
| Non-Personnel | | | | | | | |
| Supplies & Materials | | \$ 32,037 | | \$ 550 | \$ - | | \$32,587 |
| Other | | - | | - | - | | \$0 |
| Professional Development | | - | | - | - | | \$0 |
| Purchased Services | | 250 | | - | - | | \$250 |
| Textbooks | | - | | - | - | | \$0 |
| Equipment/Furniture/Vehicles | | 270 | | - | 28,126 | | \$28,396 |
| Computers | | - | | - | - | | \$0 |
| Software | | - | | - | - | | \$0 |
| Maintenance & Construction | | - | | - | - | | \$0 |
| Non Personnel Total | | \$ 32,557 | | \$ 550 | \$ 28,126 | | \$61,233 |
| Grand Total | 47.60 | \$ 3,532,581 | 1.00 | \$ 74,582 | \$ 28,126 | 48.60 | \$3,635,289 |

Sombra Del Monte Elementary School

Location Number 357

Address: 9110 Shoshone Road, NE

Albuquerque, NM 87111 Heather Hinde

Principal: Heather Hinde Phone: (505) 291-6842

Web Address: sombradelmonte.aps.edu

Enrollment: 273

Home of the Roadrunners - "Celebrating learning in the shadow of the Sandias"



| Fiscal Year 2023 | Operational | Operational | Grants | Grants | Capital | Total | Total |
|------------------------------------|-------------|--------------|--------|-----------|-----------|-------|-------------|
| _ | FTE | BUDGET | FTE | BUDGET | BUDGET | FTE | Budget |
| Personnel | | | | | | | |
| Teacher | 20.60 | \$ 1,265,377 | 0.50 | \$ 34,915 | \$ - | 21.10 | \$1,300,292 |
| Educational Assistant | 7.79 | 132,416 | 0.71 | 12,483 | - | 8.50 | \$144,899 |
| Library | 0.50 | 33,525 | - | - | - | 0.50 | \$33,525 |
| Principal / Assistant Principal | 1.00 | 103,882 | - | - | - | 1.00 | \$103,882 |
| Secretarial / Clerical / Technical | 2.00 | 54,927 | - | - | - | 2.00 | \$54,927 |
| Custodian | 3.50 | 107,520 | - | - | - | 3.50 | \$107,520 |
| Other | 2.75 | 102,463 | 0.25 | 10,251 | - | 3.00 | \$112,714 |
| Benefits | | 691,933 | | 31,873 | | | \$723,806 |
| Personnel Total | 38.14 | \$ 2,492,043 | 1.46 | \$ 89,522 | \$ - | 39.60 | \$2,581,565 |
| Non-Personnel | | | | | | | |
| Supplies & Materials | | \$ 10,387 | | \$ 1,580 | \$ - | | \$11,967 |
| Other | | 500 | | - | - | | \$500 |
| Professional Development | | 1,000 | | - | - | | \$1,000 |
| Purchased Services | | 4,000 | | - | - | | \$4,000 |
| Textbooks | | 1,200 | | 800 | - | | \$2,000 |
| Equipment/Furniture/Vehicles | | 1,448 | | - | 31,150 | | \$32,598 |
| Computers | | - | | - | - | | \$0 |
| Software | | 1,369 | | - | - | | \$1,369 |
| Maintenance & Construction | | - | | - | - | | \$0 |
| Non Personnel Total | | \$ 19,904 | | \$ 2,380 | \$ 31,150 | | \$53,434 |
| Grand Total | 38.14 | \$ 2,511,947 | 1.46 | \$ 91,902 | \$ 31,150 | 39.60 | \$2,634,999 |

Zuni Technology and Communication Elementary School

Location Number 388

Address: 6300 Claremont Avenue, NE

Albuquerque, NM 87110

Principal: Glenn Wilcox
Phone: (505) 881-8313
Web Address: zuni.aps.edu

Enrollment: 226

Home of the Eagles - "To push the leading edge of innovative learning through technology and communication."



| Fiscal Year 2023 | Operational | Operational | Grants | Grants | Capital | Total | Total |
|------------------------------------|-------------|--------------|--------|------------|-----------|-------|-------------|
| Dama a un al | FTE | BUDGET | FTE | BUDGET | BUDGET | FTE | Budget |
| Personnel | | | | | | | |
| Teacher | 15.10 | \$ 1,003,000 | 2.00 | \$ 118,851 | \$ - | 17.10 | \$1,121,851 |
| Educational Assistant | 3.00 | 50,759 | 2.00 | 39,681 | - | 5.00 | \$90,440 |
| Library | 0.75 | 50,288 | 0.25 | 17,456 | - | 1.00 | \$67,744 |
| Principal / Assistant Principal | 1.00 | 103,882 | - | - | - | 1.00 | \$103,882 |
| Secretarial / Clerical / Technical | 2.00 | 54,927 | - | - | - | 2.00 | \$54,927 |
| Custodian | 3.00 | 92,160 | - | - | - | 3.00 | \$92,160 |
| Other | 2.25 | 88,117 | 0.25 | 12,535 | - | 2.50 | \$100,652 |
| Benefits | | 554,344 | | 79,896 | | | \$634,240 |
| Personnel Total | 27.10 | \$1,997,477 | 4.50 | \$ 268,419 | - | 31.60 | \$2,265,896 |
| Non-Personnel | | | | | | | |
| Supplies & Materials | | \$ 15,000 | | \$ 6,065 | \$ - | | \$21,065 |
| Other | | - | | 2,892 | - | | \$2,892 |
| Professional Development | | - | | - | - | | \$0 |
| Purchased Services | | 3,238 | | - | - | | \$3,238 |
| Textbooks | | 2,000 | | 550 | - | | \$2,550 |
| Equipment/Furniture/Vehicles | | 7,905 | | - | 20,093 | | \$27,998 |
| Computers | | - | | - | - | | \$0 |
| Software | | - | | 4,620 | - | | \$4,620 |
| Maintenance & Construction | | - | | - | - | | \$0 |
| Non Personnel Total | | \$ 28,143 | | \$ 14,127 | \$ 20,093 | | \$62,363 |
| Grand Total | 27.10 | \$ 2,025,620 | 4.50 | \$ 282,546 | \$ 20,093 | 31.60 | \$2,328,259 |

Middle Schools

Cleveland Middle School

Location Number 407

Address: 6910 Natalie St., NE

Albuquerque, NM 87110 Marisol Fraga

Principal: Marisol Fraga
Phone: (505) 881-9227
Web Address: cleveland.aps.edu

Enrollment: 581

Home of the Colts - "Building on a Tradition of Excellence"



| Fiscal Year 2023 | Operational | Operational | Grants | Grants | Capital | Total | Total |
|------------------------------------|-------------|--------------|--------|--------------|-----------|-------|-------------|
| Fiscal fear 2023 | FTE | BUDGET | FTE | BUDGET | BUDGET | FTE | Budget |
| Personnel | | | | | | | |
| Teacher | 43.30 | \$ 2,614,871 | - | \$ - | \$ - | 43.30 | \$2,614,871 |
| Educational Assistant | 8.00 | 126,912 | - | - | - | 8.00 | \$126,912 |
| Library | 1.00 | 67,050 | - | - | - | 1.00 | \$67,050 |
| Principal / Assistant Principal | 2.00 | 219,912 | - | - | - | 2.00 | \$219,912 |
| Secretarial / Clerical / Technical | 3.00 | 81,207 | - | - | - | 3.00 | \$81,207 |
| Custodian | 4.00 | 122,880 | - | - | - | 4.00 | \$122,880 |
| Other | 4.00 | 188,854 | 0.50 | 30,300 | - | 4.50 | \$219,154 |
| Benefits | - | 1,314,203 | - | 7,804 | | | \$1,322,007 |
| Personnel Total | 65.30 | \$ 4,735,889 | 0.50 | \$ 38,104 | \$ - | 65.80 | \$4,773,993 |
| Non-Personnel | | | | | | | |
| Supplies & Materials | | \$ 21,191 | | \$ 2,275 | \$ - | | \$23,466 |
| Other | | 7,500 | | - | - | | \$7,500 |
| Professional Development | | 7,300 | | - | - | | \$7,300 |
| Purchased Services | | 6,750 | | - | - | | \$6,750 |
| Textbooks | | 3,800 | | - | - | | \$3,800 |
| Equipment/Furniture/Vehicles | | 19,916 | | - | 83,488 | | \$103,404 |
| Computers | | 4,300 | | - | - | | \$4,300 |
| Software | | 1,140 | | - | - | | \$1,140 |
| Maintenance & Construction | | - | | - | - | | \$0 |
| Non Personnel Total | | \$ 71,897 | | \$ 2,275 | \$ 83,488 | | \$157,660 |
| Grand Total | 65.30 | \$ 4,807,786 | 0.50 | \$ 40,379 | \$ 83,488 | 65.80 | \$4,931,653 |

<u>Desert Ridge Middle School</u>

Location Number 430

Address: 8400 Barstow, NE

Albuquerque, NM 87122 Leslie Saucedo

Principal: Leslie Saucedo
Phone: (505) 857-9282
Web Address: desertridge.aps.edu

Enrollment: 886

Home of the Diamondbacks



| Fiscal Year 2023 | Operational FTE | Operational BUDGET | Grants FTE | Grants BUDGET | Capital BUDGET | Total FTE | Total Budget |
|------------------------------------|--------------------|-----------------------|---------------|------------------|-------------------|--------------|-----------------|
| Personnel | 112 | BODGET | | DODOLI | BODGET | | Duaget |
| Teacher | 62.40 | \$ 3,890,620 | - | \$ - | \$ - | 62.40 | \$3,890,620 |
| Educational Assistant | 14.00 | 222,096 | - | - | - | 14.00 | \$222,096 |
| Library | 1.00 | 67,050 | - | - | - | 1.00 | \$67,050 |
| Principal / Assistant Principal | 2.00 | 219,912 | - | - | - | 2.00 | \$219,912 |
| Secretarial / Clerical / Technical | 3.00 | 81,207 | - | - | - | 3.00 | \$81,207 |
| Custodian | 6.50 | 199,680 | - | - | - | 6.50 | \$199,680 |
| Other | 4.50 | 217,288 | 0.50 | 25,066 | - | 5.00 | \$242,354 |
| Benefits | | 1,883,305 | | 11,187 | | | \$1,894,492 |
| Personnel Total | 93.40 | \$ 6,781,158 | 0.50 | \$ 36,253 | \$ - | 93.90 | \$6,817,411 |
| Non-Personnel | | | | | | | |
| Supplies & Materials | | \$ 51,191 | | \$ 1,600 | \$ - | | \$52,791 |
| Other | | 8,000 | | - | - | | \$8,000 |
| Professional Development | | - | | - | - | | \$0 |
| Purchased Services | | 500 | | - | - | | \$500 |
| Textbooks | | 65 | | - | - | | \$65 |
| Equipment/Furniture/Vehicles | | - | | - | 22,814 | | \$22,814 |
| Computers | | 4,500 | | - | - | | \$4,500 |
| Software | | 1,000 | | - | - | | \$1,000 |
| Maintenance & Construction | | - | | - | - | | \$0 |
| Non Personnel Total | | \$ 65,256 | | \$ 1,600 | \$ 22,814 | | \$89,670 |
| Grand Total | 93.40 | \$ 6,846,414 | 0.50 | \$ 37,853 | \$ 22,814 | 93.90 | \$6,907,081 |

Eisenhower Middle School

Location Number 480

Address: 11001 Camero Rd., NE

Albuquerque, NM 87111 Jonathan Saiz

Principal: Jonathan Saiz
Phone: (505) 292-2530
Web Address: eisenhower.aps.edu

Enrollment: 790

Home of the Generals



| Fiscal Year 2023 | Operational | Operational | Grants | Grants | Capital | Total | Total |
|------------------------------------|-------------|--------------|--------|-----------|-----------|-------|--------------|
| 113641 1641 2023 | FTE | BUDGET | FTE | BUDGET | BUDGET | FTE | Budget |
| Personnel | | | | | | | |
| Teacher | 51.30 | \$ 3,205,334 | - | \$ - | \$ - | 51.30 | \$ 3,205,334 |
| Educational Assistant | 7.50 | 123,725 | - | - | - | 7.50 | \$ 123,725 |
| Library | 1.00 | 67,050 | - | - | - | 1.00 | \$ 67,050 |
| Principal / Assistant Principal | 2.00 | 219,912 | - | - | - | 2.00 | \$ 219,912 |
| Secretarial / Clerical / Technical | 3.00 | 81,207 | - | - | - | 3.00 | \$ 81,207 |
| Custodian | 6.00 | 184,320 | - | - | - | 6.00 | \$ 184,320 |
| Other | 3.50 | 194,880 | 0.50 | 25,004 | - | 4.00 | \$ 219,884 |
| Benefits | | 1,566,712 | | 10,958 | | | \$ 1,577,670 |
| Personnel Total | 74.30 | \$ 5,643,140 | 0.50 | \$ 35,962 | \$ - | 74.80 | \$ 5,679,102 |
| Non-Personnel | | | | | | | |
| Supplies & Materials | | \$ 37,494 | | \$1,100 | \$ - | | \$ 38,594 |
| Other | | 9,737 | | - | - | | \$ 9,737 |
| Professional Development | | 8,000 | | - | - | | \$ 8,000 |
| Purchased Services | | 4,500 | | - | - | | \$ 4,500 |
| Textbooks | | 550 | | - | - | | \$ 550 |
| Equipment/Furniture/Vehicles | | 6,222 | | - | 36,492 | | \$ 42,714 |
| Computers | | - | | - | - | | \$ - |
| Software | | 15,068 | | - | - | | \$ 15,068 |
| Maintenance & Construction | | - | | - | - | | \$ - |
| Non Personnel Total | | \$ 81,571 | | \$ 1,100 | \$ 36,492 | | \$ 119,163 |
| Grand Total | 74.30 | \$ 5,724,711 | 0.50 | \$ 37,062 | \$ 36,492 | 74.80 | \$ 5,798,265 |

Grant Middle School

Location Number 413

Address:

1111 Easterday, NE Albuquerque, NM 87112 Kelly Boersma (505) 299-2113 Principal: Phone: Web Address: grant.aps.edu

Enrollment: 398

Home of the Eagles



| Fiscal Year 2023 | Operational | Operational | Grants | Grants | Capital | Total | Total |
|------------------------------------|-------------|--------------|--------|------------|-----------|-------|--------------|
| 1100u1 10u1 2020 | FTE | BUDGET | FTE | BUDGET | BUDGET | FTE | Budget |
| Personnel | | | | | | | |
| Teacher | 32.35 | \$ 1,923,601 | 1.45 | \$ 103,225 | \$ - | 33.80 | \$ 2,026,826 |
| Educational Assistant | 14.25 | 228,854 | - | - | - | 14.25 | \$ 228,854 |
| Library | 0.50 | 33,525 | - | - | - | 0.50 | \$ 33,525 |
| Principal / Assistant Principal | 2.00 | 219,912 | - | - | - | 2.00 | \$ 219,912 |
| Secretarial / Clerical / Technical | 2.00 | 54,927 | - | - | - | 2.00 | \$ 54,927 |
| Custodian | 5.50 | 168,960 | - | - | - | 5.50 | \$ 168,960 |
| Other | 4.00 | 230,023 | 1.25 | 49,815 | - | 5.25 | \$ 279,838 |
| Benefits | | 1,097,941 | | 58,881 | | | \$ 1,156,822 |
| Personnel Total | 60.60 | \$ 3,957,743 | 2.70 | \$ 211,921 | \$ - | 63.30 | \$ 4,169,664 |
| Non-Personnel | | | | | | | |
| Supplies & Materials | | \$ 20,111 | | \$ 2,258 | \$ - | | \$ 22,369 |
| Other | | 1,768 | | 1,353 | - | | \$ 3,121 |
| Professional Development | | - | | - | - | | \$ - |
| Purchased Services | | 2,000 | | - | - | | \$ 2,000 |
| Textbooks | | 20 | | - | - | | \$ 20 |
| Equipment/Furniture/Vehicles | | 1,000 | | - | 63,377 | | \$ 64,377 |
| Computers | | - | | - | - | | \$ - |
| Software | | 2,000 | | - | - | | \$ 2,000 |
| Maintenance & Construction | | - | | - | 0 | | \$ 0 |
| Non Personnel Total | | \$ 26,899 | | \$ 3,611 | \$ 63,377 | | \$ 93,887 |
| Grand Total | 60.60 | \$ 3,984,642 | 2.70 | \$ 215,532 | \$ 63,377 | 63.30 | \$ 4,263,551 |

Hoover Middle School

Location Number 418

Address: 12015 Tivoli Ave, NE, Suite A

Albuquerque, NM 87111 Rebecca Sanchez

Principal: Rebecca Sanchez
Phone: (505) 298-6896
Web Address: hoover.aps.edu

Enrollment: 411

Home of the Hawks



| Fiscal Year 2023 | Operational FTE | Operational BUDGET | Grants FTE | Grants BUDGET | Capital BUDGET | Total FTE | Total Budget |
|------------------------------------|--------------------|-----------------------|---------------|------------------|-------------------|--------------|-----------------|
| Personnel | | | | | | | J |
| Teacher | 29.80 | \$ 1,790,085 | 0.50 | \$ 24,487 | \$ - | 30.30 | \$ 1,814,572 |
| Educational Assistant | 6.50 | 107,867 | - | - | - | 6.50 | \$ 107,867 |
| Library | 0.50 | 33,525 | - | - | - | 0.50 | \$ 33,525 |
| Principal / Assistant Principal | 1.50 | 170,324 | - | - | - | 1.50 | \$ 170,324 |
| Secretarial / Clerical / Technical | 2.00 | 54,927 | - | - | - | 2.00 | \$ 54,927 |
| Custodian | 4.00 | 122,880 | - | - | - | 4.00 | \$ 122,880 |
| Other | 4.00 | 204,874 | 1.50 | 54,026 | - | 5.50 | \$ 258,900 |
| Benefits | | 953,524 | | 20,882 | | | \$ 974,406 |
| Personnel Total | 48.30 | \$ 3,438,006 | 2.00 | \$ 99,395 | \$ - | 50.30 | \$ 3,537,401 |
| Non-Personnel | | | | | | | |
| Supplies & Materials | | \$ 23,594 | | \$ 7,287 | \$ - | | \$ 30,881 |
| Other | | 2,500 | | 1,588 | - | | \$ 4,088 |
| Professional Development | | - | | - | - | | \$ - |
| Purchased Services | | 12,626 | | - | - | | \$ 12,626 |
| Textbooks | | 252 | | 875 | - | | \$ 1,127 |
| Equipment/Furniture/Vehicles | | 4,669 | | - | 88,693 | | \$ 93,362 |
| Computers | | - | | _ | - | | \$ - |
| Software | | 9,500 | | 5,400 | - | | \$ 14,900 |
| Maintenance & Construction | | - | | - | - | | \$ - |
| Non Personnel Total | | \$ 53,141 | | \$ 15,150 | \$ 88,693 | | \$ 156,984 |
| Grand Total | 48.30 | \$ 3,491,147 | 2.00 | \$ 114,545 | \$ 88,693 | 50.30 | \$ 3,694,385 |

Madison Middle School

Location Number 435

Address: 3501 Moon St., NE

Albuquerque, NM 87111 Tammy Crespin (505) 299-4735 Principal: Phone: Web Address: madison.aps.edu

Enrollment: *633*

Home of the Magic



| | | | | and the same of th | | | |
|------------------------------------|-------------|--------------|--------|--|-----------|-------|--------------|
| Fiscal Year 2023 | Operational | Operational | Grants | Grants | Capital | Total | Total |
| | FTE | BUDGET | FTE | BUDGET | BUDGET | FTE | Budget |
| Personnel | | | | | | | |
| Teacher | 44.20 | \$ 2,665,154 | - | \$ - | \$ - | 44.20 | \$ 2,665,154 |
| Educational Assistant | 16.00 | 256,991 | - | - | - | 16.00 | \$ 256,991 |
| Library | 1.00 | 67,050 | - | - | - | 1.00 | \$ 67,050 |
| Principal / Assistant Principal | 2.00 | 219,912 | - | - | - | 2.00 | \$ 219,912 |
| Secretarial / Clerical / Technical | 3.00 | 86,699 | - | - | - | 3.00 | \$ 86,699 |
| Custodian | 5.00 | 153,600 | - | - | - | 5.00 | \$ 153,600 |
| Other | 4.00 | 195,025 | 0.50 | 30,010 | - | 4.50 | \$ 225,035 |
| Benefits | | 1,400,220 | | 9,264 | | | \$ 1,409,484 |
| Personnel Total | 75.20 | \$ 5,044,651 | 0.50 | \$ 39,274 | \$ - | 75.70 | \$ 5,083,925 |
| Non-Personnel | | | | | | | |
| Supplies & Materials | | \$ 21,800 | | \$ 1,000 | \$ - | | \$ 22,800 |
| Other | | - | | - | - | | \$ - |
| Professional Development | | 9,747 | | 500 | - | | \$ 10,247 |
| Purchased Services | | 1,000 | | - | - | | \$ 1,000 |
| Textbooks | | 3,413 | | - | - | | \$ 3,413 |
| Equipment/Furniture/Vehicles | | 6,792 | | - | 53,232 | | \$ 60,024 |
| Computers | | - | | - | - | | \$ - |
| Software | | 5,000 | | - | - | | \$ 5,000 |
| Maintenance & Construction | | - | | | - | | \$ - |
| Non Personnel Total | | \$ 47,752 | | \$ 1,500 | \$ 53,232 | | \$ 102,484 |
| Grand Total | 75.20 | \$ 5,092,403 | 0.50 | \$ 40,774 | \$ 53,232 | 75.70 | \$ 5,186,409 |

McKinley Middle School

Location Number 440

4500 Comanche Road, NE **Address:**

Albuquerque, NM 87110 Andrew Legant (505) 881-9390 Principal: Phone: Web Address: mckinley.aps.edu

Enrollment: 510

Home of the Comets



| Fiscal Year 2023 | Operational FTE | Operational BUDGET | Grants FTE | Grants BUDGET | Capital BUDGET | Total FTE | | otal idget |
|------------------------------------|--------------------|-----------------------|---------------|------------------|-------------------|--------------|--------|---------------|
| Personnel | | Boboli | | BODOLI | BODGE! | | | lagot |
| Teacher | 38.80 | \$ 2,314,297 | 1.00 | \$ 74,000 | \$ - | 39.80 | \$ 2,3 | 388,297 |
| Educational Assistant | 11.50 | 188,542 | - | 2,575 | - | 11.50 | \$ | 191,117 |
| Library | 1.00 | 67,050 | - | - | - | 1.00 | \$ | 67,050 |
| Principal / Assistant Principal | 2.00 | 219,912 | - | - | - | 2.00 | \$ 2 | 219,912 |
| Secretarial / Clerical / Technical | 2.00 | 56,427 | - | - | - | 2.00 | \$ | 56,427 |
| Custodian | 4.00 | 122,880 | - | - | - | 4.00 | \$ 1 | 122,880 |
| Other | 3.35 | 141,814 | 2.80 | 129,807 | - | 6.15 | \$ 2 | 271,621 |
| Benefits | | 1,194,626 | | 86,821 | | | \$ 1,2 | 281,447 |
| Personnel Total | 62.65 | \$4,305,548 | 3.80 | \$293,203 | \$0 | 66.45 | \$ 4,5 | 598,751 |
| Non-Personnel | | | | | | | | |
| Supplies & Materials | | \$ 22,555 | | \$ 11,494 | \$ - | | \$ | 34,049 |
| Other | | 1,500 | | 1,500 | - | | \$ | 3,000 |
| Professional Development | | 1,500 | | 8,500 | - | | \$ | 10,000 |
| Purchased Services | | 1,500 | | 2,000 | - | | \$ | 3,500 |
| Textbooks | | 1,261 | | 3,000 | - | | \$ | 4,261 |
| Equipment/Furniture/Vehicles | | 2,000 | | - | 79,624 | | \$ | 81,624 |
| Computers | | 6,632 | | 9,000 | - | | \$ | 15,632 |
| Software | | 4,500 | | - | - | | \$ | 4,500 |
| Maintenance & Construction | | - | | - | - | | \$ | - |
| Non Personnel Total | | \$ 41,448 | | \$ 35,494 | \$ 79,624 | | \$ 1 | 156,566 |
| Grand Total | 62.65 | \$ 4,346,996 | 3.80 | \$ 328,697 | \$ 79,624 | 66.45 | \$ 4,7 | 755,317 |

High Schools

nex+Gen Academy High School

Location Number

s**r 516** 5325 Montgomery Blvd., NE Albuquerque, NM 87109 David Lynch **Address:**

Principal: Phone: (505) 878-6400 Web Address: nexgen.aps.edu 275

Enrollment:

The Next Generation in Learning



| Figure Vega 2022 | Operational | Operational | Grants | Grants | Capital | Total | Total |
|------------------------------------|-------------|--------------|--------|--------|-----------|-------|--------------|
| Fiscal Year 2023 | FTE | BUDGET | FTE | BUDGET | BUDGET | FTE | Budget |
| Personnel | | | | | | | |
| Teacher | 20.60 | \$ 1,290,379 | - | \$ - | \$ - | 20.60 | \$ 1,290,379 |
| Educational Assistant | - | - | - | - | - | - | \$ - |
| Library | - | - | - | - | - | - | \$ - |
| Principal / Assistant Principal | 1.00 | 127,602 | - | - | - | 1.00 | \$ 127,602 |
| Secretarial / Clerical / Technical | 2.00 | 57,294 | - | - | - | 2.00 | \$ 57,294 |
| Custodian | 2.00 | 61,440 | - | - | - | 2.00 | \$ 61,440 |
| Other | 2.25 | 114,980 | - | - | - | 2.25 | \$ 114,980 |
| Benefits | | 633,175 | | - | | | \$ 633,175 |
| Personnel Total | 27.85 | \$2,284,870 | - | \$0 | \$0 | 27.85 | \$ 2,284,870 |
| Non-Personnel | | | | | | | |
| Supplies & Materials | | \$ 40,649 | | \$ - | \$ - | | \$ 40,649 |
| Other | | - | | - | - | | \$ - |
| Professional Development | | - | | - | - | | \$ - |
| Purchased Services | | 16,000 | | - | - | | \$ 16,000 |
| Textbooks | | - | | 425 | - | | \$ 425 |
| Equipment/Furniture/Vehicles | | 135 | | - | 33,514 | | \$ 33,649 |
| Computers | | - | | - | - | | \$ - |
| Software | | - | | - | - | | \$ - |
| Maintenance & Construction | | - | | - | - | | \$ - |
| Non Personnel Total | | \$ 56,784 | | \$ 425 | \$ 33,514 | | \$ 90,723 |
| Grand Total | 27.85 | \$ 2,341,654 | - | \$ 425 | \$ 33,514 | 27.85 | \$ 2,375,593 |

Del Norte High School

Location Number 514

5323 Montgomery Blvd., NE Albuquerque, NM 87109 Edward Bortot Address:

Principal: Phone: (505) 883-7222 Web Address: delnorte.aps.edu

Enrollment: 1,058

Home of the Knights



| Fiscal Year 2023 | Operational | Operational | Grants | Grants | Capital | Total | Total |
|------------------------------------|-------------|--------------|--------|------------|-----------|--------|--------------|
| | FTE | BUDGET | FTE | BUDGET | BUDGET | FTE | Budget |
| Personnel | | | | | | | |
| Teacher | 70.45 | \$ 4,307,414 | 4.00 | \$ 248,572 | \$ - | 74.45 | \$ 4,555,986 |
| Educational Assistant | 18.02 | 289,083 | - | - | - | 18.02 | \$ 289,083 |
| Library | 2.00 | 86,081 | - | - | - | 2.00 | \$ 86,081 |
| Principal / Assistant Principal | 3.00 | 343,202 | - | - | - | 3.00 | \$ 343,202 |
| Secretarial / Clerical / Technical | 6.00 | 164,781 | - | - | - | 6.00 | \$ 164,781 |
| Custodian | 9.00 | 276,480 | - | - | - | 9.00 | \$ 276,480 |
| Other | 14.80 | 876,426 | 0.50 | 37,497 | - | 15.30 | \$ 913,923 |
| Benefits | | 2,420,240 | | 94,529 | | | \$ 2,514,769 |
| Personnel Total | 123.27 | \$ 8,763,707 | 4.50 | \$ 380,598 | \$ - | 127.77 | \$ 9,144,305 |
| Non-Personnel | | | | | | | |
| Supplies & Materials | | \$ 24,847 | | \$ 8,361 | \$ - | | \$ 33,208 |
| Other | | 3,000 | | 3,340 | - | | \$ 6,340 |
| Professional Development | | - | | - | - | | \$ - |
| Purchased Services | | 31,448 | | - | - | | \$ 31,448 |
| Textbooks | | 9,708 | | 5,525 | - | | \$ 15,233 |
| Equipment/Furniture/Vehicles | | 3,220 | | - | 50,795 | | \$ 54,015 |
| Computers | | - | | - | - | | \$ - |
| Software | | 3,000 | | - | - | | \$ 3,000 |
| Maintenance & Construction | | - | | - | 8,908 | | \$ 8,908 |
| Non Personnel Total | | \$ 75,223 | | \$ 17,226 | \$ 59,703 | | \$ 152,152 |
| Grand Total | 123.27 | \$ 8,838,930 | 4.50 | \$ 397,824 | \$ 59,703 | 127.77 | \$ 9,296,457 |

Eldorado High School

Location Number 515

11300 Montgomery Blvd., NE Albuquerque, NM 87111 Martin Sandoval Address:

Principal: Phone: (505) 296-4871 Web Address: eldorado.aps.edu

Enrollment: 1,628

Home of the Eagles



| | | | 100 | | | | |
|------------------------------------|-------------|--------------|--------|------------|-----------|--------|---------------|
| Fiscal Year 2023 | Operational | Operational | Grants | Grants | Capital | Total | Total |
| | FTE | BUDGET | FTE | BUDGET | BUDGET | FTE | Budget |
| Personnel | | | | | | | |
| Teacher | 100.60 | \$ 6,263,156 | 1.20 | \$ 83,000 | \$ - | 101.80 | \$ 6,346,156 |
| Educational Assistant | 28.00 | 447,332 | 1.00 | 20,000 | - | 29.00 | \$ 467,332 |
| Library | 2.00 | 86,081 | - | - | - | 2.00 | \$ 86,081 |
| Principal / Assistant Principal | 4.00 | 451,002 | - | - | - | 4.00 | \$ 451,002 |
| Secretarial / Clerical / Technical | 8.00 | 217,341 | - | - | - | 8.00 | \$ 217,341 |
| Custodian | 10.00 | 307,200 | - | - | - | 10.00 | \$ 307,200 |
| Other | 17.20 | 988,703 | 0.75 | 40,068 | - | 17.95 | \$ 1,028,771 |
| Benefits | | 3,351,614 | | 49,070 | | | \$ 3,400,684 |
| Personnel Total | 169.80 | \$12,112,429 | 2.95 | \$ 192,138 | \$ - | 172.75 | \$12,304,567 |
| Non-Personnel | | | | | | | |
| Supplies & Materials | | \$ 41,169 | | \$ 3,958 | \$ - | | \$ 45,127 |
| Other | | 7,000 | | - | - | | \$ 7,000 |
| Professional Development | | - | | - | - | | \$ - |
| Purchased Services | | 15,000 | | 2,200 | - | | \$ 17,200 |
| Textbooks | | 14,400 | | - | - | | \$ 14,400 |
| Equipment/Furniture/Vehicles | | 30,334 | | - | 92,910 | | \$ 123,244 |
| Computers | | 10,000 | | - | - | | \$ 10,000 |
| Software | | 12,000 | | 800 | - | | \$ 12,800 |
| Maintenance & Construction | | - | | - | 120 | | \$ 120 |
| Non Personnel Total | | \$ 129,903 | | \$ 6,958 | \$ 93,030 | | \$ 229,891 |
| Grand Total | 169.80 | \$12,242,332 | 2.95 | \$ 199,096 | \$ 93,030 | 172.75 | \$ 12,534,458 |

La Cueva High School

Location Number 525

7801 Wilshire NE **Address:**

Albuquerque, NM 87122 Agnes LeDoux (505) 823-2327 Principal: Phone: Web Address: lacueva.aps.edu

Enrollment: 1,790

Home of the Bears - "Where Excellence is a Habit"



| Fiscal Year 2023 | Operational | Operational | Grants | Grants | Capital | Total | Total |
|------------------------------------|-------------|--------------|--------|-----------|-----------|--------|---------------|
| Tiscal Teal 2025 | FTE | BUDGET | FTE | BUDGET | BUDGET | FTE | Budget |
| Personnel | | | | | | | |
| Teacher | 100.10 | \$ 6,244,240 | - | \$ - | \$ - | 100.10 | \$ 6,244,240 |
| Educational Assistant | 20.50 | 329,944 | - | - | - | 20.50 | \$ 329,944 |
| Library | 2.00 | 86,081 | - | - | - | 2.00 | \$ 86,081 |
| Principal / Assistant Principal | 4.00 | 451,002 | - | - | - | 4.00 | \$ 451,002 |
| Secretarial / Clerical / Technical | 8.00 | 217,341 | - | - | - | 8.00 | \$ 217,341 |
| Custodian | 11.00 | 337,920 | - | - | - | 11.00 | \$ 337,920 |
| Other | 16.05 | 1,041,261 | 0.75 | 45,528 | - | 16.80 | \$ 1,086,789 |
| Benefits | | 3,332,357 | | 15,315 | | | \$ 3,347,672 |
| Personnel Total | 161.65 | \$12,040,146 | 0.75 | \$ 60,843 | \$ - | 162.40 | \$ 12,100,989 |
| Non-Personnel | | | | | | | |
| Supplies & Materials | | \$ 70,102 | | \$ 4,784 | \$ - | | \$ 74,886 |
| Other | | 2,000 | | - | - | | \$ 2,000 |
| Professional Development | | - | | - | - | | \$ - |
| Purchased Services | | 11,000 | | - | - | | \$ 11,000 |
| Textbooks | | 8,447 | | - | - | | \$ 8,447 |
| Equipment/Furniture/Vehicles | | 47,040 | | - | 61,299 | | \$ 108,339 |
| Computers | | - | | - | - | | \$ - |
| Software | | 1,000 | | 800 | - | | \$ 1,800 |
| Maintenance & Construction | | - | | - | 15,699 | | \$ 15,699 |
| Non Personnel Total | | \$ 139,589 | | \$ 5,584 | \$ 76,998 | | \$ 222,171 |
| Grand Total | 161.65 | \$12,179,735 | 0.75 | \$ 66,427 | \$ 76,998 | 162.40 | \$12,323,160 |

Sandia High School

Location Number 550

Address: 7801 Candelaria, NE

Albuquerque, NM 87110 Camille Gonzales

Principal: Camille Gonzale
Phone: (505) 294-1511
Web Address: sandia.aps.edu

Enrollment: 1,707

Home of the Matadors



| Fiscal Year 2023 | Operational | Operational | Grants | Grants | Capital | Total | Total |
|------------------------------------|-------------|--------------|--------|-----------|------------|--------|---------------|
| riscal feat 2025 | FTE | BUDGET | FTE | BUDGET | BUDGET | FTE | Budget |
| Personnel | | | | | | | |
| Teacher | 109.70 | \$ 6,755,526 | - | \$ 5,528 | \$ - | 109.70 | \$ 6,761,054 |
| Educational Assistant | 27.00 | 431,469 | - | - | - | 27.00 | \$ 431,469 |
| Library | 2.00 | 86,081 | - | - | - | 2.00 | \$ 86,081 |
| Principal / Assistant Principal | 4.00 | 451,002 | - | - | - | 4.00 | \$ 451,002 |
| Secretarial / Clerical / Technical | 9.00 | 243,621 | - | - | - | 9.00 | \$ 243,621 |
| Custodian | 11.00 | 337,920 | - | - | - | 11.00 | \$ 337,920 |
| Other | 16.95 | 1,001,764 | 0.75 | 30,529 | - | 17.70 | \$ 1,032,293 |
| Benefits | | 3,563,758 | | 11,171 | | | \$ 3,574,929 |
| Personnel Total | 179.65 | \$12,871,141 | 0.75 | \$ 47,228 | \$ - | 180.40 | \$12,918,369 |
| Non-Personnel | | | | | | | |
| Supplies & Materials | | \$ 82,765 | | \$ 250 | \$ - | | \$ 83,015 |
| Other | | 4,000 | | - | - | | \$ 4,000 |
| Professional Development | | 3,000 | | - | - | | \$ 3,000 |
| Purchased Services | | 12,000 | | - | - | | \$ 12,000 |
| Textbooks | | 22,877 | | - | - | | \$ 22,877 |
| Equipment/Furniture/Vehicles | | 64,521 | | - | 122,663 | | \$ 187,184 |
| Computers | | 5,000 | | - | - | | \$ 5,000 |
| Software | | 10,000 | | 3,100 | - | | \$ 13,100 |
| Maintenance & Construction | | - | | - | - | | \$ - |
| Non Personnel Total | | \$ 204,163 | | \$ 3,350 | \$ 122,663 | | \$ 330,176 |
| Grand Total | 179.65 | \$13,075,304 | 0.75 | \$ 50,578 | \$ 122,663 | 180.40 | \$ 13,248,545 |

Schools of Choice

Desert Willow Family School

Location Number 900

Address: 3303 Monroe NE

Albuquerque, NM 87110 Trish Teasdale

Principal: Trish Teasdale
Phone: (505) 888-1647
Web Address: desertwillow.aps.edu

Enrollment: 280

Desert Willow: A School of Choice



| Desert Willow: A School of Choice | Operational | Operational | Cranto | Cranto | Canital | Total | | Total |
|------------------------------------|--------------------|-----------------------|---------------|------------------|-------------------|-------|------|-----------|
| Fiscal Year 2023 | Operational FTE | Operational BUDGET | Grants FTE | Grants BUDGET | Capital BUDGET | FTE | ı | Budget |
| Personnel | | DODGET | | BODGET | BOBGET | | | Juagot |
| Teacher | 18.50 | \$ 1,156,046 | - | \$ - | \$ - | 18.50 | \$ 1 | ,156,046 |
| Educational Assistant | 1.00 | 19,031 | 0.50 | 7,483 | - | 1.50 | \$ | 26,514 |
| Library | - | - | - | - | - | - | \$ | - |
| Principal / Assistant Principal | 1.00 | 119,889 | - | - | - | 1.00 | \$ | 119,889 |
| Secretarial / Clerical / Technical | 1.00 | 28,647 | - | - | - | 1.00 | \$ | 28,647 |
| Custodian | 1.50 | 46,080 | - | - | - | 1.50 | \$ | 46,080 |
| Other | 1.75 | 62,834 | 0.25 | 12,501 | - | 2.00 | \$ | 75,335 |
| Benefits | | 550,509 | | 7,289 | | | \$ | 557,798 |
| Personnel Total | 24.75 | \$ 1,983,036 | 0.75 | \$ 27,273 | \$ - | 25.50 | \$ 2 | 2,010,309 |
| Non-Personnel | | | | | | | | |
| Supplies & Materials | | \$ 16,775 | | \$ 125 | \$ - | | \$ | 16,900 |
| Other | | 6,250 | | - | - | | \$ | 6,250 |
| Professional Development | | - | | - | - | | \$ | - |
| Purchased Services | | - | | - | - | | \$ | - |
| Textbooks | | 13,500 | | - | - | | \$ | 13,500 |
| Equipment/Furniture/Vehicles | | 7,250 | | - | 59,247 | | \$ | 66,497 |
| Computers | | 2,000 | | - | - | | \$ | 2,000 |
| Software | | - | | - | - | | \$ | - |
| Maintenance & Construction | | - | | - | - | | \$ | - |
| Non Personnel Total | | \$ 45,775 | | \$ 125 | \$ 59,247 | | \$ | 105,147 |
| Grand Total | 24.75 | \$ 2,028,811 | 0.75 | \$ 27,398 | \$ 59,247 | 25.50 | \$ 2 | 2,115,456 |

Freedom High School

Location Number 596 Address: 5200 Cutler, NE

Albuquerque, NM 87110 Esther Keeton


Principal: Esther Keeton
Phone: (505) 884-6012
Web Address: freedom.aps.edu

Enrollment: 102

Freedom High: A School of Choice



| Fiscal Year 2023 | Operational | 0 | perational | Grants | | Grants | | Capital | Total | Total |
|------------------------------------|-------------|----|------------|--------|----|--------|----|---------|-------|-----------------|
| FISCAL TEAL 2025 | FTE | | BUDGET | FTE | E | BUDGET | = | BUDGET | FTE | Budget |
| Personnel | | | | | | | | | | |
| Teacher | 11.80 | \$ | 734,309 | 0.20 | \$ | 11,815 | \$ | - | 12.00 | \$ 746,124 |
| Educational Assistant | 0.50 | | 9,516 | - | | - | | - | 0.50 | \$ 9,516 |
| Library | 0.20 | | 13,410 | - | | - | | - | 0.20 | \$ 13,410 |
| Principal / Assistant Principal | 1.00 | | 119,889 | - | | - | | - | 1.00 | \$ 119,889 |
| Secretarial / Clerical / Technical | 2.00 | | 57,294 | - | | - | | - | 2.00 | \$ 57,294 |
| Custodian | 2.00 | | 61,440 | - | | - | | - | 2.00 | \$ 61,440 |
| Other | 2.25 | | 90,773 | 0.25 | | 15,035 | | - | 2.50 | \$ 105,808 |
| Benefits | | | 417,551 | | | 7,027 | | | | \$ 424,578 |
| Personnel Total | 19.75 | \$ | 1,504,182 | 0.45 | \$ | 33,877 | \$ | - | 20.20 | \$ 1,538,059 |
| Non-Personnel | | | | | | | | | | |
| Supplies & Materials | | \$ | 6,426 | | \$ | 200 | \$ | - | | \$ 6,626 |
| Other | | | 1,000 | | | 1,579 | | - | | \$ 2,579 |
| Professional Development | | | - | | | 850 | | - | | \$ 850 |
| Purchased Services | | | 3,500 | | | 4,400 | | - | | \$ 7,900 |
| Textbooks | | | - | | | - | | - | | \$ - |
| Equipment/Furniture/Vehicles | | | 900 | | | - | | 18,716 | | \$ 19,616 |
| Computers | | | - | | | - | | - | | \$ - |
| Software | | | 485 | | | - | | - | | \$ 485 |
| Maintenance & Construction | | | - | | | - | | 3,100 | | \$ 3,100 |
| Non Personnel Total | | \$ | 12,311 | | \$ | 7,029 | \$ | 21,816 | | \$ 41,156 |
| Grand Total | 19.75 | \$ | 1,516,493 | 0.45 | \$ | 40,906 | \$ | 21,816 | 20.20 | \$ 1,579,215 |
| | | | | | | | | | | |



Ashley Nolan, Senior, Valley High School

Fiscal Year 2023 Department Budget Summaries



District Support



Board Of Education

6400 Uptown Blvd NE, Suite 100 East

Albuquerque, NM 87110 Leadership: Johnna King Phone: (505) 880-3737

Website: www.aps.edu/board-of-education-

services-office

The Board of Education Services Office supports the works of the Albuquerque Public Schools Board of Education. The office facilitates meetings of the Board of Education, is a liaison between members of the Board of Education and Albuquerque Public Schools administration, helps organize constituent meetings in the community and other outreach projects, addresses policy and procedural directives, and is an integral component of the district's legislative team.

| Fiscal Year 2023 | Operational FTE | Operational BUDGET | Total FTE | Total Budget |
|-----------------------------------|--------------------|-----------------------|--------------|-----------------|
| Personnel | | | | |
| Secretarial / Clerical / Technica | 3.0 | 177,063 | 3.0 | \$ 177,063 |
| Other | 2.0 | 303,355 | 2.0 | \$ 303,355 |
| Benefits | | 184,011 | | \$ 184,011 |
| Personnel Total | 5.0 | \$ 664,429 | 5.0 | \$ 664,429 |
| Non-Personnel | | | | |
| Supplies & Materials | | 19,017 | | \$ 19,017 |
| Other | | 62,680 | | \$ 62,680 |
| Professional Development | | 7,000 | | \$ 7,000 |
| Purchased Services | | 91,800 | | \$ 91,800 |
| Textbooks | | - | | \$ - |
| Equipment/Furniture/Vehicles | | 5,871 | | \$ 5,871 |
| Computers | | - | | \$ - |
| Software | | 22,800 | | \$ 22,800 |
| Maintenance & Construction | | - | | \$ - |
| Non Personnel Total | | \$ 209,168 | | \$ 209,168 |
| Grand Total | 5.0 | \$ 873,597 | 5.0 | \$ 873,597 |



Contingencies

6400 Uptown Blvd NE, Suite 320 East Albuquerque, NM 87110

Leadership: Rennette Apodaca,

Rosalinda Montoya **Phone:** (505) 880-3764

The District Contingency Department was established to maintain a budget to address the issue or changes that may arise after the start of the school year.

| Fiscal Year 2023 | Operational BUDGET | Capital BUDGET | Total Budget |
|------------------------------|-----------------------|-------------------|-----------------|
| Personnel | | | |
| Other | \$ - | \$ - | \$ - |
| Personnel Total | - | \$ - | \$ - |
| Non-Personnel | | | |
| Supplies & Materials | 13,166,558 | - | \$ 13,166,558 |
| Other | (9,362,290) | (22,711) | \$ (9,385,001) |
| Professional Development | - | - | \$ - |
| Purchased Services | - | - | \$ - |
| Textbooks | 150,000 | - | \$ 150,000 |
| Equipment/Furniture/Vehicles | - | (447,590) | \$ (447,590) |
| Computers | - | - | \$ - |
| Software | - | - | \$ - |
| Maintenance & Construction | - | 8,172,377 | \$ 8,172,377 |
| Non Personnel Total | \$ 3,954,268 | \$7,702,076 | \$ 11,656,344 |
| Grand Total | \$ 3,954,268 | \$7,702,076 | \$ 11,656,344 |



District Wide Accounts

6400 Uptown Blvd NE, Suite 320 East

Albuquerque, NM 87110

Leadership: Rennette Apodaca, Rosalinda

Montoya

Phone: (505) 880-3764

This department contains appropriations for district wide requirements that are applicable to various programs across the district, but are not related to any specific department. Items in this department include district substitute costs for schools, certain differentials for teachers, utilities, mileage reimbursement, and other appropriations that are budgeted and monitored by the Finance Department.

| Fiscal Year 2023 | Operational BUDGET | Total Budget |
|------------------------------------|-----------------------|------------------|
| Personnel | | |
| Teacher | 9,391,448 | \$ 9,391,448 |
| Educational Assistant | 1,550,997 | \$ 1,550,997 |
| Secretarial / Clerical / Technical | 88,362 | \$ 88,362 |
| Custodian | - | \$ - |
| Other | 1,112,318 | \$ 1,112,318 |
| Substitutes | - | \$ - |
| Benefits | 4,224,751 | \$ 4,224,751 |
| Personnel Total | \$ 16,367,876 | \$ 16,367,876 |
| Non-Personnel | | |
| Supplies & Materials | - | \$ - |
| Other | 74,825 | \$ 74,825 |
| Professional Development | 317,415 | \$ 317,415 |
| Purchased Services | 2,502,143 | \$ 2,502,143 |
| Textbooks | 10,285,174 | \$ 10,285,174 |
| Equipment/Furniture/Vehicles | 200,000 | \$ 200,000 |
| Computers | - | \$ - |
| Software | - | \$ - |
| Maintenance & Construction | 2,033,369 | \$ 2,033,369 |
| Energy and Utilities | 23,817,405 | \$ 23,817,405 |
| Non Personnel Total | \$ 39,230,331 | \$ 39,230,331 |
| Grand Total | \$ 55,598,207 | \$ 55,598,207 |



Emergency-Restricted Cash

6400 Uptown Blvd NE, Suite 320 East Albuquerque, NM 87110

Leadership: Rennette Apodaca,

Rosalinda Montoya **Phone:** (505) 880-3764

The purpose of the Cash Reserve department is to ensure that the District maintains an appropriate level of cash reserves, not intended to be spent, and in accordance with the Operational Fund Cash Balance policy and procedural directive.

| Fiscal Year 2023 | Operational BUDGET | Total Budget |
|----------------------|-----------------------|------------------|
| Personnel | | |
| Personnel Total | \$0 | \$0 |
| Non-Personnel | | |
| Supplies & Materials | 52,724,040 | \$ 52,724,040 |
| Other | - | \$ - |
| Non Personnel Total | \$ 52,724,040 | \$ 52,724,040 |
| Grand Total | \$ 52,724,040 | \$ 52,724,040 |



Superintendent

6400 Uptown Blvd NE, Suite 600 East

Albuquerque, NM 87110 **Leadership:** Scott Elder **Phone:** (505) 880-3713

APS is committed to achieving academic excellence, creating quality, safe learning environments, and ensuring effective and efficient operations

| Fiscal Year 2023 | Operational FTE | Operational BUDGET | Total FTE | Total Budget |
|------------------------------------|--------------------|-----------------------|--------------|-----------------|
| Personnel | | | | |
| Secretarial / Clerical / Technical | 2.0 | 104,560 | 2.0 | \$ 104,560 |
| Other | 2.0 | 405,790 | 2.0 | \$ 405,790 |
| Benefits | | 251,700 | | \$ 251,700 |
| Personnel Total | 4.0 | \$ 762,050 | 4.0 | \$ 762,050 |
| Non-Personnel | | | | |
| Supplies & Materials | | 1,750 | | \$ 1,750 |
| Other | | 14,198 | | \$ 14,198 |
| Professional Development | | 10,274 | | \$ 10,274 |
| Purchased Services | | 265,000 | | \$ 265,000 |
| Equipment/Furniture/Vehicles | | 1,507 | | \$ 1,507 |
| Computers | | - | | \$ - |
| Software | | - | | \$ - |
| Non-Personnel Total | | \$ 292,729 | | \$ 292,729 |
| Grand Total | 4.0 | \$1,054,779 | 4.0 | \$ 1,054,779 |

School Support



APS Indian Education

P.O. Box 25704 6400 Uptown Blvd NE, Suite 460 West Albuquerque, NM 87125-0704 **Leadership**: Phil Farson

Phone: (505) 884-6392 ext. 80039

Fax: (505) 872-8849

Website: http://www.aps.edu/indian-education

Vision

All Native American students will succeed with appropriate support systems, effective teaching, and use of culturally relevant methods and strategies.

Mission

By working together with schools, parents, and communities, APS Indian Education Department will develop enhanced and supportive Indigenous educational opportunities for All Native American students by increasing knowledge of Native values through teaching language and cultural differences.

Goals and Objectives

The goals and objectives of the Indian Education Department are multifaceted so as to both improve outcomes for all Native American students and align with federal (Office of Indian Education, Bureau of Indian Education), state (Indian Education Act), and local (APS Strategic Plan for Equity, Access, and Success, IH9 Indian Education, APS Indian Policies and Procedures) requirements.

Through a needs assessment process and the development of an accountability tool as required by the New Mexico Indian Education Act and NMPED regulation, APS Indian Education has set objectives to address the following six goals:

- 1. Innovative and culturally responsive programming
- 2. College and career readiness
- Native language programming
- 4. Wrap-around services & intervention programs
- Early childhood education programming
- Preparing, training and recruiting quality teachers, principals, and other school leaders

The information and action plans contained in the annual Tribal Education Status Report form the basis of the needs assessment and accountability tool measures. The funding and program priorities for Indian Education APS are determined through ongoing APS interdepartmental collaboration and consultation with tribal leaders, tribal education

departments and other community stakeholders so as to ensure continued alignment and strategic action.

| Goals | Objectives | | | | |
|--|---|--|--|--|--|
| 1). Innovative and culturally responsive | Indigenous values-centered student - | | | | |
| programming | community engagement events | | | | |
| | Indigenous values-centered student programming | | | | |
| | After school and summer enrichment | | | | |
| | programs for Native American students | | | | |
| 2). College and career readiness | Equitable participation of Native American students | | | | |
| | in College and Career Readiness-focused learning | | | | |
| | opportunities | | | | |
| | Equitable participation of Native American students | | | | |
| | in advanced level coursework | | | | |
| | College and Career Readiness-focused monitoring | | | | |
| | College and Career Readiness-focused | | | | |
| | recognition events | | | | |
| 3). Heritage culture and language programming | Navajo, Zuni and other indigenous language | | | | |
| | courses at all levels | | | | |
| | Development of K-12 heritage language pathways | | | | |
| | Heritage language immersion programming at | | | | |
| | select sites | | | | |
| | Comprehensive district-wide heritage language | | | | |
| 4) 14/ | development plan | | | | |
| 4). Wrap-around services & intervention programs | School Re-engagement & Credit Recovery | | | | |
| | Child find - special needs supports | | | | |
| | Reduction of material barriers to participation in | | | | |
| 5) 5 1 1 1 1 1 1 1 1 1 1 1 1 1 1 1 1 1 1 | school and district educational programming | | | | |
| 5). Early childhood education programming | Indigenous Language & Culture-centered Early | | | | |
| 0) Proposition (addition and asset (if | Childhood Education Programming | | | | |
| 6). Preparing, training and recruiting quality | Opportunities for non-Native American school staff | | | | |
| teachers, principals, and other school leaders | and students to learn more about Native American | | | | |
| | cultures and the Native cultures and history of | | | | |
| | Albuquerque and New Mexico in particular. | | | | |
| | Hiring of Native American teachers, principals, and | | | | |
| | educational leaders in the school district. | | | | |

IED Goals and Objectives and Alignment with APS Strategic Framework

The APS Strategic Framework is based on Five Pillars:

- 1). Equity and access for all students and staff
- 2). High-quality, equity-driven instruction for every student
- 3). Social and emotional learning
- 4). Effective and efficient operations
- 5). Staff and community engagement

Indian Education's goals are linked with all five pillars through the implementation of department goals through our focus on development of the whole child, equity, access, stakeholder engagement, and strategic use of limited funds and personnel.

Measuring When and Whether Objectives Met

Each objective is reviewed annually as the Tribal Education Status Report (TESR) is developed for submittal to the NMPED Indian Education Division. The TESR aligns to the New Mexico Indian Education Act and has thirteen components that are reported with data. The report supports the goals and objectives identified each year. Additionally, the APS Accountability Tool derived from the both the TESR and the NMPED Indian Education Division required Needs Assessment contains specific measures by which attainment of each objective are to measured. Feedback on progress towards attainment of objectives is also provided at least twice annually through consultation with tribal leaders.

Department Summary

Two hundred seventy-one thousand, five hundred twenty-seven dollar (\$271,527.00) operating budget supports direct instruction and instructional support. About 99.9% of that budget is attributed to staff that execute the department's mission and goals to support Native American students. Staff also maintain federal compliance and guidelines related to federal funding received to support educational services. Non-salary accounts comprise 2% of the budget that includes other contract services and equipment. Annual parent surveys are prepared for grant application and informational purposes through distribution to parents, high school students, and tribal leaders. The annual Tribal Education Status Report (TESR) is provided to NMPED for distribution to leaders and parents for compliance with the New Mexico State statutes and the Indian Education Act. The TESR examines conditions and trends to report current academic and attendance information of Native American students.



| Fiscal Year 2023 | Operational FTE | Operational BUDGET | Grants FTE | Grants BUDGET | Total FTE | Total Budget |
|----------------------------------|--------------------|-----------------------|---------------|------------------|--------------|-----------------|
| Personnel | | | | | | |
| Teacher | - | - | 23.20 | 933,432 | 23.20 | \$ 933,432 |
| Educational Assistant | - | - | - | - | - | \$ - |
| Library | - | - | - | - | - | \$ - |
| Principal / Assistant Principal | - | - | - | - | - | \$ - |
| Secretarial / Clerical / Technic | 3.00 | 95,131 | - | - | 3.00 | \$ 95,131 |
| Custodian | - | - | - | - | - | \$ - |
| Other | 2.00 | 140,321 | 5.00 | 182,683 | 7.00 | \$ 323,004 |
| Substitutes | - | - | - | - | - | \$ - |
| Benefits | | 85,927 | | 432,628 | - | \$ 518,555 |
| Personnel Total | 5.00 | \$ 321,379 | 28.20 | \$ 1,548,743 | 33.20 | \$1,870,122 |
| Non-Personnel | | | | | | |
| Supplies & Materials | | 965 | | 42,480 | | \$ 43,445 |
| Other | | - | | 45,105 | | \$ 45,105 |
| Professional Development | | - | | 14,000 | | \$ 14,000 |
| Purchased Services | | 1,162 | | 86,500 | | \$ 87,662 |
| Textbooks | | - | | - | | \$ - |
| Equipment/Furniture/Vehicles | | - | | 25,800 | | \$ 25,800 |
| Computers | | - | | 20,162 | | \$ 20,162 |
| Software | | - | | - | | \$ - |
| Maintenance & Construction | | - | | - | | \$ - |
| Non Personnel Total | | \$ 2,127 | | \$ 234,047 | | \$ 236,174 |
| Grand Total | 5.0 | \$ 323,506 | 28.2 | \$ 1,782,790 | 33.20 | \$2,106,296 |



Assistant Superintendent of Equity, Instruction, and Support

6400 Uptown Blvd NE, Suite 600 East

Albuquerque, NM 87110

Leadership:

Phone: (505) 880-3703

Website: www.aps.edu/about-us/leadership-team/

Office of Equity and Support (OES)

OES consists of departments including: Equity and Engagement, Student, Family, and Community Supports The Office has departments ranging from Nursing and Counseling to Titles I, IV, VI and IX. In the last two years, the Office has worked diligently to break down silos among departments and worked together to create district-wide initiatives on parent and

family engagement; Newcomer/Refugee Program; Restorative Justice and Attendance grants; and an equity action plan, among other initiatives and projects.

The OES Department created a Second Annual Report to highlight the accomplishments of the departments within the Office as they pertain to the mission and vision of APS and the Academic Master Plan (AMP). The report is divided into five chapters each representing one of the Superintendent's Big Five. The SY17-18 report served as a baseline for the work of the departments and as

OES CORE VALUES

- Accountability
- Collaboration among departments and with stakeholders
- Equity of access
- Excellence
- Family engagement
- Positive departmental and District climate
- Student focused support
 - Supportive learning environment

much as possible the SY18-19 serves to show either growth or maintenance of the supports and resources provided to schools across the district. The SY19-20 will contain three years of comparison data and therefore a more robust set of data points to better analyze and create additional metrics.

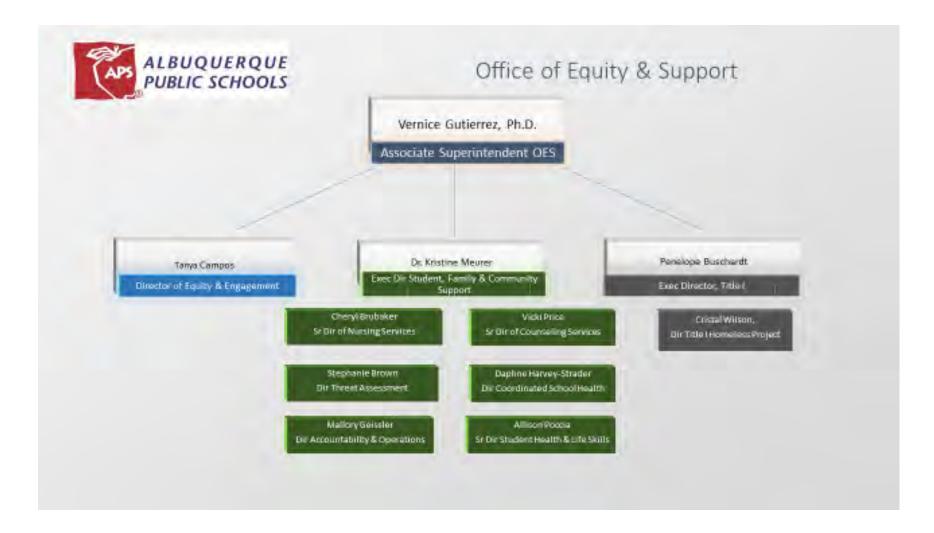
The Academic Master Plan (AMP) is a guide to serve students with and visual personalities and diverse needs. The Academic Master Plan generated the conversation around the primary elements of serving students and evolved into the Superintendent's Big Five. In the summer of 2019, OES created an AMP at a Glance document linked to the Superintendent' Big Five with five goals and strategies. The Document will be provided to all principals at the ACE Conference. In addition, the Cabinet is creating an AMP document detailing the metrics for each strategy under each goal.

OES Mission

The Office of Equity, and Support will provide equity of access for all Albuquerque Public School students to attain rigorous instruction in a supportive and equitable setting; and strive to engage families.

OES Vision

The Office of Equity and Support is committed to collaborating with all Albuquerque Public Schools stakeholders and state and national organizations to realize the Academic Master Plan by closing achievement gaps; and supporting students in an equitable, safe, and healthy learning environment.



ATTENDANCE

Relevance of the Work

A missed school day is a lost opportunity for students to learn. The National Center for Educational Statistics (NCES) states the primary rationale for high-quality attendance data is the relationship between student attendance and student achievement. Teacher effectiveness is the strongest school-related determinant of student success, but chronic student absence reduces even the best teacher's ability to provide learning opportunities. Research further indicates poor attendance has serious implications for later outcomes as well. Differences in absentee rates observed as early as kindergarten, led to students who eventually dropped out of high school missed significantly more days of school in first grade than their peers who graduated from high school. Any absence, whether excused or not, denies students the opportunity to learn in accordance with the school's instructional program, but students who miss school are sometimes further excluded from learning opportunities as a consequence of chronic absenteeism. The National Center for Student Engagement reports schools are most effective in achieving high attendance rates when parents, teachers, administrators and community stakeholders work together.

Next Steps

Expansion of Programs. Continuation of attendance programs and expansion of services to schools, staff, and administrators. Continue to gather data about types and effectiveness of attendance interventions, strategies, and best practices. Expand services to additional schools. Early Warning System to monitor student progress and anticipate student needs.

Professional Development. Continuation of professional development to schools, staff, and administrators. Identifying and creating systems of support for schools.

Reflection

Attendance is an issue affecting all grade levels across the district. Departments within OES are working collaboratively to support schools in tracking student data. SFCS in particular has made positive steps towards identifying schools with attendance challenges and providing professional development for principals, teachers, and staff. Partnerships with outside organizations and departments are vital to the continuation of this important work.

COMMUNITY and PARENT ENGAGEMENT

Relevance of the Work

The U.S. Department of Health and Human Services defines community and parent engagement as promoting positive and enduring change for children, families, and community. To comply with the system of integrated support for their students', schools need to build partnership with parents and develop mutual responsibility for student success. Research shows parental involvement makes a positive impact towards a successful educational system. In addition, we will draw conclusions and make recommendations that are important for planning programs focused on the improvement of parent involvement. When parents and community are involved in a child's education, they are more engaged and make greater strides in their education. Results of a comprehensive, national NICHD study (2011) suggested parent involvement not only predicted an increase in academic achievement but also improvements in social skills. Students with highly involved parents or families have enhanced social functioning and fewer behavior issues.

Next Steps

Collaboration. Attendance Support Unit to work collaboratively with departments within the District to identify and communicate to principals, teachers, and staff the new requirements of HB236 for attendance, including outreach and interventions, and data reporting. Continue to identify best practices, tools, and resources to support effective school level systems of interventions and supports that utilize attendance, behavior, and academic early warning indicators.

Target Disenfranchised Families. LCE working with Equity to open additional English Language Acquisition Centers. Continue to work collaboratively with interdepartmental Family Engagement Collaborative.

Reflection

Family Engagement touches all departments across the district. Efforts to engage families are happening collaboratively all over the District in a more organized, coordinated effort. The FEC led Equity, SFCS, and Title I is giving many more stakeholders the chance to coordinate efforts. The Parent Advisory Committee adds a vital dimension to the FEC and the importance of engaging parents.

| Fiscal Year 2023 | Operational | Operational | Grants | Grants | Total | Total |
|-----------------------------------|-------------|-------------|--------|------------|-------|---------------|
| Tiscal Teal 2025 | FTE | BUDGET | FTE | BUDGET | FTE | Budget |
| Personnel | | | | | | |
| Teacher | - | - | 2.00 | 144,599 | 2.00 | \$ 144,599 |
| Educational Assistant | - | - | - | - | - | \$ - |
| Library | - | - | - | - | - | \$ - |
| Principal / Assistant Principal | - | - | - | - | - | \$ - |
| Secretarial / Clerical / Technica | 1.00 | 46,112 | 0.50 | 15,301 | 1.50 | \$ 61,413 |
| Custodian | - | - | - | - | - | \$ - |
| Other | 1.00 | 152,008 | 1.00 | 141,630 | 2.00 | \$ 293,638 |
| Benefits | | 76,672 | | 110,928 | | \$ 187,600 |
| Personnel Total | 2.00 | \$ 274,792 | 3.50 | \$ 412,458 | 5.50 | \$ 687,250 |
| Non-Personnel | | | | | | |
| Supplies & Materials | | 1,754 | | 4,000 | | \$ 5,754 |
| Other | | - | | - | | \$ - |
| Professional Development | | - | | 78,000 | | \$ 78,000 |
| Purchased Services | | 2,700 | | 179,000 | | \$ 181,700 |
| Equipment/Furniture/Vehicles | | 950 | | - | | \$ 950 |
| Computers | | - | | - | | \$ - |
| Software | | 30 | | - | | \$ 30 |
| Maintenance & Construction | | - | | - | | \$ - |
| Non Personnel Total | | \$ 5,434 | | \$ 261,000 | | \$ 266,434 |
| Grand Total | 2.00 | \$ 280,226 | 3.50 | \$ 673,458 | 5.50 | \$ 953,684 |

Athletics



6400 Uptown Blvd NE, Suite 600 West

Albuquerque, NM 87110 Leadership: Adrian Ortega **Phone:** (505) 884-9580 **Fax:** (505) 830-3383

Website: www.aps.edu/athletics

Vision

Student participants learn the value of leadership, work ethic, sportsmanship, discipline, integrity, organizational skills, team building and other positive attributes that strengthen a person's character and social and emotional well-being.

Mission

To assist all students through education based athletics and extracurricular activities in developing both mentally and physically. Our goal is to provide our students with learning opportunities directly related to life skills necessary to be productive members of society. We create effective open communication in order to keep community members, parents and stakeholders informed.

Department Information

The extracurricular activities and Athletic Programs of APS are under the direct auspices of the New Mexico Activities Association (NMAA). The NMAA is empowered by the State Board of Education to supervise and regulate all interscholastic activities and athletics in the State of New Mexico. Students, by participating in interscholastic activities and sports, agree to abide by and be subject to the laws of the State of New Mexico, the NMAA Rules and Regulations, APS Board Policies, and the rules and regulations contained in the Athletic Handbook for both on and off campus conduct at all times.

Connection to District Goals

We provide schools with opportunities in which they can implement a safe and supportive equitable environment for all students involved in athletics and activities. We require training that focuses on current best practices.

Department Goal Measurements

We monitor and collect data regarding: graduation rates, participation reports, test scores, grade checks and academic and/or athletic scholarship opportunities.

How Objectives are Measured

Self-reflection and assessment of integrated policies is evolutionary based on the everchanging student population and the fact that our programs are year round.



| Fiscal Year 2023 | Operational FTE | Operational BUDGET | Althletic Fund FTE | Athletic Fund BUDGET | Capital BUDGET | Total FTE | Total Budget |
|-------------------------------|--------------------|-----------------------|--------------------------|----------------------------|-------------------|--------------|-----------------|
| Personnel | | | | | | | |
| Principal / Assistant Princip | al | - | | - | - | - | \$ - |
| Secretarial / Clerical / Tech | 3.00 | 98,751 | | - | - | 3.00 | \$ 98,751 |
| Custodian | | - | | - | - | - | \$ - |
| Other | 2.00 | 409,040 | 6.00 | 619,456 | - | 8.00 | \$ 1,028,496 |
| Benefits | | 170,542 | | 201,513 | - | - | \$ 372,055 |
| Personnel Total | 5.00 | \$ 678,333 | 6.00 | \$ 820,969 | \$ - | 11.00 | \$ 1,499,302 |
| Non-Personnel | | | | | | | |
| Supplies & Materials | | 427,018 | | 526,563 | - | | \$ 953,581 |
| Other | | 101,000 | | - | - | | \$ 101,000 |
| Professional Development | | | | - | - | | \$ - |
| Purchased Services | | 561,675 | | 1,423,472 | - | | \$ 1,985,147 |
| Textbooks | | - | | - | - | | \$ - |
| Equipment/Furniture/Vehicle | es | 112,200 | | 116,135 | 4,172,464 | | \$ 4,400,799 |
| Computers | | - | | - | - | | \$ - |
| Software | | 325 | | - | - | | \$ 325 |
| Maintenance & Construction | n | - | | - | 80,726 | | \$ 80,726 |
| Non Personnel Total | | \$1,202,218 | | \$2,066,170 | \$4,253,190 | | \$ 7,521,578 |
| Grand Total | 5.00 | \$1,880,551 | 6.00 | \$2,887,139 | \$4,253,190 | 11.00 | \$ 9,020,880 |



Curriculum & Instruction

6400 Uptown Blvd NE, Suite 500 West

Albuquerque, NM 87110 **Leadership:** Joyce Gormley **Phone:** (505) 872-6876 Fax: (505) 872-8856

Website: www.aps.edu/curriculum-and-instruction

C&I exists to support schools in the implementation of their programmatic and instructional focus based on the APS Academic Master Plan (AMP). The department works in conjunction with many other academic departments to facilitate the implementation of the Common Core State Standards, the adoption of instructional core programs, as well as the approval process for district wide core and intervention The department also supports schools with identifying and utilizing supplementary materials as schools focus on meeting the needs of the children within their building. C&I supports schools with the implementation of pedagogy to support the needs of the students in each school community.

The department promotes academic excellence through supporting district and schoolbased programs, collaborative discourse, professional learning, the identification and promotion of educational practices, which lead to improved student achievement. In alignment with the AMP, the department also directs various supports on the use of brainbased strategies and ethnic studies to support the whole child. The department co-directs the APS Digital Integration Plan in collaboration with the IT department. The department supports collaborative processes (ex: PLCs) to promote the use of data to make decisions about teaching, learning, and continuous improvement.

The department:

- designs and develops instructional units/frameworks in all content areas K-12
- is responsible for professional development for teachers, principals, assistant principals, and other district personnel
- supports instuctional content areas, core program/s, and interventions
- coordinates the Middle School and High School Curriculum Boards in conjunction with the Office of the Associate Superintendents
- oversees Career Technical Education (CTE)
- supports the use of technology based curriculum and pedagogy
- represents the district in state and regional curriculum task forces and regulation reviews.
- is the district liaison to NCAA
- assists with calculation reviews for high school GPA
- supports Advance Placement (AP) exams, enrollment, and the advocacy of AP opportunities.

Curriculum & Instruction

| Fiscal Year 2023 | Operational FTE | Operational BUDGET | Grants FTE | Grants BUDGET | Capital BUDGET | Total FTE | Total Budget |
|---------------------------------|--------------------|-----------------------|---------------|------------------|-------------------|--------------|-----------------|
| Personnel | | | | | | | |
| Teacher | - | 32,704 | 9.00 | 3,520,744 | - | 9.00 | \$3,553,448 |
| Educational Assistant | - | - | - | 13,400 | - | - | \$ 13,400 |
| Library | - | - | - | - | - | - | \$ - |
| Principal / Assistant Principal | - | - | - | 150,052 | - | - | \$ 150,052 |
| Secretarial / Clerical / Techni | 3.00 | 100,755 | - | 13,400 | - | 3.00 | \$ 114,155 |
| Custodian | - | - | - | 20,000 | - | - | \$ 20,000 |
| Other | 12.00 | 892,113 | 1.00 | 122,453 | - | 13.00 | \$1,014,566 |
| Benefits | | 391,530 | | 1,091,054 | - | | \$1,482,584 |
| Personnel Total | 15.00 | \$1,417,102 | 10.00 | \$4,931,103 | - | 25.00 | \$6,348,205 |
| Non-Personnel | | | | | | | |
| Supplies & Materials | | 4,984 | | 844,142 | - | | \$ 849,126 |
| Other | | - | | 590,125 | - | | \$ 590,125 |
| Professional Development | | 10,416 | | 45,450 | - | | \$ 55,866 |
| Purchased Services | | 62,600 | | 11,400 | - | | \$ 74,000 |
| Textbooks | | - | | - | - | | \$ - |
| Equipment/Furniture/Vehicles | 3 | 2,957 | | 38,296 | - | | \$ 41,253 |
| Computers | | 7,268 | | - | - | | \$ 7,268 |
| Software | | 40 | | - | - | | \$ 40 |
| Maintenance & Construction | | - | | - | - | | \$ - |
| Non Personnel Total | | \$ 88,265 | | \$1,529,413 | | | \$1,617,678 |
| Grand Total | 15.00 | \$1,505,367 | 10.00 | \$6,460,516 | - | 25.00 | \$7,965,883 |



Career Technical Education

6400 Uptown Blvd NE, Suite 590 West Albuquerque, NM 87110 Leadership: Tori Stephens

Phone: (505) 855-5284

Vision

All students graduate with a transition plan in place and the network, experiences, skills and knowledge to make that plan a reality.

Mission

To support teachers in implementing meaningful programs of study that align with the New Mexico Economic Priority Sectors and prepare students in chosen career pathways and transition plans.

Department Information

Encourages students to pursue non-traditional careers that are generally filled by less than 25% of one gender. It is important for individuals to consider a career based on their own interests, abilities, and needs. A person's gender should not be a determining factor in choosing a career path. Albuquerque Public Schools and Carl D. Perkins Grant help provide the opportunity for students to pursue non-traditional career options. In this program, students' graduate high school with the skills needed to be successful in secondary education after graduation as well as on the job experience.

Career Technical Education

| Fiscal Year 2023 | Operational FTE | Operational BUDGET | Grants FTE | Grants BUDGET | Total FTE | Total Budget |
|----------------------------------|--------------------|-----------------------|---------------|------------------|--------------|-----------------|
| Personnel | | | | | | |
| Teacher | - | \$ - | 2.00 | \$ 127,309 | 2.00 | \$ 127,309 |
| Educational Assistant | - | - | - | 171,365 | - | \$ 171,365 |
| Library | - | - | - | - | - | \$ - |
| Principal / Assistant Principal | - | - | - | - | - | \$ - |
| Secretarial / Clerical / Technic | 2.00 | 85,566 | - | 16,648 | 2.00 | \$ 102,214 |
| Custodian | - | - | - | - | - | \$ - |
| Other | 3.00 | 201,803 | - | 210,525 | 3.00 | \$ 412,328 |
| Benefits | | 110,705 | | 203,288 | | \$ 313,993 |
| Personnel Total | 5.00 | \$ 398,074 | 2.00 | \$ 729,135 | 7.00 | \$1,127,209 |
| Non-Personnel | | | | | | |
| Supplies & Materials | | \$ 220,301 | | \$ 774,655 | | \$ 994,956 |
| Other | | 7,446 | | 40,990 | | \$ 48,436 |
| Professional Development | | 10,169 | | 344,689 | | \$ 354,858 |
| Purchased Services | | 16,618 | | 92,898 | | \$ 109,516 |
| Textbooks | | - | | - | | \$ - |
| Equipment/Furniture/Vehicles | | 4,335 | | 233,077 | | \$ 237,412 |
| Computers | | 3,000 | | - | | \$ 3,000 |
| Software | | 5,385 | | - | | \$ 5,385 |
| Maintenance & Construction | | - | | - | | \$ - |
| Non Personnel Total | | \$ 267,254 | | \$1,486,309 | | \$1,753,563 |
| Grand Total | 5.00 | \$ 665,328 | 2.00 | \$2,215,444 | 7.00 | \$2,880,772 |



Charter and Magnet Schools

6400 Uptown Blvd NE, Suite 600 East Albuquerque, NM 87110

Leadership: Joseph Escobedo

Phone: (505) 880-3790

During the 2022-23 School Year, the district will authorize 31 charter schools that are all unique and autonomous. State statutue allows each charter schoool to decide during application whether they want to be authorized by the local school district or the New Mexico Public Education Commission. For each charter school the district authorizes, the school pays 2-percent of the School Equalization Guarantee to the district.

These funds are used to pay for various services from various departments including the Charter School Office, Finance, Special Education, and Student Information Systems. These institutions, authorized under the NM Charter School Act of 1999, operate independently from APS with their own mission, goals, and focus. The Charter Schools Department collaborates with the Executive Director of Innovation to support all schools of choice.

| Fiscal Year 2023 | Operational | Operational | Total | Total |
|------------------------------------|-------------|-------------|-------|------------|
| r iscai i eai 2025 | FTE | BUDGET | FTE | Budget |
| Personnel | | | | |
| Teacher | - | \$ - | - | \$ - |
| Educational Assistant | - | - | - | \$ - |
| Library | - | - | - | \$ - |
| Principal / Assistant Principal | - | - | - | \$ - |
| Secretarial / Clerical / Technical | - | - | - | \$ - |
| Custodian | - | - | - | \$ - |
| Other | 2.00 | 157,682 | 2.00 | \$ 157,682 |
| Benefits | | 60,775 | | \$ 60,775 |
| Personnel Total | 2.00 | \$218,457 | 2.00 | \$ 218,457 |
| Non-Personnel | | | | |
| Supplies & Materials | | \$ - | | \$ - |
| Other | | - | | \$ - |
| Professional Development | | 2,500 | | \$ 2,500 |
| Purchased Services | | - | | \$ - |
| Textbooks | | - | | \$ - |
| Equipment/Furniture/Vehicles | | - | | \$ - |
| Computers | | - | | \$ - |
| Software | | 20 | | \$ 20 |
| Maintenance & Construction | | _ | | \$ - |
| Non Personnel Total | | \$ 2,520 | | \$ 2,520 |
| Grand Total | 2.00 | \$ 220,977 | 2.00 | \$ 220,977 |



Driver's Education

Various High School Sites Albuquerque, NM 87125

Leadership: Learning

Zone

Superintendents **Phone:** Various

A District-wide effort to train Albuquerque Public School Students in the proper operation of motor vehicles.

School Site-Budgeted

The following budget amounts are included within Operational School Budgets for this departmental program

| Fiscal Year 2023 | | Operational | Total | Total |
|-------------------------------|-----------------|-------------|-------|------------|
| | Operational FTE | BUDGET | FTE | Budget |
| Personnel | | | | |
| Teacher | 3.35 | \$ 224,165 | 3.35 | \$ 224,165 |
| Educational Assistant | - | - | - | \$ - |
| Library | - | - | - | \$ - |
| Principal / Assistant Princip | - | - | - | \$ - |
| Secretarial / Clerical / Tech | - | - | - | \$ - |
| Custodian | - | - | - | \$ - |
| Other | - | - | - | \$ - |
| Substitutes | - | - | - | \$ - |
| Benefits | - | - | - | \$ - |
| Personnel Total | 3.35 | \$224,165 | 3.35 | \$ 224,165 |
| Non-Personnel | | | | |
| Supplies & Materials | | \$ - | | \$ - |
| Other | | - | | \$ - |
| Professional Development | | 2,550 | | \$ 2,550 |
| Purchased Services | | - | | \$ - |
| Textbooks | | - | | \$ - |
| Equipment/Furniture/Vehicle | es | - | | \$ - |
| Computers | | - | | \$ - |
| Software | | - | | \$ - |
| Maintenance & Construction | ٦ | - | | \$ - |
| Non Personnel Total | | \$ 2,550 | | \$ 2,550 |
| Grand Total | 3.35 | \$ 226,715 | 3.35 | \$ 226,715 |



Fine Arts

912 Oak Street SE, Building M Albuquerque, NM 87110 Leadership: Regina Rasinski

Phone: (505) 880-8249 Fax: (505) 872-0664

Website: www.aps.edu/fine-arts

Vision

Provide a comprehensive program of fine arts education, pre-K – 12, designed to make a significant contribution to student learning and personal growth.

Mission

Instill the hallmark of excellence in APS by offering comprehensive and instructionally sound fine arts programs that engage students at three distinct levels: intellectual, emotional and physical, thus allowing for and appealing to divergent learning styles and intelligences.

Department Information

The APS Fine Arts Department is a busy place, buzzing with music, visual arts, dram, dance, professional development, curriculum development, arts integration and resources for teacher throughout the entire district. We provide direct instruction in drama, music and visual arts to students throughout the district, including consumable supplies, equipment, and musical instruments, at no cost to schools. We support nearly 50 events annually that showcase students" achievements, in additional to the many fine arts activities that happen on school campuses every week, including competitions, concerts, community performances, art and photography exhibits, drama festivals and musicals.

We work closely with community partners including the New Mexico Philharmonic, Santa Fe Opera, Popejoy Hall Schooltime Series, the UNM Music Prep School, and others, to ensure our students have access to the best fine arts our city has to offer. We also work with national partners like the Metropolitan Opera of New York and the Kennedy Center to ensure our teachers and students have access to world-class resources and information to support their success in the classroom and beyond. We are proud to have been named a Best Community for Music Education in 2016 and again in 2017.



<u>Fine Arts Elementary</u> 912 Oak Street SE, Building M Albuquerque, NM 87110 **Leadership:** Regina Rasinski **Phone:** (505) 880-8249

Fax: (505) 872-0664

Website: www.aps.edu/fine-arts

| Fiscal Year 2023 | Operational FTE | C | perational BUDGET | Total FTE | Total Budget |
|--------------------------------|--------------------|----|----------------------|--------------|-----------------|
| Personnel | | | | | |
| Teacher | 10.6 | \$ | 763,587 | 10.6 | \$ 763,587 |
| Educational Assistant | - | | - | - | \$ - |
| Library | 1.0 | | 43,087 | 1.0 | \$ 43,087 |
| Principal / Assistant Princip | - | | - | - | \$ - |
| Secretarial / Clerical / Techi | 6.0 | | 229,289 | 6.0 | \$ 229,289 |
| Custodian | - | | - | - | \$ - |
| Other | 6.0 | | 492,955 | 6.0 | \$ 492,955 |
| Substitutes | - | | - | - | \$ - |
| Benefits | - | | 588,550 | - | \$ 588,550 |
| Personnel Total | 23.6 | \$ | 2,117,468 | 23.6 | \$ 2,117,468 |
| Non-Personnel | | | | | |
| Supplies & Materials | | \$ | 577,200 | | \$ 577,200 |
| Other | | | 40,787 | | \$ 40,787 |
| Professional Development | | | 41,529 | | \$ 41,529 |
| Purchased Services | | | 46,129 | | \$ 46,129 |
| Textbooks | | | 13,808 | | \$ 13,808 |
| Equipment/Furniture/Vehicle | es | | 94,597 | | \$ 94,597 |
| Computers | | | 7,763 | | \$ 7,763 |
| Software | | | 2,539 | | \$ 2,539 |
| Maintenance & Construction | า | | - | | \$ - |
| Non Personnel Total | | \$ | 824,352 | | \$ 824,352 |
| Grand Total | 23.6 | \$ | 2,941,820 | 23.6 | \$ 2,941,820 |



<u>Fine Arts Secondary</u> 912 Oak Street SE, Building M

Albuquerque, NM 87110

Leadership: Regina Rasinski

Phone: (505) 880-8249

Fax: (505) 872-0664

Website: www.aps.edu/fine-arts

| Fiscal Year 2023 | Operational | | erational | Grants | Capital | Total | Total |
|------------------------------------|-------------|----|-----------|-----------------|--------------|-------|-----------------|
| FISCAL LEGI 2023 | FTE | E | BUDGET | BUDGET | BUDGET | FTE | Budget |
| Personnel | | | | | | | |
| Teacher | 0.60 | \$ | 38,248 | \$ 271,400 | \$ - | 0.60 | \$ 309,648 |
| Educational Assistant | - | | - | - | - | - | \$ - |
| Library | - | | - | - | - | - | \$ - |
| Principal / Assistant Principal | - | | - | - | - | - | \$ - |
| Secretarial / Clerical / Technical | - | | - | 80,465 | - | - | \$ 80,465 |
| Custodian | - | | 2,000 | - | - | - | \$ 2,000 |
| Other | 2.00 | | 107,797 | 154,386 | - | 2.00 | \$ 262,183 |
| Benefits | | | 56,744 | 201,543 | | | \$ 258,287 |
| Personnel Total | 2.60 | \$ | 204,789 | \$ 707,794 | \$ - | 2.60 | \$ 912,583 |
| Non-Personnel | | | | | | | |
| Supplies & Materials | | \$ | 17,766 | \$ 450,000 | \$ 38,854 | | \$ 506,620 |
| Other | | | 3,785 | 262,000 | - | | \$ 265,785 |
| Professional Development | | | 1,800 | 17,000 | - | | \$ 18,800 |
| Purchased Services | | | 11,820 | - | - | | \$ 11,820 |
| Textbooks | | | - | 36,460 | - | | \$ 36,460 |
| Equipment/Furniture/Vehicles | | | 11,741 | 126,746 | 3,188,168 | | \$ 3,326,655 |
| Computers | | | - | - | - | | \$ - |
| Software | | | - | 1,000,000 | 1 | | \$ 1,000,001 |
| Maintenance & Construction | | | - | - | 88,960 | | \$ 88,960 |
| Non Personnel Total | | \$ | 46,912 | \$ 1,892,206 | \$ 3,315,983 | | \$ 5,255,101 |
| Grand Total | 2.60 | \$ | 251,701 | \$ 2,600,000 | \$ 3,315,983 | 2.60 | \$ 6,167,684 |

School Site-Budgeted

The following budget amounts are included within Operational School Budgets for this departmental program

MUSIC/CHOIR/BAND/ORCHESTRA

| Fiscal Year 2023 | Operational FTE | Operational BUDGET | Grants BUDGET | Total FTE | Total Budget |
|---------------------------|-----------------|-----------------------|------------------|--------------|-----------------|
| Personnel | | | | | |
| Elementary School Teacher | 68.50 | \$ 4,223,032 | \$ - | 68.50 | \$ 4,223,032 |
| Middle School Teacher | 54.30 | 3,209,512 | - | 54.30 | \$ 3,209,512 |
| K-8 Teacher | 6.00 | 338,084 | - | 6.00 | \$ 338,084 |
| High School Teacher | 19.20 | 1,217,230 | - | 19.20 | \$ 1,217,230 |
| | - | - | - | - | \$ - |
| Benefits | | 3,463,902 | | | \$ 3,463,902 |
| Personnel Total | 148.00 | \$ 12,451,760 | \$ - | 148.00 | \$ 12,451,760 |
| Non-Personnel | | | | | |
| Supplies & Materials | | \$ 34,108 | \$ - | | \$ 34,108 |
| Purchased Services | | 19,950 | - | | \$ 19,950 |
| Non Personnel Total | | \$ 54,058 | \$ - | | \$ 54,058 |
| Grand Total | 148.00 | \$ 12,505,818 | \$ - | 148.00 | \$ 12,505,818 |

FINE ART

| Fiscal Year 2023 | Operational FTE | Operational BUDGET | Grants BUDGET | Total FTE | Total Budget |
|---------------------------|-----------------|-----------------------|------------------|--------------|-----------------|
| Personnel | | | | | |
| Elementary School Teacher | 60.00 | \$ 3,772,10 | 2 \$ - | 60.00 | \$ 3,772,102 |
| Middle School Teacher | 5.00 | \$309,49 | 3 \$0 | 5.00 | \$ 309,493 |
| K-8 Teacher | 2.00 | \$107,45 | 6 \$0 | 2.00 | \$ 107,456 |
| | | | | | |
| Benefits | | 1,614,52 | 5 - | | \$ 1,614,525 |
| Personnel Total | 67.00 | \$ 5,803,57 | 6 \$ - | 67.00 | \$ 5,803,576 |
| Non-Personnel | | | | | |
| Supplies & Materials | | \$ | - \$ - | | \$ - |
| Purchased Services | | | - | | \$ - |
| Non Personnel Total | | \$ | - \$ - | | \$ - |
| Grand Total | 67.00 | \$ 5,803,57 | 6 \$ - | 67.00 | \$ 5,803,576 |



High School Graduation

Various School Sites Albuquerque, NM 87125-0704 **Leadership:** Scott Elder

Phone: (505) 880-3705 or (505) 880-

3786

The High School Graduation department contains the resource for all High School Graduations for all Albuquerque Public Schools High Schools

| Fiscal Year 2023 | Operational FTE | Operational BUDGET | Total FTE | Total Budget |
|------------------------------------|--------------------|--------------------|--------------|-----------------|
| Personnel | | | | |
| Secretarial / Clerical / Technical | - | \$ 1,600 | - | \$ 1,600 |
| Other | 0.50 | 38,388 | 0.50 | \$ 38,388 |
| Benefits | - | 15,138 | - | \$ 15,138 |
| Personnel Total | 0.50 | \$ 55,126 | 0.50 | \$ 55,126 |
| Non-Personnel | | | | |
| Purchased Services | | 169,776 | | \$ 169,776 |
| Non Personnel Total | | \$169,776 | | \$ 169,776 |
| Grand Total | 0.50 | \$ 224,902 | 0.50 | \$224,902 |



JROTC / Middle School Leadership Various High/Mid School Sites Albuquerque, NM 87110

Leadership: Msgt. Robert Valdez, USMC

(ret)

Phone: (505) 880-3700

Junior Reserve Officers' Training Corps is a federal program sponsored by the U.S. Armed Forces in high schools across the country. It's a year-long elective class offered at every APS high school. Each program teaches students different techniques and strategies to become more physically and mentally prepared, through critical thinking, team building and other events that prepare them for life ahead. The JROTC Mission is to develop individual character, teach leadership and citizenship that ready each cadet for the future.

This is possible through community engagement, collaboration and mentorship with the Middle School Leadership Program and engaging and encouraging community involvement. These together positively contribute to the overall district mission. Each program is evaluated annually on three specific categories. Those categories are academics, participation in competitions and community service/community projects.

Through these evaluations each program can clearly see where goals are met and where goal are exceeded. Evaluations coupled with all policies, orders and directive of each service, the JROTC programs greatly impact the students, district and community as we prepare for a better future together. and protect their peers.

| Fiscal Year 2023 | Operational | Operational | Total | Total |
|------------------------------|-------------|-------------|-------|------------|
| 11000110011001 | FTE | BUDGET | FTE | Budget |
| Personnel | | | | |
| Teacher | 2.0 | \$ 103,683 | 2.0 | \$ 103,683 |
| Other | 1.0 | 106,992 | 1.0 | \$ 106,992 |
| Benefits | | 81,200 | | \$ 81,200 |
| Personnel Total | 3.0 | \$ 291,875 | 3.0 | \$ 291,875 |
| Non-Personnel | | | | |
| Supplies & Materials | | \$ 22,598 | | \$ 22,598 |
| Other | | 40,345 | | \$ 40,345 |
| Professional Development | | 2,646 | | \$ 2,646 |
| Purchased Services | | 25,162 | | \$ 25,162 |
| Textbooks | | 108,028 | | \$ 108,028 |
| Equipment/Furniture/Vehicles | | 2,237 | | \$ 2,237 |
| Software | | 8,296 | | \$ 8,296 |
| Non Personnel Total | | \$ 209,312 | | \$ 209,312 |
| Grand Total | 3.0 | \$ 501,187 | 3.0 | \$ 501,187 |



JROTC and Middle School Leadership

Program

Various High/Mid School Sites

Albuquerque, NM 87110

Leadership: Msgt. Robert Valdez, USMC (ret)

Phone: (505) 880-3700

School Site-Budgeted

The following budget amounts are included within Operational School Budgets for this departmental program

MIDDLE SCHOOL LEADERSHIP

| Fiscal Year 2023 | Operational FTE | Operational BUDGET | | and the second s | | | | Total Budget |
|----------------------|--------------------|-----------------------|---------|--|----|---------|--|-----------------|
| Personnel | | | | | | | | |
| Teacher | 9.0 | \$ | 212,708 | 9.0 | \$ | 212,708 | | |
| Benefits | | | 81,975 | | \$ | 81,975 | | |
| Personnel Total | 9.0 | \$ | 294,683 | 9.0 | \$ | 294,683 | | |
| Non-Personnel | | | | | | | | |
| Supplies & Materials | | \$ | - | | \$ | - | | |
| Non Personnel Total | | \$ | - | | \$ | - | | |
| Grand Total | 9.0 | \$ | 294,683 | 9.0 | \$ | 294,683 | | |

HIGH SCHOOL JROTC

| Fiscal Year 2023 | Operational FTE | Operational BUDGET | | |
|----------------------|--------------------|-----------------------|------|--------------|
| Personnel | | | | |
| Teacher | 26.0 | \$ 2,363,197 | 26.0 | \$ 2,363,197 |
| Benefits | | 910,829 | | \$ 910,829 |
| Personnel Total | 26.0 | \$ 3,274,026 | 26.0 | \$ 3,274,026 |
| Non-Personnel | | | | |
| Supplies & Materials | | \$ - | | \$ - |
| Non Personnel Total | | \$ - | | \$ - |
| Grand Total | 26.0 | \$ 3,274,026 | 26.0 | \$ 3,274,026 |



Language And Cultural Equity

6400 Uptown Blvd NE, Suite 601 West

Albuquerque, NM 87110

Leadership: Jessica Villalobos

Phone: (505) 881-9429 **Fax:** (505) 872-8859

Website: www.aps.edu/language-and-

cultural-equity

Vision

To embrace, honor, and elevate every voice every story.

Mission

To inspire and support equity-based education that leverages and amplifies student assets, cultures and languages to foster academic and personal success.

Goals & objectives

- 1. Culturally diverse students and English learners are welcome in our schools and communities.
- 2. The home languages and cultures of our students and families are valued as vital resources.
- We critically reflect on our practices in order to create equal outcomes for all students.
- 4. English learners and all students receive a challenging and engaging curriculum that is student centered.

Measurements

- Increase in bilingual programming enrollments
- Increase in TESOL/Bilingual certified educators
- Increase in English and target language proficiency
- Increase in academic achievement across content areas for EL's and students participating in bilingual programs
- Increase in Bilingual Seals district-wide

Timeframe

Yearly assessment of all outlined measurements

Department Information

LCE provides leadership, technical assistance, and professional resources to schools for implementing bilingual and multicultural education programs and alternative language services for linguistically and culturally diverse students.



| Fiscal Year 2023 | Operational | Operational | Grants | Grants | Total | Total |
|------------------------------------|-------------|--------------|--------|--------------|-------|--------------|
| FISCAL LEGI 2023 | FTE | BUDGET | FTE | BUDGET | FTE | Budget |
| Personnel | | | | | | |
| Teacher | - | \$ 35,000 | 6.00 | \$ 1,464,680 | 6.00 | \$ 1,499,680 |
| Secretarial / Clerical / Technical | 12.95 | 373,516 | - | - | 12.95 | \$ 373,516 |
| Other | 15.50 | 896,821 | 1.00 | 91,369 | 16.50 | \$ 988,190 |
| Substitutes | - | - | - | - | - | \$ - |
| Benefits | - | 499,094 | - | 402,744 | - | \$ 901,838 |
| Personnel Total | 28.45 | \$ 1,804,431 | 7.00 | \$ 1,958,793 | 35.45 | \$ 3,763,224 |
| Non-Personnel | | | | | | |
| Supplies & Materials | | \$ 428,529 | | \$ 53,850 | | \$ 482,379 |
| Other | | 20,000 | | 360,000 | | \$ 380,000 |
| Professional Development | | 141,249 | | 4,674 | | \$ 145,923 |
| Purchased Services | | 330,400 | | - | | \$ 330,400 |
| Textbooks | | 443,996 | | - | | \$ 443,996 |
| Equipment/Furniture/Vehicles | | - | | - | | \$ - |
| Computers | | 29,000 | | - | | \$ 29,000 |
| Software | | 60,050 | | - | | \$ 60,050 |
| Maintenance & Construction | | - | | - | | \$ - |
| Non Personnel Total | | \$ 1,453,224 | | \$ 418,524 | | \$ 1,871,748 |
| Grand Total | 28.45 | \$ 3,257,655 | 7.00 | \$ 2,377,317 | 35.45 | \$ 5,634,972 |



Library Media Services

Director: Rachel Altobelli

930-B Oak St. SE

Albuquerque, NM 87106 **Phone:** (505) 848-8889; Fax: (505) 848-8890

Website: www.aps.edu/libraries

Vision

Libraries: Work to ensure that students and staff are effective users of ideas and information. As teachers, information specialists, and instructional consultants, librarianteachers help staff, students, and parents learn to use both traditional materials and new technologies.

Instructional Materials: Work to ensure that students and teachers have timely access to needed instructional materials, including Dual Credit textbooks and hands-on elementary science kits.

Mission

Help children develop information literacy skills, provide them with equitable access to books and electronic resources, help raise test scores, and encourage lifelong love of reading. Additionally, support learning through the efficient management of district-wide Instructional Materials programs.

Department Information

We support the collection, management, and use of library resources in all APS school libraries and district libraries.

Library Services offers technical and professional support to school librarians in a wide variety of ways.

- Professional development at large in-services, small training sessions, and oneon-one site visits.
- Technical support for our centrally administrated <u>Destiny Online Catalog</u>, the portal to library books, e-books, and research databases.
- · Acquisitions, processing, and cataloging support for school libraries.
- Access to high-quality online information for APS students and teachers.
- Procedures, best-practice guides, and how-to sheets to help with common school library situations.
- Help with inventories and other projects.

Library Media Services (cont.)

We support schoolbook rooms and textbook rooms on both an ongoing and specifically scheduled basis. Ongoing support is provided through regularly scheduled trainings, individually scheduled site-visits, and centralized management of TIPWeb-IM, the database used district-wide to track and inventory instructional materials.

To help maintain an accurate inventory of instructional materials, Library Services barcodes district-ordered non-consumable textbooks and distributes them to schools ready for use and circulation (consumables are tracked, inventoried, and delivered only). We also assist schools be removing outdating (post-adoption) materials from their schools.

We operate the district-wide Dual Credit Bookroom, purchasing the appropriate books for all APS Dual Credit students and checking them out through our tracking system, TIP-Web-IM, so textbooks can be re-used for multiple semesters.

The Science Distribution Center, part of Library Services and Instructional Materials, provides the adopted science program for all APS elementary schools. The Science Distribution Center delivers fully stocked science kits containing hands-on activities in the areas of Life, Physical, and Earth Science. The science kits are fully aligned with state standards and benchmarks and are designed to expand knowledge in each strand of science as the student progresses through elementary school.



Library Media Services Director: Rachel Altobelli

930-B Oak St. SE

Albuquerque, NM 87106 **Phone:** (505) 848-8889; Fax: (505) 848-8890

Website: www.aps.edu/libraries

| Fiscal Year 2023 | Operational | Operational | Grants | Capital | Total | Total |
|------------------------------------|-------------|--------------|---------------|--------------|-------|------------------|
| riscal feat 2023 | FTE | BUDGET | BUDGET | BUDGET | FTE | Budget |
| Personnel | | | | | | |
| Teacher | - | \$ - | \$ - | \$ - | - | \$ - |
| Educational Assistant | - | - | - | - | - | \$ - |
| Library | 2.00 | 126,121 | - | - | 2.00 | \$ 126,121 |
| Principal / Assistant Principal | - | - | - | - | - | \$ - |
| Secretarial / Clerical / Technical | 12.00 | 454,506 | - | - | 12.00 | \$ 454,506 |
| Custodian | - | - | - | - | - | \$ - |
| Other | 4.00 | 236,097 | - | - | 4.00 | \$ 236,097 |
| Benefits | | 314,784 | - | - | - | \$ 314,784 |
| Personnel Total | 18.00 | \$ 1,131,508 | \$ - | \$ - | 18.00 | \$ 1,131,508 |
| Non-Personnel | | | | | | |
| Supplies & Materials | | \$ 6,628 | \$ 597,113.00 | \$ - | | \$ 603,741 |
| Other | | - | - | - | | \$ - |
| Professional Development | | 4,000 | - | - | | \$ 4,000 |
| Purchased Services | | 40,310 | - | - | | \$ 40,310 |
| Textbooks | | - | 8,985,000 | - | | \$ 8,985,000 |
| Equipment/Furniture/Vehicles | | - | - | 1,173,911 | | \$ 1,173,911 |
| Computers | | - | - | - | | \$ - |
| Software | | - | 1,860,000 | - | | \$ 1,860,000 |
| Maintenance & Construction | | - | - | - | | \$ - |
| Non Personnel Total | | \$ 50,938 | \$11,442,113 | \$ 1,173,911 | | \$ 12,666,962 |
| Grand Total | 18.00 | \$ 1,182,446 | \$11,442,113 | \$ 1,173,911 | 18.00 | \$ 13,798,470 |



Office of Accountability & Reporting

6400 Uptown Blvd NE, Suite 400 East

Albuquerque, NM 87110

Leadership: Richard Bowman, PhD

Phone: (505) 872-6870

Website: www.aps.edu/accountability-reporting

Vision

The Office of Accountability and Reporting (OAR) is made up of several departments that work collaboratively to provide a comprehensive support system to schools, district families, district leadership, and our Board of Education for policy setting, program support, and continuous improvement at all levels in Albuquerque Public Schools.

Mission

Our departments serve and support Albuquerque Public Schools district initiatives and guide decision making at school, leadership, and board levels. Our goal is to develop, enhance and enrich our schools and community through planned and measurable objectives that align with successful outcomes for all APS students and families.

Department Information

Our departments' commitment to serve and support Albuquerque Public Schools is a collaborative effort of continuous improvement for the benefit of our students and families. We support our Superintendent's initiatives and serve our Board of Education, always with the goal of positive outcomes for our district students and families.

- OAR's Assessment Department supports quality testing practices and equal opportunity for students to demonstrate knowledge and performance in the comprehensive science of assessment by engaging teachers, students, parents, and policy makers for constructive improvement and actionable reporting.
- School Accountability Support (SAS) provides support to all APS schools around data use, accountability, and continuous improvement, including 90 Day Plan development, submission, and monitoring.
- The Student Information Systems Department (SIS) collects, maintains, and reports student information; migrates student data to our Instructional Management System; and transforms the data to information utilized by staff to drive instruction.
- The Strategic Analysis & Program Research Department (SAPR) provides the APS community with strategic data analysis, program evaluation and research, public and internal visualizations, and review of all external and internal applications to conduct research in APS. SAPR is also responsible for State and Federal Reporting, Tribal Reporting, and Office of Civil Rights compliance and reporting.



6400 Uptown Blvd NE, Suite 400 East Albuquerque, NM 87110 **Leadership:** Richard Bowman, PhD **Phone:** (505) 872-6870

Website: www.aps.edu/accountability-reporting

| Fiscal Year 2023 | Operational | | Operational | | Capital | Total | Total |
|------------------------------------|-------------|----|-------------|----|---------|-------|-----------------|
| FISCAL TEAL 2023 | FTE | | BUDGET | | BUDGET | FTE | Budget |
| Personnel | | | | | | | |
| Teacher | - | \$ | 500 | \$ | - | - | \$ 500 |
| Educational Assistant | - | | - | | - | - | \$ - |
| Library | - | | - | | - | - | \$ - |
| Principal / Assistant Principal | - | | - | | - | - | \$ - |
| Secretarial / Clerical / Technical | 2.00 | | 79,084 | | - | 2.00 | \$ 79,084 |
| Custodian | - | | - | | - | - | \$ - |
| Other | 19.00 | | 1,097,553 | | - | 19.00 | \$ 1,097,553 |
| Substitutes | - | | - | | - | - | \$ - |
| Benefits | - | | 453,635 | | - | - | \$ 453,635 |
| Personnel Total | 21.00 | \$ | 1,630,772 | \$ | - | 21.00 | \$ 1,630,772 |
| Non-Personnel | | | | | | | |
| Supplies & Materials | | \$ | 31,690 | \$ | - | | \$ 31,690 |
| Other | | | 14,250 | | - | | \$ 14,250 |
| Professional Development | | | 70,921 | | - | | \$ 70,921 |
| Purchased Services | | | 958,258 | | - | | \$ 958,258 |
| Textbooks | | | - | | - | | \$ - |
| Equipment/Furniture/Vehicles | | | 6,572 | | - | | \$ 6,572 |
| Computers | | | - | | - | | \$ - |
| Software | | | 2,111 | | 551,052 | | \$ 553,163 |
| Maintenance & Construction | | | - | | - | | \$ - |
| Non Personnel Total | | \$ | 1,083,802 | \$ | 551,052 | | \$ 1,634,854 |
| Grand Total | 21.00 | \$ | 2,714,574 | \$ | 551,052 | 21.00 | \$ 3,265,626 |



Office of Early Childhood

Office of Early Childhood Education (ECE)

Program Director: Mary Ellen Farrelly

912 Oak St. SE Building M Albuquerque, NM 87106 **Phone:** (505) 253-0320; Fax: (505) 880-8286

Website: www.aps.edu/early-childhood

Vision

All Albuquerque Public Schools early childhood programs provide exemplar practices in all-inclusive environments to develop the whole child.

Mission

The Early Childhood Team will support schools in implementing developmentally appropriate best practices in high-quality Early Childhood Classrooms for children and their families.

Goals and Objectives

- Quality educational staff in every Pre-K through third grade classroom
- Support structures for teachers and students that enhances learning
- Professional understanding of best practices for whole child development
- Full participation and responsive classrooms for every child
- Equitable access to curriculum and intervention supports
- Systems for authentic assessments that highlights a child's strengths, as well as, opportunities for improvement
- The use of ongoing student assessment data that drives research-based instructional decisions
- Parent perception and communication that is valued and responsive

Department Information

The Office of Early Childhood provides professional development to enhance learning outcomes for young children in the areas of transition to Pre-K and kindergarten, curriculum, instruction, assessment, and leadership to develop a collaborative partnership between the home, school, and community.

Office of Early Childhood Education (ECE) (cont.)

Our work is to be a gateway to the community and a support system to schools in providing relevant and timely information related to child development and learning issues specific to the young child.

- Coordinates district-wide early childhood professional development and provides technical support for district initiatives.
- Communicates across district departments to ensure alignment with state and district initiatives.
- Manages NM Pre-K and Title 1 Pre-k budgets to meet requirements of FOCUS Essential Elements of Quality for all New Mexico Public School Preschool Programs.
- Respectfully engage families by recognizing and promoting the concept that the parent is the child's first teacher.

| Fiscal Year 2023 | Operational FTE | Operational BUDGET | Grants FTE | Grants BUDGET | Total FTE | Total Budget |
|------------------------------------|--------------------|-----------------------|---------------|------------------|--------------|-----------------|
| Personnel | | | | | | |
| Teacher | - | \$ 10,000 | 1.00 | \$ 70,000 | 1.00 | \$ 80,000 |
| Educational Assistant | - | - | - | 1,000 | - | \$ 1,000 |
| Secretarial / Clerical / Technical | 1.00 | 31,436 | - | · - | 1.00 | \$ 31,436 |
| Other | 1.00 | 73,528 | - | 140,000 | 1.00 | \$ 213,528 |
| Substitutes | - | - | - | - | - | \$ - |
| Benefits | - | 43,158 | - | 80,394 | - | \$ 123,552 |
| Personnel Total | 2.00 | \$ 158,122 | 1.00 | \$ 291,394 | 3.00 | \$ 449,516 |
| Non-Personnel | | | | | | |
| Supplies & Materials | | \$ 9,632 | | \$ 974,489 | | \$ 984,121 |
| Other | | - | | 27,000 | | \$ 27,000 |
| Professional Development | | - | | - | | \$ - |
| Purchased Services | | 2,018 | | 5,000 | | \$ 7,018 |
| Textbooks | | - | | - | | \$ - |
| Equipment/Furniture/Vehicles | | 5,000 | | - | | \$ 5,000 |
| Computers | | - | | 20,000 | | \$ 20,000 |
| Non Personnel Total | | \$ 16,650 | | \$ 1,026,489 | | \$ 1,043,139 |
| Grand Total | 2.00 | \$ 174,772 | 1.00 | \$ 1,317,883 | 3.00 | \$ 1,492,655 |



Office of Equity, Engagement and Equal Opportunity

6400 Uptown Blvd NE, Suite 500 West

Albuquerque, NM 87110 **Leadership:** Tanya Campos **Phone:** (505) 880-3703

Website: www.aps.edu/office-of-equity-and-

engagement

Office of Equity and Engagement

The Office of Equity and Engagement encompasses the District Equity Department, Equal Opportunity Services, and the Refugee and Newcomer Supports Program. These departments provide expertise and support to district administration, teachers, other district personnel, families, and community members related to federal, state, and local requirements for nondiscrimination promoting equal opportunity and fair treatment. Overall, the Department maintains and disseminates current knowledge and understanding of relevant developments, trends, policies, and issues within matters related to Equity and Engagement in a K-12 educational setting.

District Equity Department

Equity Coordinators partner with a diverse group of local organizations to establish and/or maintain outreach, partnerships, and collaborations to unite efforts around Equity and Engagement, bring a diversity of people and voices to the table, and consolidate resources to best meet the needs of our APS community. Coordinators also work with both APS departments/schools and external partners in College and Career Readiness programs and initiatives including: (1) FAFSA completion, (2) Shadow and mentor programs, (3) Internship programs, (4) Ethnic Studies, (5) Career Fairs, (6) Student conferences and summits, (7) Educational day and extended travel opportunities. Through Equity's work in College and Career Readiness and Family Engagement, Equity Coordinators educate and support students on the value of attendance, and work with both students and families on barriers that are prohibiting students from going to class. All of Equity's programs, services, and advocacy directly tie to parent and community engagement. Equity, along with the Family, Students, and Community Supports Division, Title 1, and Associate Superintendent Dr. Madelyn Serna Mármol, lead the Family Engagement Collaborative (FEC), which is a group of 18 APS departments, school administrators, and a representative from the New Mexico PTA. Its purpose is to work together to design and implement programs and projects to help meet APS Board Policy and Procedural Directive for Family Engagement.

Office of Equity, Engagement and Equal Opportunity (Cont.)

Office of Equal Opportunity Services

The Office of Equal Opportunity Services (OEOS) is responsible for investigating complaints about Discrimination and Harassment based on Civil Rights issues.

If a student, employee, or parent/legal guardian on behalf of a student believes that he/she has been discriminated against on the basis of race, color, ethnicity, national origin, sex/gender, sexual orientation, gender identity, religion, age, or disability, he or she may file a claim with one or all the following entities:

- A complaint with the APS District through OEOS
- A federal complaint with the Equal Employment Opportunity Commission (EEOC) and/or the Office of Civil Rights (OCR)
- A complaint with the New Mexico Human Rights Division

The OEOS Office will conduct a fair, thorough, and timely investigation for any of the complaints filed with the agencies listed above. In addition, OEOS can provide informational related to rights and responsibilities.

OEOS also oversees the District's ADA compliance. APS is committed to the rights of students, parents, employees, and community members with disabilities as set forth in Section 504 of the Rehabilitation Act of 1973, the American's with Disabilities Act (ADA) and amendments (ADAAA), and the New Mexico Human Rights Act (NMHRA).

Finally, OEOS oversees Title IX compliance. Title IX is a comprehensive federal law that prohibits discrimination on the basis of sex in any federally funded education program or activity. The primary objective of Title IX is to avoid the use of federal money to support sex discrimination in education programs and to provide individual citizens effective protection against those practices. Title IX includes sexual harassment, sexual misconduct, and sexual violence. Any report of gender/sex discrimination made to an employee must be addressed in a timely manner by administration or the supervisor and reported to the Title IX Director. The Title IX Director also oversees gender support plans. All students, regardless of gender identity, are entitled to a safe and respectful school environment.

Office of Equity, Engagement and Equal Opportunity (Cont.)

Refugee and Newcomer Supports Program

The Refugee and Newcomer Supports Program coordinates and oversees district refugee and newcomer supports. The program works internally with APS schools and district departments as well as with local community organizations to build collaborative partnerships to support newcomer education.

Refugee Case Managers provide support to refugee and newcomer students, families and the schools that serve them through: (1) Family Engagement, (2) Student & Family Supports, (3) Community Outreach, and (4), School Supports. Case Managers speak various languages that are common amongst newcomers in APS. Families may contact the Case Manager who speaks their language directly.

Refugee Specialists also speak the languages of the local refugee community and provide in- classroom support to newcomer students. Specialists work alongside teachers to ensure that the material being taught is accessible. They do this by utilizing their language skills to explain complicated concepts and provide academic and social support to newcomers.

| Figure Very 2002 | Operational | (| Operational | Grants | Grants | Total | Total |
|------------------------------------|-------------|----|-------------|--------|-----------------|-------|-----------------|
| Fiscal Year 2023 | FTE | | BUDGET | FTE | BUDGET | FTE | Budget |
| Personnel | | | | | | | |
| Teacher | 2.00 | \$ | 130,000 | 0.50 | \$ 35,885 | 2.50 | \$ 165,885 |
| Educational Assistant | - | | - | 2.20 | 53,583 | 2.20 | \$ 53,583 |
| Library | - | | - | - | - | - | \$ - |
| Principal / Assistant Principal | - | | - | - | - | - | \$ - |
| Secretarial / Clerical / Technical | 2.00 | | 87,890 | - | - | 2.00 | \$ 87,890 |
| Custodian | - | | - | - | - | - | \$ - |
| Other | 10.00 | | 488,667 | 2.50 | 170,781 | 12.50 | \$ 659,448 |
| Benefits | - | | 272,311 | - | 89,114 | - | \$ 361,425 |
| Personnel Total | 14.00 | \$ | 978,868 | 5.20 | \$ 349,363 | 19.20 | \$ 1,328,231 |
| Non-Personnel | | | | | | | |
| Supplies & Materials | | \$ | 4,704 | | \$ - | | \$ 4,704 |
| Other | | | 750 | | 153,900 | | \$ 154,650 |
| Professional Development | | | 4,644 | | 1,208,200 | | \$ 1,212,844 |
| Purchased Services | | | 23,477 | | - | | \$ 23,477 |
| Textbooks | | | 250 | | - | | \$ 250 |
| Equipment/Furniture/Vehicles | | | 6,645 | | - | | \$ 6,645 |
| Computers | | | - | | - | | \$ - |
| Software | | | 2,231 | | - | | \$ 2,231 |
| Maintenance & Construction | | | - | | - | | \$ - |
| Non Personnel Total | | \$ | 42,701 | | \$ 1,362,100 | | \$ 1,404,801 |
| Grand Total | 14.00 | \$ | 1,021,569 | 5.20 | \$ 1,711,463 | 19.20 | \$ 2,733,032 |



Office Of Innovation

Executive Director: Mark Garcia 6400 Uptown Blvd NE Suite 600 East

Albuquerque, NM 87110 **Phone:** (505) 880-3753 **Website:** www.aps.edu/innovation

APS Office of Innovation and School Choice Strategic Plan Summary

<u>APS Strategic Pillars Alignment</u>: Ensuring equity and access for all students and staff, Supporting high-quality equity-driven instruction for every student, Supporting social and emotional learning, Maintaining effective and efficient operation, Engaging staff and community

<u>APS Vision:</u> All Albuquerque Public Schools Students Will Attend High-Quality Schools Responsive to Their Communities.

<u>Approach:</u> Excellent neighborhood schools with complementary innovative school and program choices.

<u>Office of Innovation & School Choice Vision:</u> developing a portfolio of innovative magnet and charter school choices to meet the needs of students and families and support Albuquerque's economic ecosystem.

Core Values:

| Empowerment | Transparency | Autonomy |
|--------------|---------------|----------------|
| Authenticity | Support | Accountability |
| Community | Collaboration | Customization |

<u>Goal 1:</u> Create, implement, and support a comprehensive portfolio strategy of choices. Geographic accessibility, K-12 pathways, choices for students based on community input

<u>Goal 2:</u> Ensure every charter and magnet school delivers an innovative, high-quality, unique learner experience that substantially contributes to the landscape of choice offerings.

NACSA and MSA Standards to guide the path toward excellence

<u>Goal 3:</u> Cultivate a culture of innovation in education both within and outside the district. **Networking innovative schools, Department partners, and Industry partnerships**



| Fiscal Year 2023 | Operational FTE | Operational BUDGET | Grants FTE | Grants BUDGET | Total FTE | Total Budget |
|---------------------------------|--------------------|-----------------------|---------------|------------------|--------------|-----------------|
| Personnel | | | | | | |
| Teacher | - | \$ - | 3.30 | \$ 220,000 | 3.30 | \$ 220,000 |
| Educational Assistant | - | - | - | - | - | \$ - |
| Library | - | - | - | - | - | \$ - |
| Principal / Assistant Principal | - | 2,000 | - | - | - | \$ 2,000 |
| Secretarial / Clerical / Techni | 1.00 | 40,109 | - | - | 1.00 | \$ 40,109 |
| Custodian | - | - | - | - | - | \$ - |
| Other | 1.00 | 124,246 | 2.20 | 192,000 | 3.20 | \$ 316,246 |
| Benefits | | 63,997 | | 157,021 | | \$ 221,018 |
| Personnel Total | 2.00 | \$ 230,352 | 5.50 | \$ 569,021 | 7.50 | \$ 799,373 |
| Non-Personnel | | | | | | |
| Supplies & Materials | | \$ 3,000 | | \$ 9,000 | | \$ 12,000 |
| Other | | 1,500 | | 3,000 | | \$ 4,500 |
| Professional Development | | 41,160 | | 90,000 | | \$ 131,160 |
| Purchased Services | | 25,603 | | 195,000 | | \$ 220,603 |
| Textbooks | | 2,315 | | 5,000 | | \$ 7,315 |
| Equipment/Furniture/Vehicles | | - | | 26,000 | | \$ 26,000 |
| Computers | | 250 | | - | | \$ 250 |
| Software | | 413 | | 4,000 | | \$ 4,413 |
| Maintenance & Construction | | - | | - | | \$ - |
| Non Personnel Total | | \$ 74,241 | | \$ 332,000 | | \$ 406,241 |
| Grand Total | 2.00 | \$ 304,593 | 5.50 | \$ 901,021 | 7.50 | \$ 1,205,614 |



Professional Development

6400 Uptown Blvd NE, Suite 500 West


Albuquerque, NM 87110 **Leadership:** Joyce Gormley

Phone: (505) 872-6867

Curriculum and Instruction Professional Development

The department of Curriculum and Instructions designs and develops instructional units in all content areas K-12; is responsible for professional development for teachers, principals, assistant principals, the Teacher Leader Facilitators, and other district personnel. C&I collaboratively is responsible for the adoption of High-Quality Instructional Material Adoption of both core content and intervention resources; coordinates curriculum boards, Career Technical Education (CTE), MLSS, and SAT. C&I collaborates with Ed-Tech to support the use of technology-based curricula and resources. C&I also represents the district in state and regional curriculum task forces and regulation reviews, is the district liaison to NCAA, supports Advance Placement (AP) exams and enrollment, and high school graduation exams; and helps with calculation reviews for high school GPA and the advocacy of equitable opportunities for each and every student.

| Fiscal Year 2023 | Grants FTE | Grants BUDGET | Capital BUDGET | Total FTE | Total Budget |
|------------------------------------|---------------|------------------|-------------------|--------------|-----------------|
| Personnel | | | | | |
| Teacher | 19.00 | \$ 2,193,850 | \$ - | 19.00 | \$ 2,193,850 |
| Principal / Assistant Principal | - | 17,500 | - | - | \$ 17,500 |
| Secretarial / Clerical / Technical | - | 13,000 | - | - | \$ 13,000 |
| Custodian | - | - | - | - | \$ - |
| Other | 1.00 | 104,002 | - | 1.00 | \$ 104,002 |
| Benefits | | 650,231 | - | | \$ 650,231 |
| Personnel Total | 20.00 | \$ 2,978,583 | \$ - | 20.00 | \$ 2,978,583 |
| Non-Personnel | | | | | |
| Supplies & Materials | | \$ 10,000 | \$ - | | \$ 10,000 |
| Other | | 355,688 | - | | \$ 355,688 |
| Professional Development | | 709,704 | - | | \$ 709,704 |
| Purchased Services | | - | - | | \$ - |
| Textbooks | | - | - | | \$ - |
| Equipment/Furniture/Vehicles | | - | 18,665 | | \$ 18,665 |
| Computers | | - | - | | \$ - |
| Software | | - | 1,937 | | \$ 1,937 |
| Maintenance & Construction | | - | - | | \$ - |
| Non Personnel Total | | \$ 1,075,392 | \$ 20,602 | | \$ 1,095,994 |
| Grand Total | 20.00 | \$ 4,053,975 | \$ 20,602 | 20.00 | \$ 4,074,577 |



Student, Family & Community Supports (SFCS)

6400 Uptown Blvd NE, Suite 340 West

Albuquerque, NM 87110

Leadership: Kristine Meurer, Executive

Director

Phone: (505) 855-9800; Fax: (505) 830-

1771

Website: www.aps.edu/student-family-

and-community-supports

Vision

Healthy Students + Engaged Families & Communities = Successful Students

Mission

The Student, Family and Community Supports Division supports the achievement of all students, in partnership with their families and communities, and assist them pursue the opportunities and services that reduce barriers to learning and promote student health and success.

Division Information

The **Student, Family, Community Supports Division** houses five departments and two support programs that work together utilizing the Coordinated School Health (CSH) approach.

Departments:

- 1) Accountability & Operations Department Mallory Geissler, Director
- 2) Coordinated School Health Department- Daphne Strader, Director
- 3) Counseling Department- Vicki Price, Senior Director
- 4) Nursing Department- Cheryl R. Brubaker, Senior Director
- 5) Student and Staff Supports Department Stephen "Larry" Fortes, Director
- 6) Student Health & Life Skills Department Allison Poccia, Senior Director

Units:

- 1) Foster Care Stephanie Browne, Foster Care Point of Contact Manager
- 2) Title IVA Sam Ornelas, Supportive Learning Manger

Working together, these six departments and two units provide support and services to the Albuquerque Public School (APS) District, serving all students.

The SFCS Division is the area in APS that is primarily responsible for providing technical assistance and implementation of the Academic Master Plan Goals 2: "College and Career Readiness" and 3 "Development of the Whole Child". In addition, the Division is instrumental in providing supports to school to accomplish the Superintendent's Big 5: 1) Whole Child, 2) College and Career Readiness, 3) Early Learning, 4) Attendance and 5) Community and Parent Engagement. In all areas, the division serves to maximize success and removes barriers to learning for APS students.

Accountability and Operations Department Summary

Vision

Healthy Students + Engaged Families & Communities = Successful Students

Mission

Provide transparency, accountability and sustainability of Student, Family and Community Supports Division budget, programs and operations.

Department Information

The Accountability & Operations Department provides fiscal management and grant compliance for 6 Departments and the Foster Care Unit within the Student, Family, and Community Supports (SFCS) Division. This department provides data support and technical assistance for all SFCS Division Staff to ensure accountability for all programs. This department also oversees the overall Operations of the Division. Additional units under the Accountability & Operations department are Medicaid School Based Services, Medicaid Enrollment, and Data Management.

The Accountability and Operations Department provides oversight, management and accountability for the SFCS Division, including Operational, Medicaid, Federal, State and City grants as well as Foundation accounts. The goal is to maximize SFCS Division's resources and ensure proper use of funds, supported by good documentation and timely billing and reporting.

The department oversees the intergovermental agreement between APS and the State Human Services Department that allows the district to bill Medicaid for certain health-related services provided in the school setting for (4,000 to 5,000) Medicaid eligible students in Special Ed that have an IEP, using documentation from approximately 500 related service providers and school nurses. Reimbursement funds provide support/expansion of health and health-related services for all APS students and their families. These funds are primarily utilized for staff including: school nurses, substance abuse counselors, family engagement, attendance, wellness, and MSBS staff. Funds are also used to provide school-based mental health services using therapists from the community, as well as to purchase supplies and equipment for school health offices.

The department provides health care enrollment for APS students and families in order to strengthen community schools and improve access to healthcare for children in New Mexico. This initiative seeks to increase the sustainability of school-based health

services for students by increasing the numbers of eligible students enrolled in Medicaid and enabling providers to maximize Medicaid billing.

In addition, the Accountability and Operations Department's Data Management Unit provides technical assistance, data management, and analytical support for all SFCS Data Management assists the SFCS Division with management and Divsion staff. evaluation of Division-based programs, services, and operations conducted throughout the District.

Coordinated School Health Department Summary

Vision

Healthy Students + Engaged Families & Communities = Successful Students Mission

Connecting students, schools, families and communities to opportunities and services that reduce barriers to learning and promote student success.

Department Information

The Coordinated School Health (CSH) Department (within the Student Family and Community Supports (SFCS) Division) makes connections happen through coordination and targeted alignment of the work of the four *Units* in the department:

Attendance Promotion/Truancy Prevention, Community Schools, Family Engagement, and Volunteer Programs/Special Projects.

The CSH Department's work focuses on capacity building through direct supports to students and families, as well as best practice and systems building supports to schools. These efforts are coordinated and targeted to facilitate access to resources and supports, as well as the highest positive impact for all APS students.

Our Direct Supports provide resources and supports directly to students and their families in order to support whole child development. Examples include providing clothing and school supplies to students; video learning sessions for families on how to support their child's education; and assessment, goal setting and resource linkages to families whose children are struggling with attendance.

Our Supports to Schools provide research and best practice driven tools, information (research, data, etc.), strategies, partnership development, coaching and professional development. Examples include training, planning opportunities and technical assistance around attendance, family engagement, student wellness, volunteer programs, and community schools; assistance with navigating and meeting related district procedural directives and systems; and supports regarding identification and management of community partnerships and student service-learning opportunities.

Our goal is to assist schools in their efforts to ensure that all their students are: Healthy, Safe, Engaged, Supported and Challenged, by supporting and facilitating a whole child, whole school, whole community approach. This goal specifically complements and

facilitates the district's Academic Master Plan goal of supporting whole child development.

The department manages and leverages over twenty different funding streams, many of which have specific deliverables and outcomes targeted towards influencing the areas listed above. Each of the department's units (and the many programs and initiatives therein) have specific outcomes that are measured and tracked through various evaluation processes. The CSH Department also works closely with community partners and initiatives to ensure that both district and community investments and supports work together to benefit the students of APS.

Counseling Department Summary

SFCS Vision

Healthy Students + Engaged Families & Communities = Successful Students
Department Vision:

We believe highly effective counselors improve student success and wellness.

Mission

The Counseling Department's mission is to provide a comprehensive data-driven counseling programs in each school, addressing the academic, college and career, and personal/social developmental needs of all students. School counselors are professional school advocates who develop school counseling programs that ensure equitable access for all students to help them achieve their fullest potential with the capacity to overcome real-world challenges.

Department Information

The counseling department includes 225 school counselors in the district, the School Climate Program, the District Stress Management and Recovery Team (DSMaRT or Crisis Team), and training and support for 91 Behavior Redirectors.

For the school counseling programs, the goal of the Counseling Department is to design and deliver a comprehensive school counseling program that promotes student achievement and well-being; and is based on programs that focus on student outcomes and equitable access to a rigorous education for all students. The department incorporates leadership, advocacy, collaboration, and systemic change to build a framework for the APS school counseling programs that align with the American School Counseling Association National Model (ASCA). A well-rounded, inclusive counseling program benefits student, families, teachers, administrators, and the Board of Education by addressing and responding to the needs of the school community.

The school counseling program is an integral part of the district's academic master plan (AMP) and educational goals. It is comprehensive in scope, preventative in design, and developmental in nature. The department's work within the AMP, specifically "Development of the Whole Child" and "College and Career Readiness" serves to maximize success and removes barriers to learning for each student. Counseling programs impact student achievement, attendance, and behavior by providing targeted interventions, group and individual supports, presenting classroom curriculum, improving the school climate, and college and career readiness activities for grades K-12.

Counselors collect data and use reports to identify achievement gaps and measure program effectiveness to ensure they are making a difference with students. Data helps to demonstrate the effectiveness of the school counseling program. The Counseling Department works closely with the school community to identify the needs of the students, families, and staff at our schools. The department identifies and recognizes prevailing barriers causing students to struggle and align our counselling efforts to meet those needs.

Every year school counselors evaluate their program goals and school data information to improve and modify their program framework. They review program progress and impact. Building this information into setting goals for the next year. Using this skillset supports the overarching objective of offering effective, purposeful, and intentional counseling programs in our schools.

The School Climate Program provides technical assistance and training for district school climate programs, including, but not limited to district-wide: social and emotional learning, restorative practices, bullying prevention and behavior redirection. They promote the use of best practices and evidence-based strategies for school climate programs and work with schools wanting to improve their school climate. The School Climate Director collaborates with internal and external stakeholders to assess, address, and develop policy and strategic direction of a positive school climate including, but not limited to prevention/intervention programs, services and supports. The School Climate Director oversees the Behavior Redirector program, suicide prevention, and crisis team response.

Nursing Department Summary

Vision

Healthy Students + Engaged Families & Communities = Successful Students
Mission

APS Nurses uniquely enhance the educational process by utilizing a standards/evidence-based practice to help students achieve academic excellence and promote a quality, safe learning and working environment for APS students.

Department Information

The Nursing Department:

- Monitors and facilitates student immunization compliance with NM State Immunization laws to decrease the chance of vaccine preventable disease outbreaks.
- Performs routine health screenings as mandated and recommended by NM DOH. Referrals are made for further evaluation and treatment.
- Performs initial and reevaluation health screening for students needing evaluation or continuing services from Special Education.
- Prepares PED annual School Health Services Report for APS and its authorized charter schools.
- Assesses acute illness and injury, making referrals when appropriate.
- Manages chronic illness in students by following medical provider's orders which can include administering medications, performing procedures and coordinating health care throughout the students' academic day. This care allows students to access educational services.
- Trains unlicensed staff to administer emergency medications, provide routine medications and treatments so students can safely access their education.
- Provides ongoing supervision and monitoring of trained unlicensed staff's delivery of health care to students.
- Provides PED required training of Health Assistants.
- Provides students and families with health resources to meet their medical needs.
- Monitors for signs of communicable disease outbreaks and reports them to the NM DOH.
- Works with the NM DOH during outbreaks of reportable and communicable diseases in the community.
- Monitors schools for safe practices and promotes healthy school environments for students, staff and families.
- Provides students and families with health resources to meet their medical needs.
- Provides a safe haven for students to go when they need support for emotional, physical or behavioral support and referral.

The Nursing Department has 6 major programs: (1). Open Airways for Schools Program (OAS), (2) Cordinating care and referrals to School Based Health Centers, (3). Dental

Program, (4) PED Authorized training of Health Assistants (5) Automatic External Defibrillators (AED) monitoring. (6) Starting in 2019 Behavioral Health student Supports via a Behavioral Health Resources Nurse.

Student Health & Life Skills Department Summary

SFCS Vision:

Healthy Students + Engaged Families & Communities = Successful Students

Department Mission:

Student Health & Life Skills is committed to the promotion of safe and supportive environments where students acquire fundamental health knowledge and skills, develop healthy life-long behaviors, learn to connect with health services and obtain skills to avoid lifestyle illnesses.

Department Information:

Student Health & Life Skills is a department created with funds awarded to Albuquerque Public Schools through a cooperative agreement with the Center for Disease Control and Prevention (CDC) through the Division of Adolescent and School Health (DASH). According to the CDC, research shows that school health programs reduce the prevalence of health risk behaviors among young people and have a positive effect on academic performance.

Student Health & Life Skills works to promote the health and well-being of adolescents by enabling them to become healthy and productive adults. Utilizing the Whole School, Whole Community, Whole Child (WSCC) model, Student Health & Life Skills works to promote health education, connect students with youth friendly health services, support parent/family engagement, invest in surveillance and epidemiology, and create safe and supportive environments for students. Student Health & Life Skills also works to enhance protective factors for adolescents to avoid participation in numerous risk behaviors that could place youth at risk for adverse health and educational outcomes.

Health Education: APS recognizes the relationship between the health and well-being of students and their overall academic success. APS works to ensure that all individuals providing health education are licensed teachers with an endorsement in health education. APS health teachers utilize the New Mexico health education standards and performance benchmark measures to ensure students are being adequately prepared with skill-based lessons to make decisions with potential life-long consequences. The cooperative agreement with CDC-DASH allows APS the ability to provide annual professional development to all district health teachers, supplemental educational supplies, and technical assistance to individual teachers.

Health Services: Student Health & Life Skills works in collaboration with national and community partners to enhance student knowledge of and skills regarding access to health services provided to them either through their school based health centers or through other local community partners.

Safe and Supportive Environments: Bullying, violence, and discrimination increase health risks for all but specifically students of the Lesbian, Gay, Bisexual, Transgender, Questioning (LGBTQ) community who experience a higher risk and related negative mental and physical health outcomes. APS recognizes these disparities and through the Student Health & Life Skills department works with all district middle and high schools to implement the APS Safe Zone program. APS Safe Zones follow the national Gay, Lesbian, and Straight Educational Network (GLSEN) Safe Space Kit program, which aims to educate school staff on the importance of inclusivity in a safe and non-judgmental environment.

Parent/Family Engagement: Parent engagement in schools is a responsibility that Student Health & Life skills supports by providing health education teachers and other school personnel opportunities and assistance to engage parents and families in meaningful ways. The relationship between teachers, staff, students, and parents/families assists with the reinforcement that students' health and learning are connected in multiple environments, their home, their school, out of school programs, and their community. Engaged families and communities are proven to be promising protective factors which lead to higher academic success and improved social skills.

Surveillance: Student Health & Life Skills is committed to collect pertinent data that will potentially drive the action taken in schools to promote the success of each school as well as inform areas that may need more attention. Health teachers in APS utilize data collected through the New Mexico Youth Risk and Resiliency Survey (YRRS) to inform their schools' health education needs.



<u>Student, Family & Community Supports</u> (SFCS)

6400 Uptown Blvd NE, Suite 340 West Albuquerque, NM 87110 **Leadership:** Kristine Meurer **Phone:** (505) 855-5276

| Fiscal Year 2023 | Operational FTE | | Operational BUDGET | Grants FTE | | Grants BUDGET | Total FTE | | Total Budget |
|---------------------------------|--------------------|----|-----------------------|---------------|----|------------------|--------------|----|-----------------|
| Personnel | | | BODGET | | | BODOLI | - ' ' - | | Duaget |
| | | σ | | 2.20 | φ | 424 270 | 2 20 | φ. | 404.070 |
| Teacher | - | \$ | - | 3.20 | \$ | 421,379 | 3.20 | \$ | 421,379 |
| Educational Assistant | - | | - | 2.00 | | 1,493,900 | 2.00 | \$ | 1,493,900 |
| Library | - | | - | - | | - | - | \$ | - |
| Principal / Assistant Principa | - | | - | - | | - | - | \$ | - |
| Secretarial / Clerical / Techni | 6.00 | | 253,348 | 13.00 | | 495,673 | 19.00 | \$ | 749,021 |
| Other | 25.00 | | 1,717,983 | 58.85 | | 4,322,830 | 83.85 | \$ | 6,040,813 |
| Benefits | | | 761,669 | | | 3,294,552 | | \$ | 4,056,221 |
| Personnel Total | 31.00 | \$ | 2,733,000 | 77.05 | \$ | 10,028,334 | 108.05 | \$ | 12,761,334 |
| Non-Personnel | | | | | | | | | |
| Supplies & Materials | | \$ | - | | \$ | 199,528 | | \$ | 199,528 |
| Other | | | 100,000 | | | 32,259 | | \$ | 132,259 |
| Professional Development | | | - | | | 146,681 | | \$ | 146,681 |
| Purchased Services | | | 40,718 | | | 18,678,985 | | \$ | 18,719,703 |
| Equipment/Furniture/Vehicles | 3 | | - | | | 17,157 | | \$ | 17,157 |
| Computers | | | - | | | 10,000 | | \$ | 10,000 |
| Software | | | - | | | 28,500 | | \$ | 28,500 |
| Non Personnel Total | | \$ | 140,718 | | \$ | 19,113,110 | | \$ | 19,253,828 |
| Grand Total | 31.00 | \$ | 2,873,718 | 77.05 | \$ | 29,141,444 | 108.05 | \$ | 32,015,162 |

School Site-Budgeted

The following budget amounts for specific job classes are included within Operational School Budgets for this departmental program

COUNSELING SERVICES

| | Operational | Operational | Grants | Grants | Total | Total |
|----------------------|-------------|---------------|--------|--------|----------|---------------|
| Fiscal Year 2023 | FTE | BUDGET | FTE | BUDGET | FTE | Budget |
| Personnel | | | | | | |
| Other | 209.83 | \$ 14,056,194 | - | \$ | - 209.83 | \$ 14,056,194 |
| Benefits | - | 5,417,555 | - | | | \$ 5,417,555 |
| Personnel Total | 209.83 | \$ 19,473,749 | - | \$ | - 209.83 | \$ 19,473,749 |
| Non-Personnel | | | | | | |
| Supplies & Materials | | \$ - | | \$ | - | \$ - |
| Non Personnel Total | | \$ - | | \$ | - | \$ - |
| Grand Total | 209.83 | \$ 19,473,749 | - | \$ | 209.83 | \$ 19,473,749 |

NURSING SERVICES

| | Operational | Operational | Grants | Grants | Total | Total |
|----------------------|-------------|-----------------|--------|---------|-------|-----------------|
| Fiscal Year 2023 | FTE | BUDGET | FTE | BUDGET | FTE | Budget |
| Personnel | | | | | | |
| Other | 59.75 | \$ 3,682,534 | - | \$ - | 59.75 | \$ 3,682,534 |
| Benefits | - | 1,419,311 | - | - | - | \$ 1,419,311 |
| Personnel Total | 59.75 | \$ 5,101,845 | - | \$ - | 59.75 | \$ 5,101,845 |
| Non-Personnel | | | | | | |
| Supplies & Materials | | \$ - | | \$ - | | \$ - |
| Non Personnel Total | | \$ - | | \$ - | | \$ - |
| Grand Total | 59.75 | \$ 5,101,845 | - | \$ - | 59.75 | \$ 5,101,845 |

HEALTH EA'S

| | Operational | Operational | Grants | Grants | Total | Total |
|----------------------|-------------|-----------------|--------|---------|--------|-----------------|
| Fiscal Year 2023 | FTE | BUDGET | FTE | BUDGET | FTE | Budget |
| Personnel | | | | | | |
| Other | 134.50 | \$ 2,627,526 | - | \$ - | 134.50 | \$ 2,627,526 |
| Benefits | - | 1,012,618 | - | - | - | \$ 1,012,618 |
| Personnel Total | 134.50 | \$ 3,640,144 | - | \$ - | 134.50 | \$ 3,640,144 |
| Non-Personnel | | | | | | |
| Supplies & Materials | | \$ - | | \$ - | | \$ - |
| Non Personnel Total | | \$ - | | \$ - | | \$ - |
| Grand Total | 134.50 | \$ 3,640,144 | - | \$ - | 134.50 | \$ 3,640,144 |



Special Education

6400 Uptown Blvd NE, Suite 200 West

Albuquerque, NM 87110

Leadership: Bonnie Anderson

Phone: (505) 855-9900

Website: www.aps.edu/special-education

Mission Statement

The Special Education Department empowers students, families and staff through leadership, guidance, and support for all students from ages three to 21 in a safe and inclusive setting. Our mission is to provide specialized instruction to develop essential skills and knowledge in preparation for life, and success in college and career

The Special Education Department is committed to the following beliefs:

- Effective general education is the key to improving special education
- Collaboration among educators leads to improved student achievement
- Each student has the right to a challenging, rewarding and inclusive education
- All students can learn and it is our responsibility to ensure that they do

| Fiscal Year 2023 | Operational FTE | Operational BUDGET | Grants FTE | Grants BUDGET | Total FTE | Total Budget |
|------------------------------------|--------------------|-----------------------|---------------|------------------|--------------|------------------|
| Personnel | | DODGET | | DODGET | | Budget |
| | 62.60 | Ф 2 G22 444 | 60.75 | \$ 4.680.793 | 122.25 | \$ 0 244 224 |
| Teacher | 63.60 | \$ 3,633,441 | 68.75 | + ,, | 132.35 | 8,314,234 |
| Educational Assistant | 33.00 | 523,479 | 1.00 | 24,509 | 34.00 | \$ 547,988 |
| Library | - | - | - | - | | \$ - |
| Principal / Assistant Principal | - | - | 24.50 | 2,384,832 | 24.50 | \$ 2,384,832 |
| Secretarial / Clerical / Technical | 0.20 | 9,365 | 25.80 | 886,785 | 26.00 | \$ 896,150 |
| Custodian | 2.00 | 58,759 | - | 4,716 | 2.00 | \$ 63,475 |
| Other | 410.35 | 27,519,005 | 77.51 | 5,830,775 | 487.86 | \$ 33,349,780 |
| Benefits | | 12,389,495 | | 4,986,770 | | \$ 17,376,265 |
| Personnel Total | 509.15 | \$44,133,544 | 197.56 | \$18,799,180 | 706.71 | \$ 62,932,724 |
| Non-Personnel | | | | | | |
| Supplies & Materials | | \$ 62,859 | | \$ 1,425,646 | | \$ 1,488,505 |
| Other | | 284,061 | | 255,004 | | \$ 539,065 |
| Professional Development | | 7,850 | | 121,600 | | \$ 129,450 |
| Purchased Services | | 10,485,804 | | 1,169,244 | | \$ 11,655,048 |
| Textbooks | | - | | - | | \$ - |
| Equipment/Furniture/Vehicles | | 6,757 | | 50,000 | | \$ 56,757 |
| Computers | | - | | 10,000 | | \$ 10,000 |
| Software | | 27,936 | | 624,879 | | \$ 652,815 |
| Maintenance & Construction | | - | | - | | \$ - |
| Non Personnel Total | | \$10,875,267 | | \$ 3,656,373 | | \$ 14,531,640 |
| Grand Total | 509.15 | \$55,008,811 | 197.56 | \$ 22,455,553 | 706.71 | \$ 77,464,364 |



Strategic Analysis and Program Research (SAPR)

6400 Uptown Blvd NE, Suite 600 East

Albuquerque, NM 87110

Leadership: Richard Bowman, Ph.D.

Phone: (505) 880-6807 **Website:** <u>www.aps.edu/sapr</u>

Vision

The Strategic Analysis & Program Research Department (SAPR) provides all district stakeholders with access to actionable information about their public schools. Using technology and a transparent approach, SAPR works toward a reality where parents, students, community leaders and educators focus their resources around common goals.

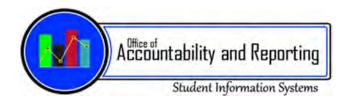
Mission

The Strategic Analysis & Program Research Department (SAPR) provides the APS community with timely, accurate and actionable information. Work performed by the department includes strategic data analysis, program evaluation and research, public and internal visualizations, review of all external and internal applications to conduct research in APS, database design, and technical support.

Department Information

SAPR's team of researchers, analysts, and programmers use the latest research methodologies, statistical techniques and visualization technologies to provide the APS community with actionable information. SAPR directly supports district leadership, school administrators, teachers, and community members with public and internal data visualizations, real-time school and student-level data, research briefs and reports, program evaluations, and public presentations. SAPR is also home to Title I and the Restorative Practices data analysis teams.

| Residialive Placifices data | Operational | perational | Grants | Grants | Total | Total |
|------------------------------------|-------------|-----------------|--------|------------|-------|-----------------|
| Fiscal Year 2023 | FTE | BUDGET | FTE | BUDGET | FTE | Budget |
| Personnel | | | | | | |
| Teacher | - | \$ - | - | \$ - | - | \$ - |
| Principal / Assistant Principal | - | - | - | - | - | \$ - |
| Secretarial / Clerical / Technical | 1.00 | 31,866 | 1.00 | 34,421 | 2.00 | \$ 66,287 |
| Custodian | - | - | - | - | - | \$ - |
| Other | 10.00 | 664,438 | 1.00 | 70,766 | 11.00 | \$ 735,204 |
| Benefits | | 268,371 | - | 33,203 | | \$ 301,574 |
| Personnel Total | 11.00 | \$ 964,675 | 2.00 | \$ 138,390 | 13.00 | \$ 1,103,065 |
| Non-Personnel | | | | | | |
| Supplies & Materials | | \$ 2,999 | | \$ - | | \$ 2,999 |
| Professional Development | | 9,400 | | - | | \$ 9,400 |
| Purchased Services | | 16,360 | | - | | \$ 16,360 |
| Equipment/Furniture/Vehicles | | 2,999 | | - | | \$ 2,999 |
| Computers | | - | | - | | \$ - |
| Software | | 92,400 | | - | | \$ 92,400 |
| Non Personnel Total | | \$ 124,158 | | \$ - | | \$ 124,158 |
| Grand Total | 11.00 | \$ 1,088,833 | 2.00 | \$ 138,390 | 13.00 | \$ 1,227,223 |



Student Information Systems

6400 Uptown Blvd NE, Suite 400 East

Albuquerque, NM 87110

Leadership: Richard Bowman, PhD

Phone: (505) 872-6847

Website:

www.aps.edu/student-information-systems-sis

Vision

Student Information Systems (SIS) provides for the safe and accurate collection and maintenance of student data and creates meaningful information to aid the district in making informed decisions and drive instruction for the benefit of all students.

Mission

Student Information Systems (SIS) works to ensure the collection, management, storage, and accessibility of student information to key stakeholders for informed decision making while maintaining strict standards of confidentiality.

Department Information

The Student Information Systems Department (SIS) is responsible for collecting, maintaining and reporting student information. SIS is responsible for the Synergy Student Information System, supporting schools and district departments with Synergy processes, and the complete and accurate submission of state reporting data.

| Figure Vega 2022 | Operational | Operational | | Grants | Total | Total |
|------------------------------------|-------------|-----------------|----|--------|-------|-----------------|
| Fiscal Year 2023 | FTE | BUDGET | В | BUDGET | FTE | Budget |
| Personnel | | | | | | |
| Principal / Assistant Principal | - | \$ - | \$ | - | - | \$ - |
| Secretarial / Clerical / Technical | 7.00 | 323,295 | | - | 7.00 | \$ 323,295 |
| Other | 17.00 | 1,102,677 | | - | 17.00 | \$ 1,102,677 |
| Benefits | | 549,601 | | - | | \$ 549,601 |
| Personnel Total | 24.00 | \$ 1,975,573 | \$ | - | 24.00 | \$ 1,975,573 |
| Non-Personnel | | | | | | |
| Supplies & Materials | | \$ 3,426 | \$ | - | | \$ 3,426 |
| Other | | - | | - | | \$ - |
| Professional Development | | 11,406 | | - | | \$ 11,406 |
| Purchased Services | | 238,000 | | - | | \$ 238,000 |
| Textbooks | | - | | - | | \$ - |
| Equipment/Furniture/Vehicles | | 5,831 | | - | | \$ 5,831 |
| Computers | | - | | - | | \$ - |
| Software | | 322,740 | | - | | \$ 322,740 |
| Non Personnel Total | | \$ 581,403 | \$ | - | | \$ 581,403 |
| Grand Total | 24.00 | \$ 2,556,976 | \$ | - | 24.00 | \$ 2,556,976 |



<u>Student, Parent & Employee</u> Service Center

6400 Uptown Blvd NE, Suite 100 West

Albuquerque, NM 87110 **Leadership:** Teise Reiser **Phone:** (505) 855-9040 **Fax:** (505) 855-9051

Website: www.aps.edu/service-center

Vision

Answer questions, help handle student, parent, and family concerns, facilitate resolution of conflicts between: students or families, schools, or district departments. Through the Transfer Office, we assist families interested in home school, or families interested in returning to the district from home school.in requesting transfers outside of their home neighborhood

Mission

Provide exceptional customer service through directing phone calls, facilitate resolution of conflicts, assist families with a variety of areas to enhance their experiences within Albuquerque Public Schools. Disciplinary hearings are held for students who have violated district policies.

Department Information

STUDENT SERVICE CENTER

The Student, Parent, Employee Service Center is the customer service department for APS. The Service Center is available to answer questions, help handle family and school concerns, and facilitate resolution of conflicts between students or families and schools or district departments.

- Answer questions
- Assist with student, parent, family, school and employee concerns
- Facilitate resolution of conflicts between students, families, schools or district departments
- Transfers
- Policies and Procedural Directives information
- APS Student Handbook
- Home School Support
- Under-age GED/HST
- Foreign Exchange Students
- Kindergarten Waivers
- Enrollment Requirements
- Review Custody documents

Student, Parent & Employee Service Center (Cont.)

HEARING OFFICE

The Hearing Office ensures compliance with District disciplinary policies described in District Policies and Procedures and in the Code of Conduct section of the APS Handbook for Student Success, Hearing Officers, conduct student disciplinary hearings for students considered for long-term suspensions or expulsions.

TRANSFER OFFICE

Families seeking to have their student attend a school other than the school designated by the attendance area they live in can apply for a transfer. Transfers are approved on a space available basis throughout the school year.

WHISTLEBLOWER SERVICES

APS employees and the public can anonymously report misuse of district resources through the district's whistleblower hotline. Ethical Advocate at aps.ethicaladvocate.com or 877-848-2770.

Concerns that can be reported through the whistleblower hotline include:

- Conflict of interest
- Questionable accounting or auditing practices
- Fraud
- Theft
- Embezzlement
- Improper use of district resources
- Safety issues
- Falsification of records or documentation
- Substance abuse
- Vandalism
- Violation of state law, district policies or procedures.

CUSTODIAN OF RECORDS

The Custodian of Records Office manages and processes records requests for Albuquerque Public Schools. Public records requests are made online, primarily through the NextReguest system at https://aps.nextreguest.com/.



Student, Parent & Employee Service Center

6400 Uptown Blvd NE, Suite 100 West

Albuquerque, NM 87110 **Leadership:** Teise Reiser **Phone:** (505) 855-9040 **Fax:** (505) 855-9051

Website: www.aps.edu/service-center

| Figure Very 2002 | Operational | Operational | Grants | Grants | Total | Total |
|------------------------------------|-------------|-------------|--------|-----------|-------|------------|
| Fiscal Year 2023 | FTE | BUDGET | FTE | BUDGET | FTE | Budget |
| Personnel | | | | | | |
| Educational Assistant | - | - | 0.34 | 10,623 | 0.34 | \$ 10,623 |
| Principal / Assistant Principal | - | - | - | - | - | \$ - |
| Secretarial / Clerical / Technical | 4.00 | 132,673 | - | - | 4.00 | \$ 132,673 |
| Custodian | - | - | - | - | - | \$ - |
| Other | 6.44 | 440,123 | - | - | 6.44 | \$ 440,123 |
| Benefits | | 220,767 | | 3,040 | | \$ 223,807 |
| Personnel Total | 10.44 | \$ 793,563 | 0.34 | \$ 13,663 | 10.78 | \$ 807,226 |
| Non-Personnel | | | | | | |
| Supplies & Materials | | \$ 1,624 | | \$ - | | \$ 1,624 |
| Other | | - | | - | | \$ - |
| Professional Development | | - | | - | | \$ - |
| Purchased Services | | 28,337 | | - | | \$ 28,337 |
| Textbooks | | - | | - | | \$ - |
| Equipment/Furniture/Vehicles | | - | | - | | \$ - |
| Computers | | - | | - | | \$ - |
| Software | | - | | 13,125 | | \$ 13,125 |
| Maintenance & Construction | | - | | - | | \$ - |
| Non Personnel Total | | \$ 29,961 | | \$ 13,125 | | \$ 43,086 |
| Grand Total | 10.44 | \$ 823,524 | 0.34 | \$ 26,788 | 10.78 | \$ 850,312 |



Summer Learning Programs

High School Instructional Manager:

Karen Webb

Elementary Instructional Manager:

Carla Cano

6400 Uptown Blvd NE

Suite 602 West

Albuquerque, NM 87110 Phone: HS (505) 855-9899;

ES (505) 855-9875 Fax: (505) 855-9877

Vision

Offer academically challenging summer learning opportunities for Elementary and High School students.

Mission

Provide summer learning opportunities that are aimed to meet the academic needs of students at the elementary and high school levels. This office provides students with an elementary Summer Learning Adventure. K-5+ and high school credit recovery. The high school credit recovery program assists students with getting back on track with Graduation requirements. Incoming freshmen may advance and take up to 1.0 credit of PE during the summer.

Department Information

APS Secondary Summer Learning provides high school students with annual opportunity to earn up to two (2) credits in order to get back on track with their graduation requirements. Students can take up to four (4) standards-based core content courses, safe and familiar highly qualified instructors in a environment. Incoming freshman may earn PE credit. These courses are open to APS and non-APS students in grades 9 through 12 as well as APS Charter School, Private, and Parochial students.

At the elementary level we offer a 15-day hands-on, science-based summer camp opportunities. Students will explore New Mexico plants, animals, habitats, aquatics and geology in NM WILD! All sessions are project-based learning and hands-on science events. K5+ is a 25-day summer program for students at high-need schools that emphasize literacy, math, art, music, science literacy and social skills. This elementary Jump Start program is at PED K5 Plus Grant selected sites.



<u>Summer Learning Programs</u> **High School Instructional Manager:** Karen Webb Elementary Instructional Manager: Carla Cano

6400 Uptown Blvd NE

Suite 600 West

Albuquerque, NM 87110

Phone: HS (505) 855-9899; ES (505) 855-9875

Fax: (505) 855-9877

| Fiscal Year 2023 | Operational | Operational | Grants | Total | Total |
|------------------------------------|-------------|-------------|--------------|-------|--------------|
| FISCAL TEAL 2023 | FTE | BUDGET | BUDGET | FTE | Budget |
| Personnel | | | | | |
| Teacher | - | \$ 20,000 | \$ 1,418,684 | - | \$ 1,438,684 |
| Educational Assistant | - | - | 102,374 | - | \$ 102,374 |
| Library | - | - | 111,570 | - | \$ 111,570 |
| Principal / Assistant Principal | - | - | 91,013 | - | \$ 91,013 |
| Secretarial / Clerical / Technical | 2.00 | 79,080 | 102,374 | 2.00 | \$ 181,454 |
| Custodian | - | 35,000 | - | - | \$ 35,000 |
| Other | 2.00 | 197,211 | 325,016 | 2.00 | \$ 522,227 |
| Benefits | | 115,866 | 208,981 | | \$ 324,847 |
| Personnel Total | 4.00 | \$ 447,157 | \$ 2,360,012 | 4.00 | \$ 2,807,169 |
| Non-Personnel | | | | | |
| Supplies & Materials | | \$ 10,854 | \$ 394,891 | | \$ 405,745 |
| Other | | - | 1,221,519 | | \$ 1,221,519 |
| Professional Development | | - | - | | \$ - |
| Purchased Services | | 12,565 | - | | \$ 12,565 |
| Textbooks | | - | - | | \$ - |
| Equipment/Furniture/Vehicles | | 2,000 | - | | \$ 2,000 |
| Computers | | - | - | | \$ - |
| Software | | - | - | | \$ - |
| Maintenance & Construction | | - | - | | \$ - |
| Non Personnel Total | | \$ 25,419 | \$ 1,616,410 | | \$ 1,641,829 |
| Grand Total | 4.00 | \$ 472,576 | \$ 3,976,422 | 4.00 | \$ 4,448,998 |

Operations Support



APS Foundation

6400 Uptown Blvd NE, Suite 630 E Albuquerque, NM 87110 Leadership: Shannon Barnhill

Phone: (505) 878-6165

Vision

Through inspired philanthropy and community support, the APS Education Foundation seeks to make a real difference in the lives of students and teachers of APS.

Mission

The APS Education Foundation is a 501 (c)(3) non-profit organization established for promoting private support of the district and its students. In partnership with Albuquerque Public Schools, the Foundation promotes and garners financial and in-kind resources to provide students with the opportunity to succeed. Mobilize resources and develop community partnerships to support excellence in APS. In 2015-16, the Foundation granted \$496,000 to more than 100 different projects, ranging from small grants to \$50,000 block grants to promote school wide literacy projects. In 2016, the Foundation was recognized for the second consecutive year as one of the top 15 K-12 educational foundations in the country, regardless of the size of district.

Department Information

Toward our goal of academic success, the Foundation has created a variety of initiatives that will supplement key programs in need of your help. Among them: Fine Arts, Literacy and Science / Technology / Engineering / Math. The most public of these efforts is our Horizon Campaign, a fundraising effort that we will use to help schools, classrooms and programs. Think of Horizon as a wheel with many spokes. Within our granting programs is help for clubs and activities, middle schools, and large needs from individual schools. To learn more about where our help goes, click on the **Grants** section of our navigation bar. In addition, we create events that include our students.

In 2017, the Foundation is creating the first **Gold Bar Gala**, a community-wide recognition event that will honor Hall-of-Honor worthy educators and support personnel; Selfless Seniors, students who've done amazing works of kindness in their families, schools and communities; Best in Class, a recognition of top educators who've done amazing things with Foundation-granted funds. The Foundation also is transitioning support for the Fine Arts to an event known as A in the Spring! And if that weren't enough, we help raise money for the APS Community Clothing Bank, which helps get needed garments to children of limited means.

Goals and Objectives

The long-range goal of the department is to raise \$500,000 a year in unrestricted cash donations for the purposes of supporting competitive grant programs in the district. The Foundation has a variety of revenue sources, but reaching this level of income would create more impact for the district and classrooms in addition to giving the Foundation more flexibility in giving large grants to key district needs. As the final Academic Master Plan has not been released and has gone back and forth, it is premature to answer this question directly. However, the Foundation's giving goals dovetail with the known elements of the plan in that we devote the largest hunk of our time and funding to: Literacy (particularly at the elementary level), Student Engagement and Career and College Readiness. It should be worth noting that the Foundation was the first entity to devote funding to attendance/truancy issues, long before other entities, including the district, became involved. We simply draw a straight line from the grants we fund to the needs they serve. Each year, the Foundation board meets to determine success in meeting goals and is constantly self-evaluating how to adjust to be more effective. We do that through a community board of 26, including the Superintendent, president of the Board of Education, Executive Director of Communications and president of the Albuquerque Teachers Federation (all are ex-officio, but all have direct input). This board includes community and business leaders and has three current APS students, who are voting members and are critical in funding decisions.

The APS Education Foundation is a 501 (c)(3) non-profit organization established for promoting private support of the district and its students. In partnership with Albuquerque Public Schools, we promote and garner financial and in-kind resources to provide students with the opportunity to succeed. We also mobilize resources and develop community partnerships to support excellence in APS.

| Fiscal Year 2023 | Operational | perational | Grants | Capital | Total | Total |
|------------------------------|-------------|---------------|--------|---------|-------|---------------|
| | FTE | BUDGET | BUDGET | BUDGET | FTE | Budget |
| Personnel | | | | | | |
| Teacher | - | \$ - | - | - | - | \$ - |
| Educational Assistant | - | - | - | - | - | - |
| Library | - | - | - | - | - | - |
| Principal / Assistant Princ | - | - | - | - | - | - |
| Secretarial / Clerical / Tec | - | - | - | - | - | - |
| Custodian | - | - | - | - | - | - |
| Other | 3.85 | 302,320 | - | - | 3.85 | \$ 302,320 |
| Benefits | | 116,521 | - | - | | \$ 116,521 |
| Personnel Total | 3.85 | \$ 418,841 | \$0 | \$0 | 3.85 | \$ 418,841 |
| Non-Personnel | | | | | | |
| Supplies & Materials | | \$ 1,250 | - | - | | \$ 1,250 |
| Other | | 20,729 | - | - | | \$ 20,729 |
| Professional Development | | - | - | - | | \$ - |
| Purchased Services | | 29,560 | - | - | | \$ 29,560 |
| Computers | | - | - | - | | \$ - |
| Software | | 7,533 | - | - | | \$ 7,533 |
| Maintenance & Construction | on | - | - | - | | \$ - |
| Non Personnel Total | | \$ 59,072 | - | | | \$ 59,072 |
| Grand Total | 3.85 | \$ 477,913 | - | - | 3.85 | \$ 477,913 |

APS Police



Chief of Police: Steve Gallegos **Deputy Chief:** Carla Gandara

6400 Uptown Blvd NE Suite 110 East

Albuquerque, NM 87110 **Phone:** (505) 243-7712 Fax: (505) 830-0110

Website: www.aps.edu/police

Vision

The Albuquerque Public Schools Police Department exists for the purpose of providing police and security services to the public schools

Mission

The primary mission of the APS Police Department is to create and maintain a safe and secure educational climate for all students and staff members. This will be accomplished through the protection of life and property; the resolution of conflict and pro-actively reducing the opportunities for the commission of crimes on all APS property.

Department Information

The APS Police Department embraces, accepts and agrees to abide by the full meaning of the Law Enforcement Code of Ethics. We will follow and enforce statutory laws; however, it is important to remember that those we serve are children and young adults. They require more understanding, more sensitivity and more compassion. Whenever possible we will attempt to use mediation, counseling and mentoring in lieu of enforcement action. We will always strive to lead by example and to be positive role models. The APS Police Department maintains security access control through use of ID badges at 189 sites in the district including schools and departments as well as security systems and security cameras at 132 sites throughout the district to offset salary cost. We strive to provide a safe learning environment for students, staff, and families at all schools and APS locations. We encourage officers to interact in a nurturing way with students in order to build trusting relationships. A safe learning environment will allow students to focus in the classroom without the threat of distractions. It will also provide teachers with the ability to keep students engaged. Meeting goals are a constant measure as safety at schools is evaluated daily. Our goal is to maintain safety at schools at all times.



| Fiscal Year 2023 | Operational FTE | Operational BUDGET | Capital BUDGET | Total FTE | Total Budget |
|------------------------------|--------------------|-----------------------|-------------------|--------------|-----------------|
| Personnel | | | | | |
| Teacher | - | \$ - | \$ - | - | \$ - |
| Educational Assistant | - | <u>-</u> | _ | - | \$ - |
| Library | - | - | - | - | \$ - |
| Principal / Assistant Princ | - | - | - | - | \$ - |
| Secretarial / Clerical / Tec | 14.00 | 586,940 | - | 14.00 | \$ 586,940 |
| Custodian | - | - | - | - | \$ - |
| Other | 83.00 | 3,663,028 | - | 83.00 | \$ 3,663,028 |
| Benefits | | 1,289,954 | - | | \$ 1,289,954 |
| Personnel Total | 97.00 | \$ 5,539,922 | - | 97.00 | \$ 5,539,922 |
| Non-Personnel | | | | | |
| Supplies & Materials | | \$ 127,191 | \$ - | | \$ 127,191 |
| Other | | 26,400 | - | | \$ 26,400 |
| Professional Development | t | 10,164 | - | | \$ 10,164 |
| Purchased Services | | 326,262 | - | | \$ 326,262 |
| Textbooks | | - | - | | \$ - |
| Equipment/Furniture/Vehice | cles | 208,321 | 6,781 | | \$ 215,102 |
| Computers | | - | - | | \$ - |
| Software | | - | - | | \$ - |
| Maintenance & Constructi | on | 5,563 | 3,010 | | \$ 8,573 |
| Non Personnel Total | | \$ 703,901 | \$ 9,790 | | \$ 713,691 |
| Grand Total | 97.00 | \$ 6,243,823 | \$ 9,790 | 97.00 | \$ 6,253,613 |



Chief Operations Officer 6400 Uptown Blvd NE, Suite 620 East Albuquerque, NM 87110

Leadership: Gabriella Blakey **Phone:** (505) 880-3719

Website:www.aps.edu/communications

The Chief Operations Officer Department directs the activities for the district's operational functions, which include Capital Master Plan, Facilities, Design and Construction, Food and Nutrition Services, Maintenance and Operations, Materials Management, Public Safety (School Police), Real Estate, Risk Management and Student Transportation Services.

| Figure Very 2022 | Operational | 0 | perational | Grants | | Grants | Total | Total |
|---------------------------------|-------------|----|------------|--------|----|--------|-------|---------------|
| Fiscal Year 2023 | FTE | | BUDGET | FTE | E | BUDGET | FTE | Budget |
| Personnel | | | | | | | | |
| Teacher | - | \$ | - | - | \$ | - | - | \$ - |
| Educational Assistant | - | | - | - | | - | - | \$ - |
| Library | - | | - | - | | - | - | \$ - |
| Principal / Assistant Principal | - | | - | - | | - | - | \$ - |
| Secretarial / Clerical / Techni | 1.00 | | 42,449 | - | | - | 1.00 | \$ 42,449 |
| Custodian | - | | - | - | | - | - | \$ - |
| Other | 1.00 | | 161,128 | 0.10 | | 3,222 | 1.10 | \$ 164,350 |
| Benefits | - | | 78,463 | - | | 21,424 | - | \$ 99,887 |
| Personnel Total | 2.00 | \$ | 282,040 | 0.10 | \$ | 24,646 | 2.10 | \$ 306,686 |
| Non-Personnel | | | | | | | | |
| Supplies & Materials | | \$ | 2,574 | | \$ | - | | \$ 2,574 |
| Other | | | - | | | - | | \$ - |
| Professional Development | | | 20,320 | | | - | | \$ 20,320 |
| Purchased Services | | | 8,150 | | | - | | \$ 8,150 |
| Textbooks | | | - | | | - | | \$ - |
| Equipment/Furniture/Vehicles | | | 5,900 | | | - | | \$ 5,900 |
| Computers | | | - | | | - | | \$ - |
| Software | | | 593 | | | - | | \$ 593 |
| Maintenance & Construction | | | - | | | - | | \$ - |
| Non Personnel Total | | \$ | 37,537 | | \$ | - | | \$ 37,537 |
| Grand Total | 2.0 | \$ | 319,577 | 0.1 | \$ | 24,646 | 2.1 | \$ 344,223 |



Communications

Executive Director: Monica Armenta

Director: Johanna King

6400 Uptown Blvd NE Suite 630 East

Albuquerque, NM 87110 **Phone:** (505) 881-8421; **Fax:** (505) 872-8864

Website: www.aps.edu/communications

Vision

To serve as a vital point of contact for APS schools, departments, students, employees, families, and the community.

Mission

To provide external and internal communications, manage crisis situations, respond to media inquiries, explain complex issues to parents and the community, communicate district directives and policies to employees, facilitate access to records, notify the public in cases of emergency and handle marketing and enterprise efforts. By taking on these responsibilities, the Communications Office frees teachers and administrators to focus on academics and student achievement.

Department Information

The Communications Office consists of a director who handles internal and external communications and helps with media relations; a multi-media specialist who handles video, graphics, and social media; a web manager and two web specialists who oversee the district and school websites; and a shared administrative assistant. The department is led by an executive director who manages the office, oversees special projects, serves on the superintendent's cabinet and the district's leadership team, oversees the APS Education Foundation, manages media relations, and serves as the spokesperson for the district.

Goals and Objectives

To inform the public, including the district's internal audience in an effort to provide opportunities for engaging in the shared vision of providing the best education possible for the students we serve. The Office communicates in a variety of ways, including electronic newsletters, social media, web content, and printed materials to meet the communication preferences of our students, parents, staff, and the community. While many projects are designed with long-term goals, most of our daily work requires immediate attention and resolution.

Linking Goals to the Academic Master Plan

Students, parents, staff, and the community can best engage with schools and the district as a whole if they are informed and aware of district goals, needs, successes, and realities. As stated in the Academic Master Plan, student success depends on the

commitment and involvement of all who touch the lives of students at every level. The objective of the Communications Office is to provide information that assists in the academic success of students, supports the whole child, enhances the educational experience of students and helps prepare students for graduation, post-secondary education and careers.

Measuring Goals

There is no simple way to chart the impact of communication strategies. Measuring success runs the gamut from web and social media analytics to media coverage to individual responses. We gauge our success in part by monitoring:

- The number of stories we pitch that result in print or TV news reports
- Traffic on APS social media platforms such as Twitter, Facebook, Instagram, and YouTube
- Site visits and pageviews on APS.edu
- Open rates on community and internal newsletters
- Absence of criticism following high- profile emergency communications (lockdowns, snow days, deaths, budget cuts, etc.)
- Downloads and analytics for the mobile app
- Demand and distribution of printed collateral such as the APS wall calendar
- Feedback on the use of electronic billboards
- Absence of complaints at school and department levels about district communication
- Crowd sharing of in-house videos produced to educate the community about
- Voter approval of bond/mill levy elections
- Voter turnout in school board elections
- Attendance at district- sponsored programs/events

Reaching Objectives

Objectives for the Communications Office directly align with those of the district and are ever evolving.



Communications

Executive Director: Monica Armenta

Director: Johanna King

6400 Uptown Blvd NE Suite 630 East

Albuquerque, NM 87110 **Phone:** (505) 881-8421; **Fax:** (505) 872-8864

Website: www.aps.edu/communications

| Figure Voor 2022 | Operational | 0 | perational | Total | Total | | |
|------------------------------------|-------------|----|------------|-------|-------|---------|--|
| Fiscal Year 2023 | FTE | | BUDGET | FTE | | Budget | |
| Personnel | | | | | | | |
| Principal / Assistant Principal | - | | - | - | \$ | - | |
| Secretarial / Clerical / Technical | 0.50 | | 17,798 | 0.50 | \$ | 17,798 | |
| Custodian | - | | - | - | \$ | - | |
| Other | 3.00 | | 285,740 | 3.00 | \$ | 285,740 | |
| Benefits | | | 116,988 | | \$ | 116,988 | |
| Personnel Total | 3.50 | \$ | 420,526 | 3.50 | \$ | 420,526 | |
| Non-Personnel | | | | | | | |
| Supplies & Materials | | \$ | 3,088 | | \$ | 3,088 | |
| Other | | | - | | \$ | - | |
| Professional Development | | | 1,169 | | \$ | 1,169 | |
| Purchased Services | | | 64,070 | | \$ | 64,070 | |
| Textbooks | | | - | | \$ | - | |
| Equipment/Furniture/Vehicles | | | 3,157 | | \$ | 3,157 | |
| Computers | | | - | | \$ | - | |
| Software | | | 642 | | \$ | 642 | |
| Maintenance & Construction | | | - | | \$ | - | |
| Non Personnel Total | | \$ | 72,126 | | \$ | 72,126 | |
| Grand Total | 3.50 | \$ | 492,652 | 3.50 | \$ | 492,652 | |



Facilites Design & Construction

915 Oak St. SE

Albuquerque, NM 87106 Leadership: Karen Alarid **Phone:** (505) 848-8810

Website: www.aps.edu/facilities-design-and-

construction

Facilities Design and Construction is responsible for the ongoing, district-wide construction, renovation and major repairs of APS facilities.

| | | | Internal | Internal | | |
|--------------------------------|------------|--------------|----------|--------------|-------|-----------------|
| Fiscal Year 2023 | Enterprise | Enterprise | Services | Services | Total | Total |
| _ | FTE | BUDGET | FTE | BUDGET | FTE | Budget |
| Personnel | | | | | | |
| Teacher | - | \$ - | - | | - | \$ - |
| Educational Assistant | - | - | | | - | \$ - |
| Library | - | - | | | - | \$ - |
| Principal/Assistant Principal | - | - | | | - | \$ - |
| Secretarial/Clerical/Technical | 1.00 | 52,231 | 22 | 1,339,677 | 23.00 | \$ 1,391,908 |
| Custodian | - | - | - | | - | \$ - |
| Other | - | 718,397 | 42 | 2,991,683 | 42.00 | \$ 3,710,080 |
| Substitutes | - | - | | | - | \$ - |
| Benefits | - | 185,044 | | 1,632,427 | - | \$ 1,817,471 |
| Personnel Total | 1.00 | \$ 955,672 | 64.00 | \$ 5,963,787 | 65.00 | \$ 6,919,459 |
| Non-Personnel | | | | | | |
| Supplies & Materials | | 190,529 | | 73,400 | | \$ 263,929 |
| Other | | - | | 5,600 | | \$ 5,600 |
| Professional Development | | - | | 138,400 | | \$ 138,400 |
| Purchased Services | | 60,000 | | 860,200 | | \$ 920,200 |
| Textbooks | | - | | - | | \$ - |
| Equipment/Furniture/Vehicles | | 21,000 | | 41,500 | | \$ 62,500 |
| Computers | | - | | 61,500 | | \$ 61,500 |
| Software | | - | | 155,200 | | \$ 155,200 |
| Maintenance & Construction | | - | | - | | \$ - |
| Engery and Utilties | | - | | - | | \$ - |
| Non Personnel Total | | \$ 271,529 | | \$ 1,335,800 | | \$ 1,607,329 |
| Grand Total | 1.00 | \$ 1,227,201 | 64.00 | \$ 7,299,587 | 65.00 | \$ 8,526,788 |



Finance

6400 Uptown Blvd NE, Suite 305 East

Albuquerque, NM 87110

Leadership: Rennette Apodaca

Phone: (505) 880-2590 **Fax:** (505) 830-1881 **Website:** www.aps.edu/finance

Vision

To strive to facilitate informed decision making with all APS schools and departments regarding district resources in order to sustain the financial strength and viability of APS. Finance must support all APS schools and departments to ensure the activities proposed and resources requested reflect sound business judgment and support the overall goals and mission of APS.

Mission

Provide timely and accurate financial information to key stakeholders while protecting APS assets, both real and intangible, and ensuring compliance with federal, state, and local tax laws. Serving as an indispensable partner on topics requiring economic and financial inputs and expertise, the Finance department manages Accounting and General Ledger, Payroll, Procurement, Business Systems, Accounts Payable, Budget, Capital Fiscal Services, and its internal and external audit partners

Department Information

The finance department includes Accounting and General Ledger, Accounts Payable, Budget and Strategic Planning, Charter School Business Office, Activity Fund Support, Business Systems, Capital Fiscal Services, Payroll, and Procurement.

| Fiscal Year 2023 | 0 | perational | Grants | Capital | ı | Enterprise Fund | , | Debt Services | | Internal Services | Total | | Total |
|-------------------------------|----|------------|------------------|------------------|----|--------------------|----|---------------|----|----------------------|-------|----|--------------|
| FISCAL TEAL 2023 | | BUDGET | BUDGET | BUDGET | | BUDGET | ľ | BUDGET | | BUDGET | FTE | | Budget |
| Personnel | | | | | | | | | | | | П | |
| Secretarial / Clerical / Tech | | 206,992 | 23,914 | - | | - | | - | | 10,500 | 5.40 | \$ | 241,406 |
| Custodian | | - | - | - | | - | | - | | - | 0.00 | \$ | - |
| Other | | 4,250,878 | - | - | | - | | - | | 423,794 | 86.65 | \$ | 4,674,672 |
| Benefits | | 1,718,156 | 23,380 | - | | - | | - | | 143,182 | | \$ | 1,884,718 |
| Personnel Total | \$ | 6,176,026 | \$ 47,294 | \$ - | \$ | - | \$ | - | \$ | 577,476 | 92.05 | \$ | 6,800,796 |
| Non-Personnel | | | | | | | | | | | | | |
| Supplies & Materials | \$ | 12,589 | \$ 56,786,275 | \$ (454,762) | \$ | 27,066 | \$ | - | \$ | 11,842 | | \$ | 56,383,010 |
| Other | | 319,162 | 1,112,680 | 780,494 | | - | | 157,068,567 | | - | | \$ | 159,280,903 |
| Professional Development | | 30,938 | 192,943 | - | | 14,920 | | - | | 6,100 | | \$ | 244,901 |
| Purchased Services | | 467,571 | 3,401,253 | 3,710,859 | | 58,444 | | 360,219 | | 12,000 | | \$ | 8,010,346 |
| Equipment/Furniture/Vehicles | | 2,119 | 398,325 | (10,602,570) | | 11,870 | | - | | 10,916 | | \$ | (10,179,340) |
| Computers | | - | - | - | | 22,333 | | - | | 1,142 | | \$ | 23,475 |
| Software | | 37,248 | - | (1,043,528) | | 10,080 | | - | | 1,000 | | \$ | (995,200) |
| Maintenance & Construction | | - | - | 23,001,598 | | - | | - | | - | | \$ | 23,001,598 |
| Non Personnel Total | \$ | 869,627 | \$ 61,891,476 | \$ 15,392,090 | \$ | 144,713 | \$ | 157,428,786 | \$ | 43,000 | | \$ | 235,769,692 |
| Grand Total | \$ | 7,045,653 | \$ 61,938,770 | \$ 15,392,090 | \$ | 144,713 | \$ | 157,428,786 | \$ | 620,476 | 92.05 | \$ | 242,570,488 |



Food Services

Executive Director: Sandy Kemp

Director Site Operations: Gloria Kozeliski

800 Louisiana NE Albuquerque, NM 87108 Phone: (505) 345-5661

Website: www.aps.edu/food-and-nutrition-

services

Vision

Our vision is a partnership among students, staff, school, family, and the community in offering access to and providing attractively presented nutritious meals at the lowest possible price.

Mission

Provide healthy school breakfasts, lunches, and snacks to students. We provide nutrition education and work with children who have special nutrition needs. The goal of the department is to maintain high standards and accountability while consistently exceeding the expectations of our families.

Department Information

In the Council of the Great City Schools Performance Measurement and Benchmarking Project published in October 2015 APS Food and Nutrition Services ranked in the best quartile in the following categories: Fund Balance as Percent of Revenue, Total Costs as Percent of Revenue, and USDA Commodities as Percent of Total Revenue. 19 delivery vehicles transport prepared and bulk foods from Central Kitchen to over 140 school sites every day, with most making two trips to each location. Participates in the State of New Mexico Breakfast After The Bell (BATB) program provided at 39 elementary schools and 2 middle schools. Under the most recent New Mexico breakfast law, all elementary schools with approved students for free/reduced price eligible of 85% or above is required to offer all students a reimbursable breakfast meal at no cost to them.



| Fiscal Year 2023 | Grants BUDGET | Food Services FTE | Food Services BUDGET | Total FTE | Total Total FTE Bud | | | | |
|---------------------------------|------------------|----------------------|-------------------------|--------------|---------------------|------------|--|--|--|
| Personnel | | | | | | 3 | | | |
| Library | - | - | - | - | \$ | - | | | |
| Principal / Assistant Principal | - | - | - | - | \$ | - | | | |
| Secretarial / Clerical / Techni | - | 12.50 | 545,650 | 12.50 | \$ | 545,650 | | | |
| Custodian | - | 1.00 | 30,817 | 1.00 | \$ | 30,817 | | | |
| Other | - | 515.50 | 13,186,387 | 515.50 | \$ | 13,186,387 | | | |
| Substitutes | - | - | 372,664 | - | \$ | 372,664 | | | |
| Benefits | - | - | 5,448,132 | - | \$ | 5,448,132 | | | |
| Personnel Total | \$ - | 529.00 | \$ 19,583,650 | 529.00 | \$ | 19,583,650 | | | |
| Non-Personnel | | | | | | | | | |
| Supplies & Materials | \$ 1,349,739 | | \$ 21,825,474 | | \$ | 23,175,213 | | | |
| Other | - | | 2,679,610 | | \$ | 2,679,610 | | | |
| Professional Development | - | | 100,000 | | \$ | 100,000.00 | | | |
| Purchased Services | - | | 2,750,000 | | \$ | 2,750,000 | | | |
| Equipment/Furniture/Vehicles | - | | 5,395,000 | | \$ | 5,395,000 | | | |
| Computers | - | | 300,000 | | \$ | 300,000 | | | |
| Software | - | | 1,100,000 | | \$ | 1,100,000 | | | |
| Maintenance & Construction | - | | 1,000,000 | | \$ | 1,000,000 | | | |
| Energy & Utilities | - | | 125,000 | | \$ | 125,000 | | | |
| Non Personnel Total | \$ 1,349,739 | | \$ 35,275,084 | | \$ | 36,624,823 | | | |
| Grand Total | \$ 1,349,739 | 529.00 | \$ 54,858,734 | 529.00 | \$ | 56,208,473 | | | |



Graphics Enterprise Services

Executive Director: Kizito Wijenje

912-A Oak St. SE

Albuquerque, NM 87106

Phone: (505) 842-3696; Fax: (505) 842-

Website: www.aps.edu/graphics

Vision

Support of strong learning partnerships between students, their families, staff, and administration, by providing industry quality designed and printed materials to all school sites and departments in the most cost effective and efficient manner.

Mission

Provide the District with graphic design, copy/print, archive, and mail services, as well as classroom and teacher supplies through the GES Print Shop, DIAC, The GES Mail Center, The Teacher's Toolbox and The Copy Center (City Centre).

Department Information

Offers substantial savings on goods and services to the District. Low to no cost for graphic design services, copy/print, finishing, packaging and daily delivery services to all school sites and departments; type setting, cutting, scoring, binding, business cards, and letterhead resulting in \$56,600 in savings annually for the district. The Classroom Store provides supplies to teachers at competitive prices, savings \$200,000 per year. 3 copy centers combined run over 18,000 copies annually for a savings of \$500,000. 92% of services provided directly support schools and 8% support administrative departments. Saves over \$100,000 a year by consolidating school mail and using bulk mail rates. Graphic Design Center serves the entire district saving \$200,000 a year in design and marketing costs.



| Fiscal Year 2023 | Fiscal Year 2023 Operational FTE | | Operational BUDGET | | erprise Fund BUDGET | Total FTE | Total Budget |
|------------------------------------|----------------------------------|----|-----------------------|----|------------------------|--------------|-----------------|
| Personnel | | | | | | | |
| Teacher | - | \$ | - | \$ | - | - | \$ - |
| Secretarial / Clerical / Technical | 17.00 | | 687,210 | | 0 | 17.00 | \$ 687,210 |
| Custodian | - | | 0 | | 0 | - | \$ - |
| Other | 7.00 | | 348,949 | | 0 | 7.00 | \$ 348,949 |
| Substitutes | - | | 0 | | 0 | - | \$ - |
| Benefits | - | | 399,358 | | 0 | - | \$ 399,358 |
| Personnel Total | 24.00 | \$ | 1,435,517 | \$ | - | 24.00 | \$ 1,435,517 |
| Non-Personnel | | | | | | | |
| Supplies & Materials | | \$ | 433,478 | \$ | 399,910 | | \$ 833,388 |
| Other | | | (655,754) | | 0 | | \$ (655,754) |
| Professional Development | | | 0 | | 0 | | \$ - |
| Purchased Services | | | 2,684,424 | | 1,051,552 | | \$ 3,735,976 |
| Textbooks | | | 0 | | 0 | | \$ - |
| Equipment/Furniture/Vehicles | | | 5,500 | | 25,998 | | \$ 31,498 |
| Computers | | | 0 | | 0 | | \$ - |
| Software | | | 2,000 | | 0 | | \$ 2,000 |
| Maintenance & Construction | | | 0 | | 0 | | \$ - |
| Non Personnel Total | | \$ | 2,469,648 | \$ | 1,477,460 | | \$ 3,947,108 |
| Grand Total | 24.00 | \$ | 3,905,165 | \$ | 1,477,460 | 24.00 | \$ 5,382,625 |



Human Resources

Chief of Human Resources & Legal **Support Services:**

Todd Torgerson 6400 Uptown Blvd NE Suite 200 East Albuquerque, NM 87110

Phone: (505) 880-3700 Fax: (505) 889-4885

Website: www.aps.edu/human-resources

Vision

Serves as a strategic partner supporting Albuquerque Public Schools as an employer of choice by attracting, sustaining, and inspiring great people, with great passion, working for a great purpose.

Mission

Dedicated to the recruitment and retention of a quality workforce in support of student success. Albuquerque Public Schools employs over 11,500 people, including teachers, support staff, administrators, and school police, who provide services to approximately 90,000 students.

Department Information

Performs essential functions for the district including Applicant Processing, Compensation and Benefit Analysis, Employee Assistance Program, Employee Data Center, Employee Wellness Program, Management of Extended Leaves, Maintenance of ERO for district wide professional development, Sick Leave Bank, Labor Relations, Mentor Program for Teachers, Employee Relations, Substitute Services, and Training Resource Center. Responsible for the recruitment, hiring, assignment, and record keeping of all APS employees. Contacts all teachers to notify them of licensure expiration throughout the school year to make sure they do what is needed to retain their license. Hosts job fairs, recruitment fairs, and events as well as job fairs throughout the region. Offers student teaching opportunities for 16 local and out of state universities/colleges.

Goals & Objectives

Human Resources provides ongoing support of early learning by recruiting/retaining highly qualified teachers/employees/contractors for ancillary positions, collaboration with universities on early childhood as well as TESOL in part with teacher preparation programs and maintaining a qualified pool of substitutes. Makes provisions for college and career readiness by promoting programs that give our APS students experience/credits towards a teaching program (Teacher Cadet programs at EHS and MHS, students shadow teachers), offers dual credit courses, works with unions and

Human Resources (Cont.)

Goals & Objectives (CONT)

higher education to continue an innovative approach toward career attainment and advancement, collects data on internships to track effectiveness, participates in Mission Graduate by collecting/providing data, and supports staff in vocational programs.

Provides a safe learning environment by ensuring that staff are adequately trained in safety protocols (required compliance trainings) by implementing staff compliance training via Safe Schools insuring professionally vetting course content implemented by August 2017, verifies that new hire/rehire employees have a cleared background and have obtained the appropriate licensure(s), and monitors impending shortages of staff. Supports schools culture and climate by maintaining compliance trainings as well as customer service standards, provide career ladder opportunities for EAs and Clerical staff, expansion of the EA career pathways program to include additional universities, and participates in the Visiting Teacher Program in collaboration with PED to place visiting teachers in APS schools. Collaborates with the teachers union to provide ongoing professional development opportunities. Promotes the First Day of School initiative recruitment plan to ensure highly qualified teachers greet students on the first day of school. Provides departmental support for the teacher evaluation system. Engages parents and the community by providing ease of access for volunteer opportunities through applicant processing.

| Fiscal Year 2023 | Operational FTE | (| Operational BUDGET | | | In | ternal Services BUDGET | Total FTE |
|------------------------------------|--------------------|----|-----------------------|----|-------|----|---------------------------|--------------|
| Personnel | | | | | | | | |
| Teacher | 7.20 | \$ | 2,309,631 | \$ | - | \$ | - | 7.20 |
| Educational Assistant | - | | - | | - | | - | - |
| Library | - | | - | | - | | - | - |
| Principal / Assistant Principal | - | | 3,000 | | - | | - | - |
| Secretarial / Clerical / Technical | 10.00 | | 386,533 | | - | | 396,588 | 18.00 |
| Custodian | - | | - | | - | | - | - |
| Other | 37.25 | | 2,287,506 | | - | | 92,327 | 38.25 |
| Substitutes | - | | - | | - | | - | - |
| Benefits | - | | 1,794,965 | | - | | 134,516,502 | - |
| Personnel Total | 54.45 | \$ | 6,781,635 | \$ | - | \$ | 135,005,417 | 63.45 |
| Non-Personnel | | | | | | | | |
| Supplies & Materials | | \$ | 12,648 | \$ | - | \$ | - | |
| Other | | | 9,729 | | - | | - | |
| Professional Development | | | 40,569 | | - | | - | |
| Purchased Services | | | 562,735 | | - | | 1,328,866 | |
| Textbooks | | | - | | - | | - | |
| Equipment/Furniture/Vehicles | | | 5,246 | | 969 | | - | |
| Computers | | | 7,700 | | - | | - | |
| Software | | | 1,500 | | - | | - | |
| Maintenance & Construction | | | - | | 2,276 | | - | |
| Non Personnel Total | | \$ | 640,127 | \$ | 3,245 | \$ | 1,328,866 | |
| Grand Total | 54.45 | \$ | 7,421,762 | \$ | 3,245 | \$ | 136,334,283 | 63.45 |



Information Technology

Chief Information and Strategy

Officer: Dr. Richard Bowman

Exec. Dir of Technology: Ian Cook Exec. Dir of Education Technology:

Shellmarie Harris

6400 Uptown Blvd NE, Suite 550 East

Albuquerque, NM 87110 **Phone:** (505) 830-6886 Website: www.aps.edu/technology

Technology Department Summary

Vision

The Technology Department vision is that students and educators in the 21st century live in a technology-rich environment marked by diverse aspects, including access to an abundance of information, rapid changes in technology tools, and the ability to collaborate and make individual contributions on an unprecedented scale. To be effective in the 21st century, students must be able to exhibit a range of functional and critical-thinking skills related to information, media, and technology.

Mission

The mission of the Technology Department is to provide and maintain a robust, reliable, and secure infrastructure; maintain existing equipment and software with sustainable lifecycles; assist administration, staff and students with training and trusted customer support; facilitate a communication bridge between school and community via our district and IT tools; and support and encourage 21st century learning within our district.

Goals and Objectives for the Department

- 1. To obtain and retain qualified individuals to lead and to complete necessary deliverables to support the APS District's technology needs.
- 2. Provide APS students and staff with a secure and reliable network that supports the objectives of the District and follows K-12 best practices.
- 3. Protect and maintain the physical infrastructure at all APS locations in-line with large K-12 district best practices.
- 4. Provide a high functioning and secure wireless infrastructure at all APS locations.
- 5. Support both the District's virtual and physical server infrastructure.
- 6. Support current and future applications projects to align with IT's overall strategy and the strategy of other APS business systems.

How do the Goals and Objectives of the Department link to the Goals of the District?

The goals of the Technology Infrastructure and Operation department aim to support the districts goals and allow for a technology rich learning environment.

By what measurement does the department determine to have met those goals?

Goals and timelines are set in the CISO strategic plan.

How do you determine when objectives have been reached or a timeframe for meeting the objective?

Through the use of an agreed upon strategic plan and project management methodologies.

EdTech Department Summary

Vision

APS' Educational Technology Department strengthens student learning and fosters creativity, collaboration, and communication beyond the classrooms, empowering students of Albuquerque to become globally competent citizens.

Mission

APS Educational Technology Department teams, PLUS (Professional Learning User Support) and CASA (Classroom Application and System Administration), CS (Client Services) will equip educators with the knowledge, resources, and skills that will enable them to transform the teaching and learning experience to prepare our students to be successful in our continuously changing world as productive digital citizens.

Theory of Action:

If EdTech CASA provides and maintains a suite of well-integrated educational technology applications, then educators will use these effective tools to improve student success

If EdTech PLUS provides quality educational technology professional development, then educators will teach our students to responsibly and securely use technology to be successful

If EdTech CS provides and maintains a fleet of safe and secure educational technology devices, then educators will use these effective tools to improve student success

Goals and Objectives for the Department

- 1 Student engagement, learning, and outcomes Students will be engaged in a stimulating academic environment with challenging student-centered experiences that result in creative expression, global communication, and meaningful collaboration that will prepare them to excel in a technology-rich, global environment.
 - Objective 1: Increase the number of educators who improve knowledge and skills related to instructional practices, designing engaging learning environments, and collaboration using digital tools.
 - 2. Objective 2: Improve student-centered learning experiences for all students and parents.
 - 3. Objective 3: Leverage community partnerships to support the APS mission.
- 2 Professional learning, opportunity and innovative learning environments -Teachers will be confident and knowledgeable about the range of educational technology tools that can assist them in making effective choices in designing learning experiences. Supported by accessible technology and professional development, teachers will develop and share authentic and engaging activities that require students to hone problem-solving skills.
 - 1. Objective 1: Improve teacher capacity to design powerful learning experiences.
 - 2. Objective 2: Develop robust approaches to supporting schools with EdTech needs.
- 3 Educational technology interoperability allows all organizational digital content, tools, and resources used by educators, staff and students to work well together. The APS community will work with existing policy, requirements and district supports to enable systems, applications, and digital content to interact and exchange data where applicable.
 - 1. Objective 1: Demonstrate transparency through visibility with existing policies and processes.
 - 2. Objective 2: Focus on innovation and improvement in technology.
 - 3. Objective 3: Improve accessibility and standardized authentication.
 - 4. Objective 4: Improve collaboration around existing systems.
- 4 EdTech will support departmental strategic goals through the effective and efficient operations of budget management and sustainability, processes, workflows, and logistics of systems, assets, and human resources.
 - 1. Objective 1: Improve interdepartmental collaboration and support.
 - 2. Objective 2: Expand process for centralizing events.
 - 3. Objective 3: Improve planning and strategy around securing and spending funding.

- 5 EdTech will maintain the one device per student (1:1) initiative that was first implemented at the start of the COVID19 Pandemic. This includes sourcing, distributing, and repairing 1:1 devices.
 - 1. Objective 1: Procure additional digital asset management tools to more accurately track 1:1 assets
 - 2. Objective 2: Streamline 1:1 break/fix process and select a repair vendor via RFP
 - 3. Objective 3: Deploy 1:1 hardware to schools on an as-needed basis to ensure every student has a device

| Fiscal Year 2023 | perational BUDGET | Grants BUDGET | Capital BUDGET | | terprise Fund UDGET | Total FTE | | Total Budget |
|------------------------------------|----------------------|------------------|-------------------|----|---------------------------|--------------|---|-----------------|
| Personnel | | | | | | | | |
| Teacher | \$ 5,125 | \$ - | \$ - | \$ | - | - | Ī | \$ 5,125 |
| Principal / Assistant Principal | - | - | - | | - | - | | \$ - |
| Secretarial / Clerical / Technical | 207,304 | - | - | | - | 5.0 | | \$ 207,304 |
| Custodian | - | - | - | | - | - | | \$ - |
| Other | 7,170,077 | 13,152 | - | | 2,990 | 114.5 | | \$ 7,186,219 |
| Substitutes | - | - | - | | - | - | | \$ - |
| Benefits | 2,842,612 | 55,222 | - | | 807 | - | | \$ 2,898,641 |
| Personnel Total | \$ 10,225,118 | \$ 68,374 | \$ - | \$ | 3,797 | 119.5 | | \$ 10,297,289 |
| Non-Personnel | | | | | | | | |
| Supplies & Materials | \$ 12,633 | \$ 716,087 | \$ - | | 2,000 | | Ī | \$ 730,720 |
| Other | 24,130 | 7,000,000 | - | | 5,058 | | | \$ 7,029,188 |
| Professional Development | 32,262 | 36,000 | - | | - | | | \$ 68,262 |
| Purchased Services | 212,213 | - | - | | 2,000 | | | \$ 214,213 |
| Equipment/Furniture/Vehicles | 25,903 | 7,411,125 | 12,472,375 | | - | | | \$ 19,909,403 |
| Computers | 4,384,342 | 23,574,618 | 18,896 | | - | | | \$ 27,977,856 |
| Software | 70,600 | - | 3,317,693 | | - | | | \$ 3,388,293 |
| Maintenance & Construction | - | - | 5,555,941 | | - | | | \$ 5,555,941 |
| Non Personnel Total | \$ 4,762,083 | \$ 38,737,830 | \$ 21,364,905 | \$ | 9,058 | | | \$ 64,873,876 |
| Grand Total | \$ 14,987,201 | \$ 38,806,204 | \$ 21,364,905 | \$ | 12,855 | 119.5 | | \$ 75,171,165 |



KANW 89.1FM Radio

General Manager: Michael Brasher **Program Director:** Kevin Otero

2020 Coal Ave SE

Albuquerque, NM 87106 **Phone:** (505) 242-7163 Fax: (505) 872-8859 Website: www.kanw.com

Vision

A balanced mix of entertainment and education, music and talk is made available with a music format mostly featuring New Mexico based Spanish music artists as well as educational programming with some NPR news programming.

Mission

Offer a venue to artists, entertainment, and programming that would otherwise never receive airplay nor recognition in the largest broadcast market of the state.

Department Information

KANW is a radio station based in Albuquerque and has Repeater Stations in Grants and Santa Rosa, as well as Translator Stations in Espanola and Questa. The station's reach extends from Albuquerque across central New Mexico on KIDS-Grants and KNLK-Santa Rosa, and globally through its online stream. The KANW Music Store is an important source of revenue to KANW and to New Mexico artists. The KANW Music Store launched in the 1990s to support the station's music programming, has now become an important venue to support local artists and record companies as well. The KANW Music Store provides a financial opportunity for local talent to sustain itself.

| Fiscal Year 2023 | Grants BUDGET | | Enterprise Fund FTE | En | terprise Fund BUDGET | Total FTE | Total Budget |
|------------------------------------|------------------|---------|------------------------|----|-------------------------|--------------|-----------------|
| Personnel | | | | | | | |
| Principal / Assistant Principal | \$ | - | - | \$ | - | - | \$ - |
| Secretarial / Clerical / Technical | | - | 5.80 | | 75,108 | 5.80 | \$ 75,108 |
| Other | | - | 3.00 | | 229,341 | 3.00 | \$ 229,341 |
| Benefits | | - | - | | 117,343 | - | \$ 117,343 |
| Personnel Total | \$ | - | 8.80 | \$ | 421,792 | 8.80 | \$ 421,792 |
| Non-Personnel | | | | | | | |
| Supplies & Materials | \$ | 5,000 | | \$ | 78,276 | | \$ 83,276 |
| Other | | 112,136 | | | 135,903 | | \$ 248,039 |
| Professional Development | | - | | | 2,000 | | \$ 2,000 |
| Purchased Services | | 305,955 | | | 1,759,246 | | \$ 2,065,201 |
| Equipment/Furniture/Vehicles | | 45,000 | | | 15,148 | | \$ 60,148 |
| Computers | | - | | | 4,000 | | \$ 4,000 |
| Software | | - | | | 5,000 | | \$ 5,000 |
| Non Personnel Total | \$ | 468,091 | | \$ | 1,999,573 | | \$ 2,467,664 |
| Grand Total | \$ | 468,091 | 8.80 | \$ | 2,421,365 | 8.80 | \$ 2,889,456 |



Maintenance & Operations

Executive Director: John Dufay 915 Locust SE, Lincoln Complex Albuquerque, NM 87106

Phone: (505) 756-5950 ext. 0 or 200;

Fax: (505) 243-0821

Website: www.aps.edu/maintenance-and-operations

Vision

Partner with the schools in creating environments conductive to student success by providing purposeful, comfortable, aesthetic, clean, safe, and accessible learning and activity spaces in meeting academic achievement goals.

Mission

To create an environment conducive to student achievement and success by providing safe, clean, comfortable, aesthetic, and purposeful indoor and outdoor learning spaces throughout the District in meeting the needs of the education process.

Department Information

In the Council of the Great City Schools Performance Measurement and Benchmarking Project published in October 2015 APS M&O ranked in the best quartile for the following categories: Custodial Work Cost Per Square Foot, Custodial Work Cost Per Student, Custodial Supply Cost Per Square Foot, Routine Maintenance Cost Per Work Order, Recycling Percent of Total Material Stream, Electricity Usage Per Square Foot, and Green Buildings Certified or Equivalent. APS has 84 sites that have achieved Energy Star Certification leading the way for very strong national recognition for Albuquerque and the state.

| Fiscal Year 2023 | Operational FTE | Operational BUDGET | Capital BUDGET | | Total FTE | Total Budget |
|------------------------------------|--------------------|-----------------------|-------------------|-------------|--------------|-------------------|
| Personnel | | | | | | |
| Secretarial / Clerical / Technical | 24.00 | 829,505 | | - | 24.00 | \$ 829,505 |
| Custodian | 27.50 | 1,099,536 | | - | 27.50 | \$ 1,099,536 |
| Other | 204.00 | 10,037,761 | | - | 204.00 | \$ 10,037,761 |
| Benefits | - | 4,612,269 | | - | - | \$ 4,612,269 |
| Personnel Total | 255.50 | \$ 16,579,071 | \$ | - | 255.50 | \$ 16,579,071 |
| Non-Personnel | | | | | | |
| Supplies & Materials | | \$ 1,276,729 | | 2,796,246 | | \$ 4,171,975 |
| Other | | 9,250 | | - | | \$ 22,718,537 |
| Professional Development | | 18,842 | | - | | \$ 18,842 |
| Purchased Services | | 183,081 | | - | | \$ 183,081 |
| Textbooks | | - | | 20,334 | | \$ 20,334 |
| Equipment/Furniture/Vehicles | | 30,633 | | 16,266,546 | | \$ 16,297,179 |
| Computers | | - | | 259,424 | | \$ 259,424 |
| Software | | - | | 3,430,107 | | \$ 3,430,107 |
| Maintenance & Construction | | \$ 331,736 | | 291,408,572 | | \$ 291,740,308 |
| Non Personnel Total | | \$ 1,850,271 | \$ | 314,181,230 | | \$ 338,839,788 |
| Grand Total | 255.50 | \$ 18,429,342 | \$ | 314,181,230 | 255.50 | \$ 355,418,859 |

Materials Management



Executive Director: John Dufay

912 Oak St SE

Albuquerque, NM 87106

Phone: (505) 848-8840; Fax: (505) 848-8850

Website: www.aps.edu/materials-management

Vision

Support the district through warehouse operation, salvage yard maintenance, as well as ordering and delivering school supplies, office supplies, custodial supplies, and furniture.

Mission

To support the district through surplus/salvage and oversee stock control, which manages ordering for school and office supplies and custodial supplies.

Department Information

Picks up, tracks, and disposes of surplus/salvage equipment. The Department also orders, warehouses, and delivers internal orders for custodial, nursing, office, and school supplies.

| E: 17/ 2000 | Operational | Operational | Grants | Capital | l otal | i otal |
|------------------------------------|-------------|-------------|------------|--------------|--------|-----------------|
| Fiscal Year 2023 | FTE | BUDGET | BUDGET | BUDGET | FTE | Budget |
| Personnel | | | | | | |
| Principal / Assistant Principal | - | - | - | - | - | \$ - |
| Secretarial / Clerical / Technical | 2.00 | 74,272 | - | - | 2.00 | \$ 74,272 |
| Custodian | - | - | - | - | - | \$ - |
| Other | 7.00 | 262,948 | - | - | 7.00 | \$ 262,948 |
| Benefits | | 130,402 | - | - | | \$ 130,402 |
| Personnel Total | 9.00 | \$ 467,622 | \$0 | \$ - | 9.00 | \$ 467,622 |
| Non-Personnel | | | | | | |
| Supplies & Materials | | \$ 16,156 | \$ 336,524 | \$ - | | \$ 352,680 |
| Purchased Services | | 1,746 | - | - | | \$ 1,746 |
| Equipment/Furniture/Vehicles | | 1,500 | - | 1,989,836.0 | | \$ 1,991,336 |
| Computers | | - | - | - | | \$ - |
| Software | | 320 | - | - | | \$ 320 |
| Maintenance & Construction | | - | - | 346,965 | | \$ 346,965 |
| Non Personnel Total | | \$ 19,722 | \$ 336,524 | \$ 2,336,801 | | \$ 2,693,047 |
| Grand Total | 9.00 | \$ 487,344 | \$ 336,524 | \$ 2,336,801 | 9.00 | \$ 3,160,669 |



Risk Management

Senior Director: Michael W. Brown 6400 Uptown Blvd NE Suite 400 West

Albuquerque, NM 87110

Phone: (505) 830-8467; Fax: (505) 884-

4502

Website: www.aps.edu/risk-management

Vision

To continually improve its service to the Albuquerque community, to protect the human, intellectual, physical and financial assets and resources, to assist and educate schools and departments in meeting regulatory compliance-related responsibilities, and to promote a risk-conscious climate in a manner consistent with the mission and vision of Albuquerque Public Schools.

Mission

The mission of the Risk Management Department is to provide Albuquerque Public Schools with effective and efficient property and casualty insurance services intended to mitigate accidental losses and minimize disruption to the learning environment. Risk Management works with various stakeholders, students, staff, and the community to prevent and mitigate unintended losses and to protect the District from adverse financial impact through effective risk financing, insurance, loss prevention, and loss control programs.

Department Information

Risk Management provides insurance programs which include general liability, worker's compensation, property, equipment, crime, student accident insurance programs, and manages claims for damages. They also provide loss control services in regard to inspections of school facilities, training and consulting services for staff, and coordinates the removal of hazardous chemicals. Occupational health services are offered which evaluates and treats work-related injuries, and manages injury prevention programs. In the Council of the Great City Schools Performance Measurement and Benchmarking Project published in October 2015 APS ranked in the best quartile in the following categories: "Workers' Compensation Lost Work Days per 1,000 Employees" and "Workplace Incidents per 1,000 Employees".

Goals & Objectives

Risk Management Department's primary focus is on the safety and well-being of its students, employees and community to promote the achievement of the District's Academic Master Plan goals. Advancing the safety and health of the APS community through risk management & insurance services best practices, education, consultation and collaboration to manage a wide range of strategic, financial, operational and reputational risks. Protection and preservation of the District's physical and financial assets through risk financing, student accident insurance and property and casualty insurance.



Risk Management

Senior Director: Michael W. Brown 6400 Uptown Blvd NE Suite 400 West

Albuquerque, NM 87110

Phone: (505) 830-8467; Fax: (505) 884-

4502

| Fiscal Year 2023 | Operationa I FTE | Operational BUDGET | | Capital BUDGET | | | | ernal Services BUDGET | | | Total Budget |
|------------------------------------|---------------------|-----------------------|-----------|-------------------|--------|------|----|--------------------------|-------|----|-----------------|
| Personnel | | | | | | | | | | | |
| Secretarial / Clerical / Technical | 3.00 | \$ | 169,631 | \$ | - | 7.00 | \$ | 354,110 | 10.00 | \$ | 523,741 |
| Custodian | - | | - | | - | - | | - | - | \$ | - |
| Other | 1.00 | | 100,356 | | - | - | | - | 1.00 | \$ | 100,356 |
| Benefits | - | | 111,690 | | - | - | | 19,374,800 | - | \$ | 19,486,490 |
| Personnel Total | 4.00 | \$ | 381,677 | \$ | - | 7.00 | \$ | 19,728,910 | 11.00 | \$ | 20,110,587 |
| Non-Personnel | | | | | | | | | | | |
| Supplies & Materials | | \$ | 7,826 | \$ | - | | \$ | - | | \$ | 7,826 |
| Other | | | 8,188,060 | | - | | | 5,966,094 | | \$ | 14,154,154 |
| Professional Development | | | 5,000 | | - | | | 2,160,169 | | \$ | 2,165,169 |
| Purchased Services | | | 1,273,666 | | - | | | 8,333,570 | | \$ | 9,607,236 |
| Equipment/Furniture/Vehicles | | | 495 | | 53,326 | | | - | | \$ | 53,821 |
| Computers | | | - | | 1,610 | | | - | | \$ | 1,610 |
| Software | | | 46,411 | | 1,405 | | | - | | \$ | 47,816 |
| Maintenance & Construction | | | - | | 572 | | | | | \$ | 572 |
| Non Personnel Total | | \$ | 9,521,458 | \$ | 56,914 | | \$ | 16,459,833 | | \$ | 26,038,205 |
| Grand Total | 4.00 | \$ | 9,903,135 | \$ | 56,914 | 7.00 | \$ | 36,188,743 | 11.00 | \$ | 46,148,792 |



Student Transportation Services

2401 Menaul Blvd NE Albuquerque, NM 87107

Executive Director: Royce Binns

Phone: (505) 880-3989

Website: www.aps.edu/transportation

APS Student Transportation Services oversees transport of over 41,000 of the district's children 34,000 miles each day to and from over 140 locations.

Responsibilities

Albuquerque Public Schools, students and parents all bear the responsibility of ensuring that bus transportation to and from school remains safe. Working together, recognizing and understanding each other's responsibilities will help the district and families keep the system running smoothly. Student safety comes first.

| E: IV ann | | | | | | | | |
|------------------------------------|------------------|-------------------|-------------------|----------------------|---------|---------------|--------------|------------------|
| Fiscal Year 2023 | Grants BUDGET | Capital BUDGET | Enterprise FTE | Enterprise BUDGET | STS FTE | STS Budget | Total FTE | Total Budget |
| Personnel | | | | | | | | |
| Principal / Assistant Principal | - | - | 0.00 | - | 0.00 | - | - | \$ - |
| Secretarial / Clerical / Technical | - | - | 2.0 | \$ 103,154 | 14.00 | \$ 1,139,795 | 26.00 | \$ 1,242,949 |
| Custodian | - | - | 0.0 | - | 0.00 | - | - | \$ - |
| Other | - | - | 25.0 | 824,145 | 230.17 | 7,436,455 | 260.17 | \$ 8,260,600 |
| Benefits | - | - | | 545,393 | | 3,327,725 | | \$ 3,873,118 |
| Personnel Total | \$ - | \$ - | 27.0 | \$ 1,472,692 | 244.17 | \$ 11,903,975 | 286.17 | \$ 13,376,667 |
| Non-Personnel | | | | | | | | |
| Supplies & Materials | \$ - | \$ - | | \$ 1,133,468 | | \$ 2,165,748 | | \$ 3,299,216 |
| Other | - | 113,554 | | - | | 496,086 | | \$ 609,640 |
| Professional Development | - | - | | 22,000 | | 15,610 | | \$ 37,610 |
| Purchased Services | - | - | | 112,590 | | 4,550,365 | | \$ 4,662,955 |
| Textbooks | - | - | | - | | - | | \$ - |
| Equipment/Furniture/Vehicles | 2,387,919 | - | | 476,811 | | 1,657,222 | | \$ 4,521,952 |
| Computers | - | - | | 16,196 | | 92,815 | | \$ 109,011 |
| Software | - | - | | 37,000 | | 352,000 | | \$ 389,000 |
| Maintenance & Construction | - | - | | 22,500 | | 188,767 | | \$ 211,267 |
| Entergy & Utilities | - | - | | 5,000 | | 2,500 | | \$ 7,500 |
| Non Personnel Total | \$ 2,387,919 | \$ 113,554 | | \$ 1,825,565 | | \$ 9,521,113 | | \$ 13,848,151 |
| Grand Total | \$ 2,387,919 | \$ 113,554 | 27.0 | \$ 3,298,257 | 244.17 | \$ 21,425,088 | 286.17 | \$ 27,224,818 |

Categorical



Capital Master Plan

915 Oak St. SE

Albuquerque, NM 87106 Leadership: Kizito Wijenje **Phone:** (505) 848-8810

Website: www.aps.edu/capital-master-plan

Facilities Design and Construction is responsible for the ongoing, district-wide construction, renovation and major repairs of APS facilities.

| | Capital | Tot |
|------------------------------|--------------|-----|
| Fiscal Year 2023 | BUDGET | Bud |
| Personnel | | |
| Personnel Total | \$ - | \$ |
| Non-Personnel | | |
| Equipment/Furniture/Vehicles | 8,343 | |
| Maintenance & Construction | 4,947 | |
| Non Personnel Total | \$ 13,290 | \$ |
| Grand Total | \$ 13,290 | \$ |



Title I

912 Oak Street SE Building M Albuquerque, NM 87106

Leadership: Penelope Buschardt

Phone: (505) 253-0330 **Fax:** (505) 880-3997 **Website:** www.aps.edu/title-i

Mission — A team dedicated to providing the highest quality service and support to eligible school communities under Title I Guidelines.

Title I of the Every Student Succeeds Act (ESSA) is the largest federal assistance program in our nation's schools. ESSA ensures that all children have significant opportunities to obtain a high-quality education and reach, at a minimum, proficiency on rigorous academic achievement standards.

Title I Part A focuses on four components:

- 1. Holding states, districts, and schools accountable for the results of student learning.
- 2. Using proven research-based strategies designed to facilitate school-wide reform and improvement.
- 3. Collaborating with parents and communities to strengthen the school's ability to meet the needs of all students and improve the school, in addition to expanding parental options.
- 4. Allowing states and districts greater control and flexibility in determining the most effective educational environment for their population.

Students enrolled in Title I schools are identified to receive services based on criteria set by each school's plan. All students are eligible to participate in all aspects of the school-wide program, as appropriate.

However, the statute requires schools to address the needs of the lowest achieving students and those at risk of low achievement and provide additional services to those students.



Title I

912 Oak Street SE Building M Albuquerque, NM 87106 **Leadership:** Penelope Buschardt **Phone:** (505) 253-0330

Fax: (505) 880-3997 Website: www.aps.edu/title-i

| Fiscal Year 2023 | Grants | Grants | Total | Total |
|------------------------------------|--------|-----------------|-------|--------------|
| | FTE | BUDGET | FTE | Budget |
| Personnel | | | | |
| Teacher | 25.70 | \$ 2,074,516 | 25.70 | \$ 2,074,516 |
| Educational Assistant | - | 58,455 | - | \$ 58,455 |
| Principal / Assistant Principal | 1.00 | 116,936 | 1.00 | \$ 116,936 |
| Secretarial / Clerical / Technical | 8.60 | 372,564 | 8.60 | \$ 372,564 |
| Custodian | - | - | - | \$ - |
| Other | 5.00 | 435,497 | 5.00 | \$ 435,497 |
| Benefits | - | 1,152,006 | - | \$ 1,152,006 |
| Personnel Total | 40.30 | \$ 4,209,974 | 40.30 | \$ 4,209,974 |
| Non-Personnel | | | | |
| Supplies & Materials | | \$ 134,500 | | \$ 134,500 |
| Other | | 76,531 | | \$ 76,531 |
| Professional Development | | 148,587 | | \$ 148,587 |
| Purchased Services | | 456,444 | | \$ 456,444 |
| Textbooks | | 221,296 | | \$ 221,296 |
| Equipment/Furniture/Vehicles | | 27,200 | | \$ 27,200 |
| Computers | | 1,800 | | \$ 1,800 |
| Software | | 163,120 | | \$ 163,120 |
| Maintenance & Construction | | | | \$ - |
| Non Personnel Total | | \$ 1,229,478 | | \$ 1,229,478 |
| Grand Total | 40.30 | \$ 5,439,452 | 40.30 | \$ 5,439,452 |



Title I Homeless Project

912 Oak Street SE Building M

Albuquerque, NM 87106

Leadership: Penelope Buschardt

Phone: (505) 253-0330 **Fax:** (505) 880-3997 **Website:** www.aps.edu/title-i

Title I of the Every Student Succeeds Act (ESSA) is the largest federal assistance program in our nation's schools. ESSA ensures that all children have significant opportunities to obtain a high-quality education and reach, at a minimum, proficiency on rigorous academic achievement standards.

We offer services and support for children, youth, and their families who experience homelessness.

The trauma of homelessness, severe poverty, and high mobility combine to wreak havoc on the academic progress of children and youth in school. According to a report issued by the U.S. Department of Education (2012), more and more students continue to struggle with the burden of finding a stable place to live, and the number of homeless students in America has topped 1 million for the first time as a result of the prolonged economic recession. The largest and most important safety net for homeless children and youth is the public school system, which provides both basic services as well as the education that is necessary to avoid poverty as adults.

| Figure Vegy 2022 | Grants | Grants | Total | Total | | |
|------------------------------------|--------|-----------------|-------|-----------------|--|--|
| Fiscal Year 2023 | FTE | BUDGET | FTE | Budget | | |
| Personnel | | | | | | |
| Teacher | 36.70 | \$ 2,625,172 | 36.70 | \$ 2,625,172 | | |
| Educational Assistant | 3.00 | 76,292 | 3.00 | \$ 76,292 | | |
| Library | - | - | - | \$ - | | |
| Principal / Assistant Principal | - | - | - | \$ - | | |
| Secretarial / Clerical / Technical | 2.00 | 74,186 | 2.00 | \$ 74,186 | | |
| Custodian | - | - | - | \$ - | | |
| Other | 22.25 | 900,921 | 22.25 | \$ 900,921 | | |
| Benefits | | 1,412,137 | | \$ 1,412,137 | | |
| Personnel Total | 63.95 | \$ 5,088,708 | 63.95 | \$ 5,088,708 | | |
| Non-Personnel | | | | | | |
| Supplies & Materials | | \$ 12,115 | | \$ 12,115 | | |
| Other | | 1,420,011 | | \$ 1,420,011 | | |
| Professional Development | | - | | \$ - | | |
| Purchased Services | | - | | \$ - | | |
| Textbooks | | - | | \$ - | | |
| Equipment/Furniture/Vehicles | | 780 | | \$ 780 | | |
| Software | | - | | \$ - | | |
| Non Personnel Total | | \$ 1,432,906 | | \$ 1,432,906 | | |
| Grand Total | 63.95 | \$ 6,521,614 | 63.95 | \$ 6,521,614 | | |



Arabella Rivera, Freshman, Volcano Vista High School