<u>Processing an Order Form for Family Engagement Resources</u>

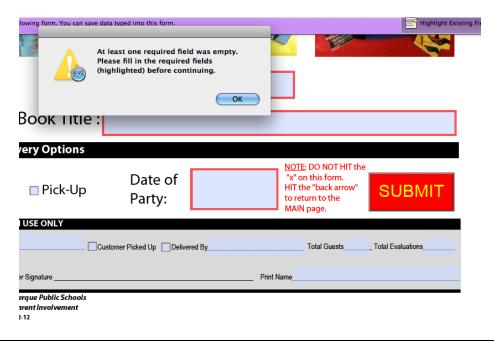
Using a Mac:

Step 1: Click on the PDF Order Form.

Step 2: Fill out all the **RED BOXED FIELDS**.

	Parent Involvement	TITLE I USE OINLY
ALBUQUERQUE PUBLIC SCHOOLS	Family Reading Parties	ORDER FORM
	& Double Reaction	FRP & DR
	2012-2013	
This form must be filled	out completely. Please print clea	arly.
Date Ne (Allow 2	eded School/Department 4 Business Days)	. Title/APS#
Contact Name	Phone	Email
Family Reading Parties &	Double Reaction	
Primary (K-2nd) FRP	Intermediate (3rd-5th) FRP	Middle School (6th-8th) Double Reaction
Olgania Company	ANALTHA (

* NOTE: if you don't fill out all the red boxes you will get this error message.

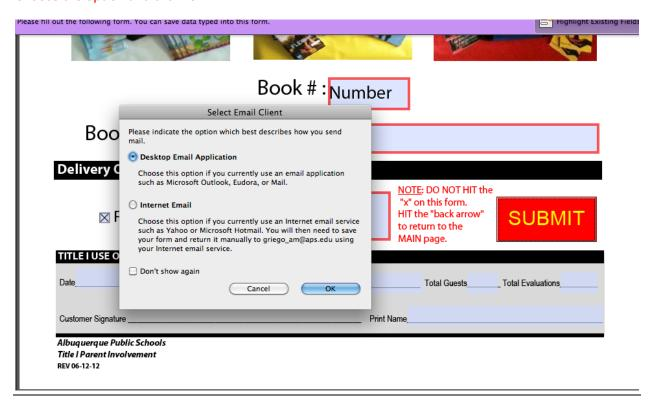


Step 3: Once the RED BOXES are filled in correctly click on the <u>"SUBMIT"</u> button.

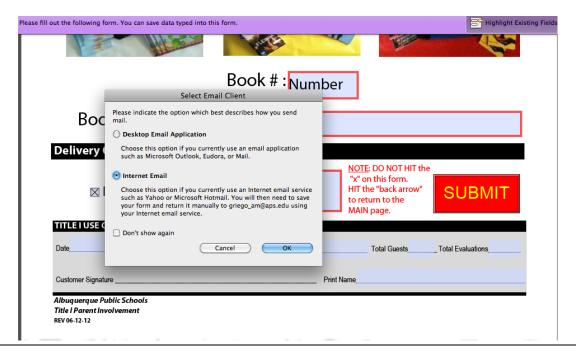
	Во	ok # : Nun	nber		
Book Title :	itle of book				
Delivery Options					
⊠ Pick-Up	Date of Party:	Oct 29, 2012	NOTE: DO NO "x" on this for HIT the "back to return to to MAIN page.	orm. k arrow"	SUBMIT
TITLE I USE ONLY					
DateCus	tomer Picked Up Delive	ered By	Total Gu	uestsTo	al Evaluations
Customer Signature			_ Print Name		
Albuquerque Public Schools Title I Parent Involvement REV 06-12-12					

Step 4: You will be prompted to the action below. *Note: Recommended to use the default listed below.

Choose the option and click "ok".



**If you choose to use the second option, below you will need to manually save it to your desktop and send it to Title I as an attachment using your Internet Email account.



Step Five: Once step four is completed, the order form will be compiled into an email automatically shown below. (if using the Desktop Email Application option ONLY)

**Refer back to step four to see how to send the attachment using the Internet email.

* Note: The order form is attached even though you don't see the attachment.



Step Six: Click on the "Send" button and the email will be sent to Title I (Amesha Griego).